

50 memberships to AUSTRALIAN DEGINNING to win!

The average hi-fi designer versus the human ear.

The human ear forms part of a sound receiving system that outperforms the best audio equipment known to science.

Capable of interpreting a dynamic range of 120db or 10 octaves, it has double the capability of any man made electronic equipment.

The ear can discern direction. coloration and musical within a complex detail rendition of a 50 piece orchestra in a manner no electronic equip ment is able to do.


It is, in short, a sophisticated piece of equipment that should represent the most

stimulating challenge to any designer of audio equipment.

Unfortunately it's a challenge that's largely ignored. Which is why in most stereo



systems handling power and volume are substituted for subtlety and frequency response. Vector Research however is one of the few exceptions. Developed by a team of highly experienced audio engineers who



were tired of comprom ise, Vector Research represents a new standard in high fidelity excellence.

Discussing the Vector VRX 9000. Stereo Review states "The receiver surpassed virtually every one of its performance specific ations...it sounds as good as it looks, which is saying a lot..."

High Fidelity states "a receiver with such sophisticated per formance and functions demands attention." Popular Electronics on the Vector VCX 600 cassette deck, "Lower Flutter readings than those of the VCX 600 are hard to find . . .

while not cheap, it affords excellent value."

Hi-Fi Buyer's Review sums up.


"Vector Research is a newcomer to the audio scene, but if the VCX 600 is any guide, this company should be very successful.'

If then you are an audiophile whose interest goes beyond famous names and shiny knobs then you owe it to yourself to learn more about Vector Research.

Dear V.R., In my book, beauty is in the ear of the beholder. Send me the test reports and the name of my nearest stockist.
Name
Address
Postcode
Keio International Pty. Ltd. 198 Normanby Road, South Melbourne 3205. Telephone: (03) 643546.

Vector Research. A fraction better than excellent.





Roge Dann

Roger Harrison Editor

QUICK INDEX

FEATURES

- 8 Semiconductor laser
- Australian Beginning Contest50 Memberships to Win!
- 22 Univolt DMMs Reviewed
- 33 Tasman Turtle Robot Kit Offer
- 40 Circuit File Clock Gens.
- 51 'Idea of the Month' Contest
- 146 Dreas

PROJECTS & TECHNICAL

- 24 645: Tasman Turtle Robot
- 99 670: Low Cost ASCII Keyboard
- 40 Circuit File Clock Gens.
- 86 Lab Notes: Improved Text Display for VDUs
- 48 Ideas For Experimenters
- 68 Short Ccts: Simple UHF Antenna
- 56 Shoparound

COMPUTING TODAY

- 66 Australian Beginning Contest

 50 Memberships to Win!
- 73 Compact Floppies!
- 79 Printout News & Views
- 86 Improved Text Display for Video Monitors
- 99 670: Low Cost ASCII Keyboard
- 105 Reverse Polish Notation
- 111 Sorcerer Graphics Guide
- 117 '660 Software Video Drawing

SIGHT & SOUND

- 119 Sony's Flat Pocket TV
- 121 Sight & Sound News
- 125 Modern Tape Recorder Technology
- 134 NAD 6150C Cassette Deck
- 140 B&W DM12 Speakers

GENERAL

- 8 News Digest
- 22 Univolt DMMs Reviewed
- 62 Letters
- 71 Communications News
- 144 Mini-Mart Readers' Adverts
- 145 ETI Credits & Services

advertisers

Australia Government	15
Applied Technology	
Altronics	
Adaptive	
Arena	
A & R Soanar	
*Bishop Graphics	
Communications Power Inc	
Consolidated Marketing	59
Commodore	
Computer Country	
Computer City	
Convoy 12 Dick Smith 39,46,47,52,53,5	
64.65,70,74,94,95,110,138,139,14	
Dataparts	
David Reid	
Daneva Control	
Elect, Development Sales	
Electronic & Semiconductors 10 Emerson Radio 13	
Energy Control	
Electrocraft 13	
Flexible Systems	
Ferguson	18
Gregorys	
G.F.S.	
Intern. Correspondence School	54
Imork 10	
Jaycar	
John F. Rose	
Kalex	85 31
Kalex	85 31 24
Kalex 11 Len Wallace 11 Mail Order Centre 1	85 31 24 39
Kalex 11 Len Wallace 11 Mail Order Centre Moss	85 31 24 39 39
Kalex 11 Len Wallace 11 Mail Order Centre Moss Microtrix	85 31 24 39 39 82
Kalex 11 Len Wallace 11 Mail Order Centre Moss	85 31 24 39 39 82 49
Kalex 11 Len Wallace 12 Mail Order Centre Moss Microtrix Magnetic Media Marantz 12 Melbourne Machinery 15	85 31 24 39 39 82 49 48 56
Kalex 13 Len Wallace 12 Mail Order Centre 13 Moss 14 Microtrix 15 Magnetic Media 16 Marantz 17 Melbourne Machinery 17 North Point HI-fi 13	85 31 24 39 39 82 49 48 56
Kalex 13 Len Wallace 13 Mail Order Centre 3 Moss 3 Microtrix 4 Magnetic Media 4 Marantz 1 Melbourne Machinery 1 North Point HI-fi 13 Philips 38,4	85 31 24 39 39 82 49 48 56 32 61
Kalex 11 Len Wallace 12 Mail Order Centre 13 Moss 14 Microtrix 15 Magnetic Media 15 Marantz 16 Melbourne Machinery 17 North Point HI-fi 11 Philips 38,4 Pre-Pak 38,4	85 31 24 39 39 82 49 48 56 32 61
Kalex 15 Len Wallace 15 Mail Order Centre 1 Moss 1 Microtrix 1 Magnetic Media 1 Marantz 1 Melbourne Machinery 1 North Point HI-fi 15 Philips 38, Pre-Pak 2 Q.T. Computers 1	85 31 24 39 39 82 49 48 56 32 61 57
Kalex 11 Len Wallace 12 Mail Order Centre 13 Moss 14 Microtrix 15 Magnetic Media 15 Marantz 16 Melbourne Machinery 17 North Point HI-fi 11 Philips 38,4 Pre-Pak 38,4	85 31 24 39 39 82 49 48 56 32 61 57
Kalex 15 Len Wallace 17 Mail Order Centre 18 Moss 18 Microtrix 19 Magnetic Media 19 Marantz 19 Melbourne Machinery 19 North Point HI-fi 15 Philips 38, Pre-Pak 19 Q.T. Computers 11 R.I.F.A 19 Radio Despatch 19 Radio Despatch 19 Raido 19 Radio Despatch 19 Raido 19 Raido 19 Radio Despatch 19 Raido 19 R	85 31 24 39 39 82 49 48 56 32 61 57 09 21 98
Kalex 11 Len Wallace 12 Mail Order Centre 15 Moss 16 Microtrix 17 Magnetic Media 17 Melbourne Machinery 17 North Point HI-fi 17 Philips 38, Pre-Pak 17 O.T. Computers 11 R.I.F.A. 18 Rod Irving 55,60,72,80, Radio Despatch 17 Radio Parts 17 Radio Pa	85 31 24 39 39 82 49 48 56 32 61 57 09 21 98 69
Kalex	85 31 24 39 39 82 49 48 56 32 61 57 98 69 61 78
Kalex 15 Len Wallace 17 Mail Order Centre 18 Moss 18 Moss 18 Magnetic Media 19 Marantz 19 Meibourne Machinery 19 North Point HI-fi 11 Philips 38, Pre-Pak 19 O.T. Computers 11 R.I.F.A. 19 Radio Despatch 19 Radio Parts 19 S.I. Microcomputers 19 Software Source 19 Radio Value 19 Radio Parts 19 S.I. Microcomputers 19 Software Source 19 Radio Order 19 Radio Parts 19 S.I. Microcomputers 19 Software Source 19 Radio Parts 19	85 31 24 39 39 82 49 48 56 32 61 57 09 61 78
Kalex	85 31 24 39 39 82 49 48 56 32 61 57 09 61 78
Kalex 15 Len Wallace 17 Mail Order Centre 18 Moss 18 Microtrix 19 Magnetic Media 19 Marantz 19 Meibourne Machinery 19 North Point HI-fi 11 Philips 38,4 Pre-Pak 19 O.T. Computers 11 R.I.F.A. 19 Radio Despatch 19 Radio Parts 19 Software Source 19 Spacelight 19	85 31 24 39 39 82 49 48 56 32 61 57 09 21 98 61 78 81 72 3
Kalex 15 Len Wallace 17 Mail Order Centre 18 Moss 18 Microtrix 19 Magnetic Media 19 Marantz 19 Melbourne Machinery 19 North Point HI-fi 11 Philips 38,9 Pre-Pak 19 Q.T. Computers 11 R.I.F.A. 19 Radio Despatch 19 Radio Parts 19 S.I. Microcomputers 19 S.I. Microcomputers 19 Software Source 19 Spacelight 19 Sheridan 19	85 31 24 39 39 82 49 48 56 32 61 57 98 69 61 78 81 72 39
Kalex 15 Len Wallace 17 Mail Order Centre 18 Moss 18 Moss 18 Magnetic Media 19 Marantz 19 Meibourne Machinery 19 North Point HI-fi 15 Philips 38, Pre-Pak 19 O.T. Computers 11 R.I.F. A. Rod Irving 55,60,72,80, Radio Despatch 19 Radio Parts 19 S.I. Microcomputers 19 Software Source 19 Spacelight 19 SME Electronics 19 Scientific Devices 11 Scientific Devices 11 Scientific Devices 11 Scientific Devices 11 Smiss 11 Smi	85 31 24 39 39 82 49 48 56 32 61 57 69 61 78 81 78 96 47 18
Kalex 15 Len Wallace 17 Mail Order Centre 18 Moss 18 Moss 18 Magnetic Media 19 Marantz 19 Meibourne Machinery 19 North Point HI-fi 11 Philips 38, Pre-Pak 19 O.T. Computers 11 R.I.F.A. 19 Radio Despatch 19 Radio Parts 19 S.I. Microcomputers 19 Software Source 19 Spacelight 19 Sheridan 19 Selentific Devices 19 Scientific Devices 19 T.J. Peripherals 19 Toss 1	85 31 24 39 82 49 48 56 32 61 57 09 61 78 81 72 39 61 78 81 72 73 73 74 75 75 75 75 75 75 75 75 75 75 75 75 75
Kalex 15 Len Wallace 17 Mail Order Centre 18 Moss 18 Microtrix 19 Magnetic Media 19 Marantz 19 Melbourne Machinery 19 North Point HI-fi 11 Philips 38, Pre-Pak 19 Q.T. Computers 11 R.I.F.A. 19 Radio Despatch 19 Radio Parts 19 S.I. Microcomputers 19 Software Source 19 Spacelight 19 Scientific Devices 11 Scientific Devices 11 T. N.T. 19	85 31 24 39 82 49 82 49 48 66 32 61 57 69 61 78 81 77 75
Kalex 15 Len Wallace 17 Mail Order Centre 18 Moss 18 Microtrix 19 Magnetic Media 19 Marantz 19 Melbourne Machinery 19 North Point HI-fi 11 Philips 38,9 Pre-Pak 19 Q.T. Computers 11 R.I.F.A. 19 Radio Despatch 19 Radio Parts 19 S.I. Microcomputers 19 Software Source 19 Spacelight 19 Scientific Devices 19 T. J. Peripherals 19 T. N.T. 19 Taxas Instruments 19 Microcomputer 19 Signature 19 Traxas Instruments 19 Mass 19 M	85 31 24 39 39 82 49 48 56 32 61 57 09 21 98 61 78 81 72 39 75 17
Kalex 15 Len Wallace 17 Mail Order Centre 18 Moss 18 Microtrix 19 Magnetic Media 19 Marantz 19 Melbourne Machinery 19 North Point HI-fi 11 Philips 38, Pre-Pak 19 Q.T. Computers 11 R.I.F.A. 19 Radio Despatch 19 Radio Parts 19 S.I. Microcomputers 19 Software Source 19 Spacelight 19 Scientific Devices 11 Scientific Devices 11 T. N.T. 19	85 31 24 39 39 82 49 48 56 32 61 57 09 61 78 81 77 18 39 75 14
Kalex	85 31 24 39 39 82 49 48 56 32 61 78 69 61 78 81 75 75 75 75 75 75

ELECTRONICS



Will Australian science be allowed the chance to enter the 21st century? The Starlab project may be our last chance — but the Federal Government has to come up with the money. Jon Fairall gives a rundown on the project and the aspirations of those behind it.

*Recommended retail price only

news

NEWS DIGEST

Semiconductor laser for video and audio work; New head for CSIRO institute; New type of solar cells; Data on videotape; etc.

COMMUNICATIONS NEWS

British CBers abide by FM law; SERG annual convention; Low-cost 2 GHz receiving system; and


PRINTOUT

Club Call; Ferguson Ilne conditioner; Graphics printer package for Apple; etc.

SIGHT & SOUND NEWS

Sony pocket TV with 50 mm screen; 'Perfect' cartridge from Audio Technica; Peterson Model 6 loudspeakers; Recording videodiscs?; etc.

eatures



STARLAB

This Australian-Canadian ultraviolet telescope could be the most exciting thing to happen to Australian science till well into the next century, and promises to revolutionise our knowledge of the

UNIVOLT DMMs REVIEWED

The model DT-830 and DT-840 digital multimeters from Univolt, released here quite recently, have many features and attributes which should ensure their wide appeal.

SPECIAL OFFER

— TASMAN TURTLE KIT

This kit for the Tasman Turtle robot normally retails for around \$600 - our special offer price is \$349!

CIRCUIT FILE -- CLOCK OR **SQUARE WAVE GENERATORS**

Ray Marston looks into how to use transistors, op-amps and 555 timers to make a variety of square wave or clock generator circuits.

CONTEST — AUSTRALIAN **BEGINNING MEMBERSHIPS**

The Australian Beginning offers to microcomputer users the vast data banks and facilities formerly available only to mainframe users. Membership normally costs \$100 - win it for yourself in this

ects



645: TURTLE ROBOT, PART 2

The second part of our Turtle Robot project tells you how to put together the electronics to get your robot going.

SK Q EYB ENO A 7 Y MAR U I O DEL A U MET

670: ASCII KEYBOARD

This keyboard, whilst designed to team with the ETI-685 2650 \$100 computer board, can be used with any computer with a suitable input. The keyboard has 59 keys and the encoder provides standard ASCII output.

computing

COMPUTING TODAY

73 Compact flopples standardised by group companies; Software conference; etc.

LAB NOTES

IMPROVED TEXT DISPLAY

Modify your video monitor to uncramp the lines of text. Graham Widemann gives the principles and practical circuitry.



REVERSE POLISH

NUMBER CRUNCHING, PART 2 105

Most micros can just about manage addition and subtraction - try anything else and you're usually in trouble! Mike James shows you the way out using Reverse Polish Notation.


SORCERER GRAPHICS GUIDE

Terry Poole explains how to get the best from your Sorcerer's user-defined graphics facility.

'660 SOFTWARE

This month's program, Video Drawing, is great for investigating graphic patterns on your screen plus lots of other things.

sight&sound



MODERN TAPE RECORDER TECHNOLOGY — PART 2

This article concludes Brian Dance's look at the technology and techniques employed in modern analogue tape and cassette recorders.



NAD 6150C CASSETTE DECK

The NAD 6150C cassette deck has been designed as a high-quality product at a competitive price, and Louis Challis found its performance to be certainly above average.

B&W DM12 MINI-MONITOR SPEAKERS

140 Have B&W managed to create a small speaker system with at least some of the attributes of their famous 801 series? See what Louis Challis has to say about the DM12 loudspeakers.

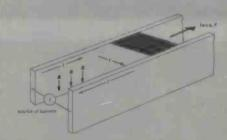
enera

IDEAS FOR EXPERIMENTERS

Idea of the Month winner; Simple LED bar/dot level meter; Electronic pendulum.

SHOPAROUND	56
LETTERS	62
SHORT CIRCUITS Simple UHF antenna	68
MINI-MART	144
ETI SERVICES	145
DREGS	146

next month



MACRON ACCELERATORS

Or 'How to Make Things Move Very Fast'. Elementary particle accelerators routinely produce atomic particles with velocities approaching the speed of light. Written by a US authority, Michael N. Krelsler, Professor of Physics at the University of Massachetts, making small bits of 'real' matter go very fast is the subject of this article. The Macron accelerator may eventually make energy available for use in a wide range of applications, including controlled thermonuclear fusion.

EMERGENCY LIGHT AND POWER

Don't sit glumly in the dark when the blackouts come! We have a project to power two 20 W fluorescent tubes and an article on how to provide emergency power. Even if the blackouts don't come portable 12 Vdc operated lighting comes in handy when working on vehicles, camping, prawning etc.

ETI-498 PA AMPLIFIER

Held over to ensure parts availability, this project is built around the ETI-499 150 W MOSFET module (March issue). A preamp is described along with complete construction, housing and use. The output will drive 70 V or 100 V lines for horn PA speaker systems, or conventional 4 ohm loads. The preamp includes a compressor and has provision for two mic inputs, a line input and an 'insert' input for a howlround stabiliser or graphic equaliser for feedback

USING APPLE GRAPHICS

The popular Apple II has three display modes. Here's a comprehensive article on how to make the most of them, plus a graphics character table.

MORE '660 SOFTWARE

Try your skill with a 'space dogfight'. This program has some interesting routines which CHIP-8 hackers will no doubt latch onto for future use.

TURTLE ROBOT — GET GOING!

Powering up the Turtle and getting it mobile! From here on in you have a real live robot at your command!

PIONEER AS AMPLIFIER REVIEW

. ignoring the frills, however, the A8 has one major virtue — the quality of the sound it can produce." And that, after all, is the bottom line in hi-fi. Louis Challis thinks this is one amplifier whose technical performance would be very hard to beat.

Although these articles are in an advanced state of preparation, circumstances may affect the final content. However, we will make every attempt to include all features mentioned here.



THE MAGIC OF HOLOGRAPHY!

Holography...the creation of amazing three-dimensional images which float in space.

A limited number of stunning holograms produced by some of the world's top holographers is now available in Australia.

Discovered in 1947 by Professor Dennis Gabor, holography gained for him the 1971 Nobel Prize for Physics. This special selection has been brought together by the organisers of the popular SpaceLight Holography and Laser Spectacular exhibition which is currently touring Australia and which will be seen by 250,000 people in 1982. The following holograms are now available:

Pendant Holograms

Special jewellery holograms with incredible depth and beautiful opalescent colours. Measuring 38mm in diameter they are available in gilt or silver coloured mountings, as key rings or necklaces (\$29.95).

Reflection Holograms

Sophisticated glass holograms fully visible in sunlight or ordinary household light. Mounted on special Designer plexiglass tilt frames. (\$125-195) (125mm x 100mm).



Smaller Reflection Holograms

White light holograms of Venus & Atlas, so true to life you can almost touch the marble. Unframed (\$49.95) (75mm x 70mm).

Embossed Holograms

New embossing process creates colourful aluminium holograms with mass appeal. Framed for immediate viewing (\$27.95) (160mm x 160mm).

SpaceVisors

Brilliantly designed space-age diffraction goggles. Break up the light into rainbow colours (\$7.95 & \$5.95).

SpaceLight Book

Specially published for the Australian tour of the SpaceLight Holography and Laser Spectacular exhibition, this lavishly illustrated book provides detailed information on the science and the art of holography and lasers. Written by Paul Walton, Director, SpaceLight exhibition (\$6.95)

Banda at Mala anana	Number	Price Total	Please post to:
Pendant Holograms	The Eye	\$29.95	SpaceLight Holographic Products
Keyring O	Dolphin	\$29.95	PO Box 870
Gold	King	¥23.33	Darlinghurst NSW 2010
or silver 🗆	Tutankhamun	\$29.95	Enclosed please find:
	Egyptian	423.33	Cheque/money order for \$
	Pyramid	\$29.95	I prefer to pay by Bankcard. Please charge my account for \$
Reflection Holograms	,	\$125.00	Bankcard Number
neriection holograms	125 x 100mm	¥123.00	Expiry date//
	Cocaine		Signature
	Implements	\$125.00	3,100
	125 x 85mm		
	Train	\$195.00	
	125 x 100mm		NAME
	Venus	\$49.95	ADDRESS.
	75 x 50mm		POSTCODE
	Atlas	\$49.95	TELEPHONE ()
	75 x 50mm		Please send me details of other available limited edition art
Embossed Holograms	(all 160 x		
	160mm)		and scientific holograms
	Wire Hands	\$27.95	
	Heart & Shell	\$27.95	
	Skull & Rocks	\$27.95	EDEE OFFED
SpaceVisors	Metallised	\$7.95	FREE OFFER
	Black	\$4.95	All orders over \$30 receive
	White	\$4.95	free of charge a copy of the limited
SpaceLight Book		\$6.95	Circulation poster for the popular
		Total:	SpaceLight exhibition.

NEWS digest

Semiconductor laser for video and audio work

A new type of gallium-aluminium-arsenide (GaAlAs) semiconductor laser diode developed by the Philips Research Laboratories in Holland is said to be easy to manufacture and to provide stable, low-noise operation. It is especially suitable for videodisc recording, audio disc readout and optical fibre telecommunications, say Philips.


This new diode can operate at the short wavelength required for readout from LaserVision videodiscs and from Compact Disc digital audio discs. Further, the geometry of the laser beam can remain stable for nanosecond pulses of power in the 50 mW range, which is required for optical recording.

As indicated in the figure, this diode consists of a single gallium arsenide substrate carrying a number of layers of the same material in which some of the gallium atoms have been replaced by aluminium. Laser action occurs in a thin active layer when light photons generated by the recombination of positive and negative charge carriers injected into this layer from opposite sides are reflected repeatedly through the layer by end mirrors. The layers above and below the active layer have a rather lower refractive

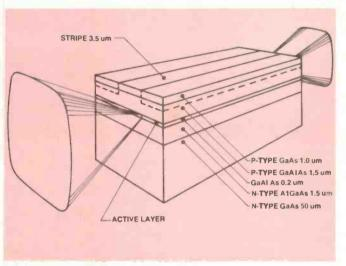
index for the light concerned than the active layer and therefore tend to confine it to the active layer, like a waveguide confines waves.

The light is confined laterally by the use of a narrow strip or stripe by increasing the resistivity of the material outside the stripe region using an ion-bombardment technique. Philips keep the stripe width in their new laser diodes down to 3 to 4 um, and the end mirrors are protected by a special coating. The laser element is mounted on a copper heatsink, which has a reference surface for the positioning of the laser beam without further adjustment.

A photodiode mounted beneath the laser can be used for monitoring the radiation from the rear mirror. The devices provide good noise characteristics even after prolonged operation at high temperatures. Let's hope this development will speed the Philips LaserVision system into wider use!



Internal view of the new diode, showing connections.



Philips' new laser diode for audio and video uses.

ILP Electronics expands range

ILP Electronics of Canterbury, England, who manufacture and distribute a wide range of audio modules for home electronics enthusiasts, recently announced several new additions to their product line.

The new modules are:

- two hi-fi preamplifiers
- a guitar preamplifier
- a stereo mixer
- a stereo headphone driver
- a mono VU meter.

All these modules are crosscompatible with ILP's other audio units, making it possible for home hi-fi enthusiasts to create almost any audio system they choose.

The new HY 73 guitar preamp, together with the recently released HD heavy duty power amps, takes ILP into the disco and live music market. It provides inputs for two guitars (bass and lead), plus microphone, and has facilities for separate volume, bass and treble controls and for the use of a mixer.

Also newly launched are the HY 72 voice-operated stereo fader for disco work, and the HY 13 VU meter. The HY 12 mono preamp is also a mixer, mixing two signals into one with facilities for separate bass, midrange and treble controls.

ILP Electronics will continue to expand its range of audio modules, but also expects to move into other areas, notably the CB market.

ILP transformers, particularly the toroidal transformer range, are used extensively in the electronics trade, largely because recently installed machinery at ILP's Canterbury factory has made this product more cost effective than most others. ILP is also a significant export earner for Britain, with 60% of sales going overseas.

The Australian distributors for ILP Electronics are G&H Electronics, 256 Stirling St, Perth, and Electromark Pty Ltd, 40 Barry Ave, Nortdale NSW 2223.

Batteries you can use over 500 times!

Sanyo Australia has just released a range of rechargeable also claimed to be resistant to \$12.50 for two; N-2U (C size) batteries which offer a service life far in excess of the best conventional alkaline dry cell types available on the market today. They are available in three popular sizes — N-1U (D size), N-2U (C size) and N-3U (AA size).

In addition to their long life. Cadnica batteries are capable of being recharged more than 500 times with a small, convenient and simple to use recharger. Simply slip batteries into the recharger and plug in to any power point; recharging time is between 14 to 16 hours.

Cadnica rechargeable batteries can be used in place of conventional dry cells of the

same size, yet are said to offer a number of advantages apart from their ability to be used hundreds of times. They are extremely suitable for appliances and equipment which perform better with a constant discharge voltage. The discharge voltage of Cadnica cells remains constant for about 90% of the discharge period.

Sanyo's Cadnica batteries are

impact and vibration, and their hermetically sealed case eliminates damage due to electrolytic leakage. They are also less affected by changes in ambient temperature, and are capable of maintaining high performance over a wide temperature range with high levels of humidity.

Sanyo 'Cadnica' rechargeable nickel cadmium batteries are available now from electrical retailers throughout Australia, and from Sanyo service centres. Recommended retail prices for batteries are: N-1U (D size) - - \$12 for two; N-3U (AA size) - \$12.50.

Model NC 452 recharger is designed to charge four N-3U (AA size) batteries, and has a recommended retail price of \$12. The NC 1230 recharger has been designed so that all three standard battery sizes can be accepted. It has a recommended retail price of \$19.95.

For further information contact Mr.W. Fabiszewski, Sanyo Australia Pty Ltd. 225 Miller Street, North Sydney NSW 2060. (02)436-1122.

Data on videotape

Two channels of analogue data plus sound and vision can be recorded on normal videotape using a new unit available from Selbys Scientific Ltd of Melbourne.

Called the BioVideograph welding rods correlated to combined visual and analogue fulfilled. data on one tape and in synchronisation.

be fed to most types of ac or do measuring instruments such as corders.

cording the rate of burning of Box 11, Oakleigh Vic.)


BV2 and manufactured in the temperature. Other applications United Kingdom by BioScience, involving parameters such as it will be of use where it is neces- flow, strain, pressure, vibration sary to monitor and record and so forth can be readily

The unit is compatible with most U-Matic videotape record-On playback, the sound and ers of the PAL, NTSC and vision are reproduced in the SECAM types. It is supplied with normal way on a monitor and all the necessary accessories the analogue data signals can and a calibration instruction videocassette.

More information is obtainoscillographs and chart re- able from Selbys Scientific Ltd. 352-368 Ferntree Gully Rd, Not-A typical use would be for re- ting Hill, Melbourne Vic. (P.O.

New panel meter eliminates big problem

The BIG problem with panel meters is the necessity to drill or cut a BIG hole in the panel to which it mounts. A new meter solves that BIG problem!



Above: meter face; below: top view and mounting components.

Distributed by South Australian-based Electronic Components and Equipment, the meter only requires drilling three 3 mm holes — two for mounting screws and one for the meter leads to pass through.

The meter is available in a 1 mA, 2% class movement at present, but should shortly be so available in a 5 A (internal shunt) range, 15 V and VU movement (yellow - A scale). All are 2% ассигасу.

The 1 mA movement is retailing at \$8.33, the 5 A and 15 V and the VU meter around \$10 or 5000. (08)212-5999.



all prices plus tax. The 1 mA movements are currently obtainable from Radio Despatch Service in Sydney and Stewart Electronics in Melbourne.

Further details from Electronic Components and Equipmovements will be about \$8.90 ment, 64 Sturt St, Adelaide SA

Replacement for the VN10KM **VMOS FET**

Supertex now has available a direct pin-for-pin replacement of Siliconix part no. VN10KM. Typical applications for this device include Telecom switches, relay/solenoid drivers, hammer drivers and dc stepper motor drivers. It is compatible with TTL/CMOS to high voltage interfaces.

Supertex can supply up to 100 000 pieces per month of this industry-standard VMOS part in TO92 packaging. The VN10KM features 60 V breakdown, 5 ohms on resistances (max.) and typical switching speeds of 10 ns.

For quantities of 100 or more. the VN10KM replacement costs \$0.51. Samples are obtainable direct from Supertex. Contact Rich Siegel, Supertex Inc, 1225 Bordeaux Drive, Sunnyvale CA 94086. (408)744-0100.

MEWS digest

New head for CSIRO Institute

A leader in industrial research and development in Australia, Dr. W.J. (Bill) Whitton, is to head CSIRO's Institute of Industrial Technology. His appointment as Director of the Institute for a five-year term was announced recently by the Chairman of CSIRO, Dr. J. Paul Wild.

"Dr. Whitton, the Research and the role of research aimed and Technology Director of ICI Australia Ltd, has had wide experience in the application of research to industry in Australia," Dr. Wild said. "At ICI, for example, he played an important role quiding the company through a significant phase of innovation in the Australian chemical industry.

"He has also made significant contributions to industrial research and development in Australia through his involvement in the Academy of Technological Sciences, the Consultative Committee on Research for Development, as a past President of the Australian Industrial Research Group, various university faculties, and many other national bodies.

"He will bring to the Institute Director's role a strong background in both management at increasing the efficiency and competitiveness of Australian

Dr. Whitton will retire from ICI Australia Ltd early in 1982. He will succeed the Institute's present Director, Dr. Hill W. Worner, who will retire in May

The CSIRO Institute of Industrial Technology is one of five research institutions within CSIRO, which between them comprise 40 research divisions and units. The divisions within the Institute of Industrial Technology are those of Applied Organic Chemistry, Building Research, Chemical Technology, Manufacturing Technology, Protein Chemistry, Textile Industry, and Textile Physics. An agricultural engineering group is also part of the Institute.

Soanar handles Stanley opto-electronics

Soanar Electronics Pty Ltd were recently appointed Australian distributor for the Stanley Electric Co Ltd of Tokyo, Japan.

Stanley Electric Co Ltd recently completed 60 years of business, during which time they have grown from a small trading firm manufacturing automobile light bulbs to one of the leaders in Japan's automotive lighting and related electronics industry.

A policy of research, development and diversification resulted in the full-scale production of semiconductors and associated electronic components in 1960. and by 1967 Stanley had developed the first high intensity light-emitting diodes (LEDs). They now manufacture the world's brightest LEDs in red, yellow, green, amber and infra-

They have also been instrumental in developing new applications for LEDs, which are now being used in cameras, audio equipment, computers, automobiles, measuring instruments and communication equipment. In addition, they have just completed preparations for the production of coloured LCDs (Liquid Crystal Displays) in alphanumeric and graphic form.

Soanar will be marketing the full range of Stanley high intensity LEDs together with a comprehensive range of sevensegment displays in both LED and LCD types.

Enquiries should be directed to Soanar Electronics Pty Ltd, 30 Lexton Road, Box Hill Vic. (03)840-1222; 32286.

Soanar extend electrolytic ranges

Soanar Electronics Pty Ltd has extended its ranges of RBLL low leakage electrolytic and RG high capacitance electrolytic capacitors to cater for current demand.

available in capacitances up to 100u, has had the values 200u, 330u and 470u added to the range.

The other highly popular electrolytic, the RG high capacitance can-type, has had its range extended to include 15 000u, 22 000u, 33 000u and 47 000u. This means that users of high capacity electrolytics now have a low-cost alternative to the high specification computer grade electrolytic, with only a marginal loss of

The RBLL, previously only performance. Cost differences can be as much as 50% in the majority of cases, resulting in significant savings.

Soanar have large stocks of RBLL low leakage, PW computer grade and RG can-type electrolytics at Soanar branches in all states, and can accept orders for ex-stock delivery. Information on the complete Soanar range of stock capacitors is available from Soanar Electronics Ptv Ltd, 30 Lexton Road, Box Hill Vic. 3128. (03)840-1222.

New type of solar cells

The US Patent Office has granted coverage for a new type of solar cell that should reach efficiencies of close to 40 per cent. The patent was issued to Terry Chappell and Jerry Woodall, scientists at the IBM Watson Research Centre. This compares with maximum efficiencies of about 20 per cent in present silicon solar cells.

The high output is achieved materials, each of which strongly the solar spectrum. The mater- overall output is obtained. ial choice and a novel electrical

Patent 4 295 002 is titled design produce high voltages 'Heterojunction V-groove Multi- - typically 70 volts per centijunction Solar Cell', and the cell metre as compared to one or is intended for solar energy two in ordinary cells. This is imsystems in which the sun's light portant in concentrator systems is concentrated by lenses or because a high-voltage, lowmirrors. This permits a large current cell has lower electrical output of electricity from a small losses than the conventional low-voltage, high-current cell.

The different cell layers are by using several layers of care- isolated from each other electrifully selected semiconductor cally, so that the more efficient layers are not limited by the less absorbs a different portion of efficient ones, and the maximum

IBM Research Highlights

HP note on persistence oscilloscope technology

A concise overview of variable persistence oscilloscope technology is covered in a new application note from Hewlett-Packard.

Application Note 314, with 10 drawings, diagrams and graphs, provides discussions on:

- Monitoring processor data buss line
- Comparing variable persistence scopes with digital storage and conventional oscilloscopes
- Step-by-step analysing of the storage process, erasure techniques and methods of

achieving fast stored writing

For further information contact Hewlett-Packard Australia Ltd, 31-41 Joseph St, Blackburn Vic. 3130. (03)89-6351. Branches in Adelaide 272-Brisbane 229-1544. 5911. 383-2188, Canberra 80-4244 and Sydney 887-1611, also in Auckland and Wellington, New Zealand.



M400EO \$459

There's nothing like being in on the action as it happens.

Fire, weather, rescue – all kinds of civil authorities are on the air constantly, reporting crises and emergencies the instant they happen. And they happen on frequencies most people can never hear.

The best way to tune in on the action is with a Regency Scanner, from the deluxe programmable 30 channel M400EO and the 10 channel M100EO models to the hand-held 6 channel H604E Pocket Scanner.

The M400EO Scanner allows you to select and programme 30 channels from around 15,000 frequencies, and then to scan them automatically. or manually select a channel. The priority function allows you recall to your favourite frequency. And you can use scan delay which allows you to hold

a frequency before scanning resumes.

The entire range of around 15,000 frequencies is always available, however.

The search and search-hold features allow you to search between selected band edges. And you can adjust the band spacing. These features themselves are programmable.

And as well, it comes with a Nickel Cadmium memory battery, and an Australian Approved supply unit for your safety. Plus a DC cord for mobile use.

The M100EO gives you almost all the features of the M400EO but is for those who only wish to programme 10 channels.

The pocket scanner gives you three bands Lo VHF, Hi VHF or UHF, advanced circuitry, step control and two antennas all in this tough compact package.



Regency Scanners - whichever model suits your needs - are the best value for money in Scanners. Compare us with the opposition, and hear for yourself.

And they're available from Vicom, the authorised distributors,

and our authorised dealers. That ensures you get the usual Vicom 12 month warranty and expertise.



M100EO \$412

Vicom's own retail outlets are open 9 am to 5 pm Monday to Friday, and 9 am to 12 noon on Saturdays, VICOM INTERNATIONAL PTY. LTD.

Authorised Dealers: N.S.W.: Newcastle: Elektron 2000, 26 2644. Wagga: Rivercom 21 2125. Wollongong: Macelec 29 1455. Gunnedah: Landlink Communications 42 2838. Springwood: Springwood Hi-Fi 51 3091

Victoria: Melbourne: Eastern Communications 288 3107. Bendigo: Sumner Wholesale 43 1977. Port Fairy: Ansonic Electronics 6 8113. Ballarat: John Lewis Electrical 31 3322, Wecam 39 2808. Cheltenham: Power Band Communications 584 7631. Frankston: Worldwide Radio 789 3412. Moe: Codlin Communications 27 4516. Hamilton: Hamilton Electronics 72 3333

Western Australia: Perth: Willis Electronics 21 7609. Netronics 46 3232. Kalgoorlie: Hocks TV 21 1906. Derby: Hydra Electronics Services 91 1307. Tasmania: Launceston: Gelston 44 3882. Advanced Electronics 31 7075. Hobart: Harvey Skegg 47 6674. Burnie: VK Electronics 31 1708. South Launceston: Graeme Thomson Electronics 44 4733

Northern Territory: Darwin: Darwin Communications 85 3184.

Queensland: Brisbane: CW Electronics 397 0808. Gold Coast: Amateur's Paradise 32 2644. Townsville: Robco Equipment 72 2633. Gladstone: Jones Communication 72 1116. Cairns: R. E. Hunter & Associates Pty. Ltd. 51 5092. Enoggera: Elite Electronics 352 5222. South Australia: Adelaide: Compucom 43 7981. Mt. Gambier: Set Services 25 2228. Whyalla: Gulf Communications 45 0208.

H604E

(excludes crystals)

\$175

GOING ON AT OUR NEW STILL

Original design from the UK magazine "Electronics and Music Maker" April 19B1. Self-contained unit produces a variety of fixed and falling pitch effects. Trigger by tapping the unit itself or by striking a drum to which the unit is attached. The Jaycar "SYNTOM" comes complete with high quality pre-drilled moulded all ABS box 152 x 80 x 47mm comes with professional silk-screened front panel.

FEATURES: Decay from less than 0,1 second to several seconds, pitch control, sweep control and volume on/off.

> As used by WARREN CANN of "ULTRAVOX"



1982 SHOWBAG

- Once again, the response this year has been absolutely * fantastic!
- Also once again we completely ran-out long before demand was exhausted. If you missed out we
- apologise please remember to ALWAYS order.



High Power PA speakers slashed!!!!! Well respected Plessy/Foster brand. 12" 50W rms C300K05

Normally \$69.50 This month \$39.50 SAVE \$30.00

15" 240W rms C380K50

Normally \$245.00 Last Month \$175.00

SAVE \$100.00 This Month \$145,00



Limited quantities

spring reverb

We have purchased a small quantity of high quality US-made spring reverb units. This 3-spring model is the one used in such amps as 'PEAVEY" etc. Grab a spare now or build a complete reverb system with free circuit supplied.



AN ECONOMICAL * MAINS FILTER!!

250VAC @ 3A

250V AC @ 3A. Insertion loss: line-to-line 20dB 0.8 - 30MHz. Line-to-ground 30dB 0.7-30MHz Ideal for computers, amps etc.



Ioniser K

Save a fortune on our very popular loniser kits. SHORT FORM Normally \$24,50 SAVE \$5.00 NOW ONLY \$19.50 **FULL KIT Normally \$45.00** SAVE \$5,50 NOW ONLY \$39,50



FLASHING **LEDs**

ALSO

60

60 10

51

131

246

267

801

WE

10 up

You don't have to buy 2 from us! 1-9 49c each

FREQUENCY HORNS.

10"

12"

12"

15"

SPECIAL 16 PIN IC SOCKET **OVER 50% OFF**

FROM 18 CENTS EACH 25+

normally 40c 25 cents

16 pin I.C. sockets "CAMBION" BRAND 10 up 20c each 25+ 18c each

Hi-Power Plezo Horn Tweeters, almost universal choice in high power P.A. or HI-FI applications today

FABULOUS "MOTOROLA"

KSN 1005A

5UWRMS 4KHz-40KHz ONLY \$15.00 100WRMS 2,4KH-25W KSN 1025A ONLY \$24.00



EXPERIMENTER BREADBOARDS

We stock a great range of experimenter breadboards.

WB-TH - total 200 holes WB-2N - total 840 holes

WB-4N - total 1680 holes

WB-6N - total 2420 holes



\$8.95 \$12.95 \$24.50

\$39,50

Remember! We have the best range of ETONE speakers in town - at the best prices. 60

pe No.	Size	Description	Power	Price
00	6"	Passive radiator	_	\$18.50
)5	6"	Midrange	120W (rms)	\$32.00
8	6"	Woofer	80W (rms)	\$34.55
18	10"	Woofer	50W (rms)	\$35,00
8	12"	Woofer	100W (rms)	\$49.00

P.A. UNITS

60W (rms) \$52.50 Woofer 100W (rms) \$79.00 Woofer, twin cone 150W (rms) \$133.00 Woofer Woofer 200W (rms) \$218.00 CARRY HIGH POWER MIDRANGE AND HIGH

SOLDER WICK

Swiss made QUALITY

РОСК ВОТТОМ PRICES You could pay \$1.95 for a Talwanese version of this 3mm wide x 1.7 metre long.

SAVE 30c ONLY

W FOR GREAT SAVINGS!

We have permanently reduced the price of our crystals FREQUENCY HOLDER OLD NEW HC-33 \$16.50 1.000MHz \$12 50 1.8432MHz \$9.50 HC-33 \$12.50 2.000MHz HC-33 \$7.50 \$8.50 3 000MHz HC-18 \$8,50 \$7.50 4.000MHz HC-18 \$7,50 \$6.50 4.433619MHz HC-18 \$7.50 \$6.50 4.9152MHz HC-18 \$7.50 \$6.50 HC-18 5 000MHz \$6.50 \$5.50 8.867238MHz HC-18 \$7.50 \$5.50 10.000MHz HC-18 \$9.50 \$9.50 12 000MHz HC-18 \$6.50 \$5.50 HC-18 \$6.50 16 000MHz \$5.50 20.000MHz HC-18 \$8.50 \$7.50

YBOARD

SIZE

TYPE

PT10V

PT10H

PT15LH

49 note

61 note

COMMENTS 6800, 6500 uP Baudrate generator 6800, 6500 uP 8021 thru 8048 6802, 6808 etc. PAL TV subcarrier Standard clock 1802,3,TMS9985,40 PAL TV 2xsubcarrier Parallel res for Freq cntr

8086 etc. several MPU's

PREVIOUS PRICE

\$117.00

\$146.00

NEW

\$85.00

\$95.00

aled trimmer potentiometers. They are

PRICE

\$0.35

\$0.35

\$0.40

PRICE

\$0.40

\$0.40

\$0.45

\$125.00 \$44.50


\$175.00 \$15.00

SAVE

\$52.00

\$51.00

808A, 822Y etc. ALL crystals have low aging rate, tolerance 0.005% @ 25 degree C



PC BOARD (WIRE WRAP)

4 x 4.5 x 1/4, inch board made of glass coated EPOXY Laminate. Solder coated 1 oz. copper pads. Provision for a 22/44 two slded edge connector, with contacts on standard .156 spacing. Edge contacts are non-dedicated.

Contains a matrix of .040 in. diameter holes on .100 inch centers. The component side contains 76 two-hole pads that can accommodate any DIP size from 6-40 pins, as well as discrete components.

Two independent bus systems are provided for voltage and ground on both sides of the board. In addition, the component side contains 14 individual busses running the full length of the board for complete wiring flexibility.

H-PCB-1



(WIRE WRAP) **TERMINAL BOARD**

Pre punched poard with 2,130 holes, .042 dia., on .0.1" x 0.1" hole matrix, plus corner mounting holes. Made of .062 thick glass coated epoxy laminate. Outside dimensions 6.3 x 3.94 inches (100 x 160mm). Convenient, economical for assembling circuit components in both experimental and production units.

PC-01

C-C Wedge Front Keys 73 note F-F Square (Piano) Front Keys \$169.50 88 note A-F Square (Piano) Front Keys \$190.00

C-C Wedge Front Keys

there is now no middleman, we can pass on great savings!

DESCRIPTION

We also carry a wide range of keyboard contacts etc. for any electronic music applications.

SAVE UP TO 35%!!!!!!

BARGAINS

We are now direct importing keyboards from a major Italian manufacturer. Because



P.C.B. SCREW TERMINAL STRIPS





P.C.B. mount "Chocolate Block" type connectors 4 and 8 way

4 way \$3.95 8 way \$4,95

Pins are solder plated copper, 1mm diameter, on 5mm centres.

INDIVIDUAL WIRE-WRAP PINS



WWT-1 Single sided pin with head

12 cents each 10 cents each 100+

Both units feature:

.025 (0.63) square post 3 level wire wrap

Gold plating

10 cents each

8 cents each

WWT-4 Double sided terminal (wrap both sides)

100+

WIRESTRIPPER BARGAIN

Clamp action wirestrippers (the best type) REDUCED. NORMALLY \$11.00 THIS MONTH ONLY

III NEW ADDRESS III YORK ST SYDNEY 2000

PRESISTANCE

100 ohms, 1K, 2K, 5K, 10K, 20K,

100 ohms, 1K, 2K, 5K, 1UK, 2UK, 50K, 100K, 500K, 100K, 200K, 50K, 100K, 200K, 500K, 100K, 200K, 500K, 100, 200, 500 ohms, 1K, 2K, 5K, 10K, 20K, 50K, 100K, 200K, 500K, 1M, 2M

SHOP HOURS Mon-Fri 9 to 5,30 Sat 9 to 3

Famous PIHER Brand Trimpots, PAY DUST SEALED not flimsy punched-bak

SIZE

10mm Horizontal mount


Vertical adjust
10mm Vertical adjust
10mm Vertical mount
Horizontal adjust
15mm Vertical mount
Horizontal adjust

Thurs night to 8pm

Ph. 2646688 Telex 72293 Mail Orders To: Box K-39 Haymarket 2000 Post and Packing charges \$5-\$9.99 (\$1) \$10-\$24,99 (\$2) \$25-\$49.99 (\$3) \$50-\$99,99 (\$4) \$100 up (\$5.50)



24 PIN Zero-Insertion Force I.C. Sockets. Great for E-PROM Burners etc.



Artist's impression of Starlab (upper right) mounted on a 'space platform'.

Australian-Canadian ultraviolet telescope

The Starlab project is likely to be the most exciting thing to happen to Australian science until well into the next century. It promises to revolutionise our knowledge of the universe, while at the same time assuring Australian astronomers a place in the front rank of world astronomy — providing the funds are made available.

ASTRONOMERS have been dreaming about telescopes above the atmosphere since the dawn of the space age. Free of weather and turbulence, space telescopes promise to allow observations of phenomenal accuracy and clarity. They open up the possibility of observing objects far too faint to be seen from the ground, and of observing those objects that broadcast most of their energy in the ultraviolet and X-ray portions of the

electromagnetic spectrum. This part of the spectrum is invisible to us at the surface of the Earth because the atmosphere is opaque to the entire electromagnetic spectrum, except for 'windows' in the optical, infrared and radio portions of it.

The invisibility of ultraviolet sources has only recently become a problem in astronomy. The vast majority of stars broadcast at wavelengths near that of

Jon Fairall

the Sun, and astronomers have had enough to do understanding these 'normal' stars. Increasingly, however, it is the atypical stars — stars of incredible densities, temperatures and turbulence, that interest astronomers. This is the realm of quasars, pulsars, neutron stars, and all the other exotica of modern astronomy. Substantially, this is an ultraviolet universe, since fundamental physical laws dictate that as



temperature increases, so wavelength

Tantalising glimpses

To date, astronomers have had tantalisingly brief glimpses of this high-energy universe. The British and Americans have fitted small ultraviolet telescopes to a number of satellites, and for several years sounding rockets have been carrying experiments above the atmosphere for brief exposure to the space environment. But the equipment available has been miserable compared to that available at a proper ground observatory.

With the advent of the Space Shuttle, the constraints that have hampered space astronomy have disappeared, or at least been alleviated. NASA's space telescope is due to fly in the shuttle next year, and it will revolutionise astronomy. It is designed to take full advantage of the space environment: no clouds. no atmospheric distortion and no

scattered light.

The problem with the space telescope is that it will have no power at ultraviolet wavelengths. Since ultraviolet photography requires its own special techniques, NASA had proposed to supplement the space telescope with a purpose-built UV telescope. That was in the good old days when the agency was awash with funds; when the money dried up, the UV telescope died, along with many other imaginative projects.

A golden opportunity

In 1979. Australian astronomers realised that a golden opportunity was lying around NASA's back door. The proposition was simple: if NASA could provide space in the shuttle, Australia would build the telescope.

By 1980 the specifications for the basic design were completed. The project had grown to include the Canadians, a highly sophisticated one-metre telescope, and a very state-of-the-art device called a Photon Counting Array (PCA).

During 1981, NASA and the Canadians managed to obtain funds for their parts in the project. Astronomers at the University, Australian National however, were still trying to convince the Federal Government that funds should be set aside for the construction of the Australian part of the project, the



Model mock-up of the Starlab telescope.

PCA. Plans at the moment call for all the research and development work to be completed by 1984. Building should commence soon afterwards and, if all goes well, the world's first large ultraviolet satellite will lift off from Cape Canaveral some time in 1989.

Although the physics of Starlab is well understood, building it will still be a complex operation. Much of the design will stretch the state of the art to the limits

Design

Ultraviolet light imposes special constraints on the design of a telescope. Because of the very short wavelength it is difficult to reflect ultraviolet waves, and impossible to refract them using

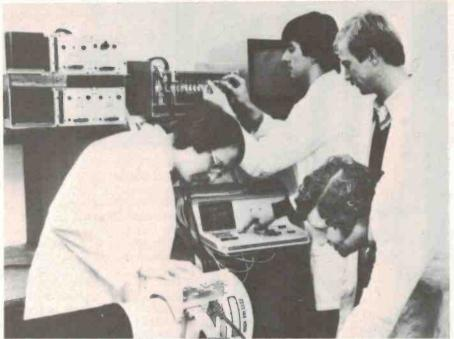
conventional quartz lenses. As a result. the optics of Starlab will consist entirely of mirrors made of lithium or magnesium fluoride. These materials can be made extremely smooth, far more so than the surfaces of conventional mirrors. This smoothness is neccessary. since reflecting surfaces must be machined and positioned with tolerances that are small compared to the wavelength of the incident radiation. Since Starlab is designed to operate with wavelengths just 900 nm long, its mirrors will have to be smooth indeed!

This requirement of miniscule dimensional errors in the optics affects every facet of the telescope's construction. It must be light enough for space use, yet rigid enough to withstand the rigours of launch. It must not expand or contract with changes in temperature as it moves from unshielded sunlight to frozen darkness, as it will do on every orbit. Finally, it must be insensitive to the layer of micrometeoroid dust that covers all exposed surfaces in space.

To be of any practical benefit, when a ray of light has passed through the telescope's optics, the information it contains must be presented to the waiting astronomer. Conventionally, this is done by an eyepiece or a photographic plate. On Starlab, the job is performed by the photon counting array (PCA). It turns an incoming ray of light into an electronic event that can be communicated to Earth.

The first step in this process is to amplify the light. This is done in an image intensifier, which essentially consists of a plate covered with myraid holes 10 um across. Single photons of ultraviolet wavelength are admitted by these holes. A potential difference applied across the plate accelerates the photon onto a phosphor screen, causing a cascade of photons to fly off the other side. The process is effective enough to ensure that every incoming photon causes a million to be ejected from the screen.

This photon cascade is now ducted down fibre optics to an array of charged couple devices (CCD). A CCD is a device that will emit electrons when struck by photons. The current from the CCDs activates an on-board memory, which stores the information until directed to



Electronics engineers at the Mount Stromlo Observatory (Canberra, ACT) testing the prototype of the large-format photon-counting array.

transmit it by a groundstation.

As with an audio amplifier, the main criterion by which a light amplifier is judged is its level of distortion. In the case of a light amp, however, what is at stake is not the shape of an input curve, but the position of input photons. The correct term for this is 'resolution'. It is defined in angular measure as the ability of an imaging system (telescope, PCA) to differentiate between two point sources (stars) very close together.

In Starlab's PCA, the stage of maximum distortion is the phosphor screen.

We may expect that a single highly energetic photon will hit the screen in precisely the same relative position as it entered the system. However, the cascade that this impact causes will be widespread, and may be expected to illuminate a number of CCDs.

The solution is to statistically examine the distribution of the photon cascade across the CCDs. This has proved extremely effective experimentally, since the cascade is distributed symmetrically about the point of impact of the original photon. Using a statisti-

N66, a nebulosity in the Small Magellanic Cloud, taken with the photon-counting array on the 1 m telescope at Siding Spring Observatory (near Coonabarabran, NSW).

cal system like this, it is possible to make extremely fine distinctions in the visual field with only 43 CCDs.

The engineers and astronomers who are now designing the PCA for Starlab believe they will be able to achieve greater resolution with their device than will be achieved in the telescope optics. They already have a twodimensional PCA working at Siding Springs Observatory so their optimism has some foundation, but the space environment places special strains on any electronic system.

For a start, Starlab's orbit will take it through the Van Allen radiation belts, where ionised particles in the Earth's magnetic field provide a constant radiation background to all the electronic events on board Starlab. Even when not in the Van Allen belts themselves. Starlab must still be immune to the output of the Sun and other cosmic ray

Another problem will be heating. In a vacuum, with no convection to remove waste heat, all the components have to either radiate or conduct. Thus a great deal of attention has to be paid to the adequate heatsinking of every component on board.

Perhaps the most serious problem of all is that the space platform will only have 12 kW of power available to drive all Starlab's instruments. Since this includes a 50 megabyte memory, it is very possible that Starlab will demand large-scale integration of much of its circuitry. This would reduce both power and heating problems.

What to look at?

So, what will Starlab see? Plans at the moment call for an extensive study of Cepheid variables — a type of star that varies in size and brightness in a wellunderstood manner. They can be used as distance markers, and because they can be resolved as discrete stars in galaxies some considerable distance away, a study of Cepheids will give astronomers a valuable new aid to measuring the distances of galaxies.

Supernovae, exploding stars, will be another target. It seems to be one possible fate of very massive stars that at a certain time in their lives, when all their atomic fuel has been used up, they undergo a massive explosion. Such is the violence of this event that fully 90% of the mass of the star may be blown away. At maximum intensity, it is not unusual for a supernova to outshine the rest of its galaxy, i.e. for one star to outshine 1011 stars, albeit for only a few

But not only the drama of a supernova explosion appeals to astronomers. They believe the cores of supernovae are the birthplace of all the metals heavier than

ACADEMIC'S

INVENTED ELECTRONIC HANDHELD CALCULATORS

Students and graduates working in the scientific, statistical and engineering disciplines will find these new TI advanced scientific calculators an invaluable asset.

TI have developed them specifically to provide you with an economical, yet sophisticated calculator for academic or professional use.

Each comes with a comprehensive Sourcebook which will ensure you use either the TI-55-II or the TI-54 to their fullest capacity.

Check these main features and pick the TI scientific calculator that suits your requirements.

TI-55-11

Suggested Retail \$59.95

Advanced LCD Slide rule model with programming and statistics.

- ☐ Unit Conversions.
- Mathematics with Integral Evaluation.
- ☐ Forecasting Trends.
- Analysing Relationships.
- Verifying Quality and Performance.
- ☐ Scientific Applications.

TI-54

Suggested Retail \$45.00

Advanced LCD scientific model for engineering and scientific professionals.

- ☐ Scientific Applications.
- ☐ Electrical Engineering and Control Theory involving Complex Numbers.
- ☐ Forecasting Trends.
- Verifying Quality and Performance.
- ☐ Engineering Economics.


Free Sourcebook with TI-55-II and TI-54 worth \$6.95


Available at leading retailers.


TEXAS INSTRUMENTS


AUSTRALIA LIMITED

Where electronic innovation comes first











TEX10066

National National

A NEW WAVE IS ON THE HORIZON

Available in four models these low cost oscilloscopes feature:

- 15-20-30 MHZ.
- * 1mV/Div sensitivity
- Stable automatic trigger 'AUTO FIX'
- * Full range of triggering mode
- * Bright and sharp CRT with Auto Fix
- * TV(V) and TV(H) sync separator circuit
- * Rectangular tube, illuminated internal graticule (VP-5220A and VP-5231A)
- * Built-in delay line for observation of pulse transient (VP-5231A only)
- High reliability MTBF 15,000 hours

National have a wide range of scopes - to 300 MHz. Please call or write for further information


..FROM \$389 - 00 (NOT INC. S.T.)

Probes supplied as standard accessory



SCIENTIFIC DEVICES AUSTRALIA PTY. LTD.

2 JACKS ROAD. SOUTH OAKLEIGH, VICTORIA, 3167 TELEPHONE: 579 3622 P.O. BOX 63, SOUTH OAKLEIGH, VIC. 3167 TELEX: AA32742 CABLES: DEVICES MELBOURNE



gam a paggara ave coppes.



TRANSFORMERS

Made in Australia to Australian standards for 240V, 50Hz main:

CONVENTIONAL

Rated from 2.5 to 350VA



MICROPROCESSOR

Specially produced with 8V main secondaries and 12-15V dual auxiliary secondaries. Outputs from 200mA to 10A. Also Computer Line Conditioners.



Includes step down transformers for 115V equipment, soldering Irons, mains isolation etc.



LOW PROFILE

20, 40 & 60VA ratings with dual secondaries for various output voltage and current combinations. Also multitap 20VA version. Compact design.

POWER POINT ADAPTORS

Available in AC and DC versions with outputs to 6VA AC or 4VA raw DC or 3VA filtered.



x .

POWER SUPPLIES

P.C.B. MOUNTED

secondaries.

Fixed regulated 13.8V DC supplies, variable 0-35V DC with current limiting. Battery Chargers up to 20A.

Pins located at standard 0.1" PCB grid:

Ratings from 2.5 to 15VA with dual



Send for data sheets and rating selection guide.

FERGUSON TRANSFORMERS PTY LTD 331 High Street, Chatswood 2067 Tet (02) 407 0261



iron. In this maelstrom of heat and energy atoms of successively greater atomic mass undergo atomic fusion, building elements all the way to uranium and beyond. Studying this process in the ultraviolet may be very instructive.

Black holes

Closely allied to the supernovae are black holes. Some researchers hold that a very massive star, for reasons not clearly understood, may either blow itself up in a supernova or collapse into a black hole. Others hold that it does both, that the outer parts of the star explode, while its core implodes until it reaches so small a size and so high a density that light cannot escape. Whatever, for a long time part of the mystery of these singular objects was that they were, by definition, impossible to see. More recent work, however, has shown that black holes might be quite bright in the ultraviolet.

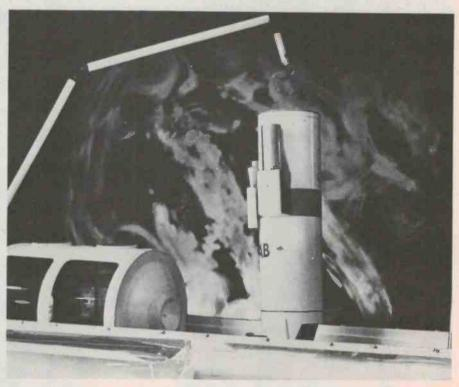
It is argued that if any gas or dust was in the vicinity of a black hole it would be sucked into the hole. In doing so it would be accelerated to the speed of light, which would cause the dust to radiate strongly in the ultraviolet. Early X-ray and ultraviolet satellites have already picked up one likely candidate: the source Cygnus X-I consists of a bright, massive star, and a dark, equally massive companion.

The idea that black holes are not quite so black is fuelled by current models of those enigmatic markers of deep space, the quasars. These hold that a quasar is simply a galaxy too big or too dense for its own good! The galaxy has formed a black hole at its centre and is now swallowing entire stars, releasing prodigious amounts of energy as it does so. Once again, Starlab should be able to test these theories by viewing the UV liberated close to the black hole.


Other work

Although not as dramatic, other aspects of the work planned for Starlab are potentially as rewarding. Starlab will make sky surveys down to very faint magnitudes with unparalleled accuracy. It will study clouds of interstellar dust and gas that glow brightly in the UV, but are invisible visually. It will be used to study the planets, and astronomers hope that the new view of these familiar objects will answer some of their oldest questions.

But perhaps the most interesting work will be the testing of various cosmological models. Modern cosmology takes Einstein's theories as its starting point, and fortunately it can be demonstrated that there are only a few alternative models of the universe that fit the master's theorems. Broadly



Mock-up model of Starlab being lifted out of the instrument bay of the Space Shuttle.

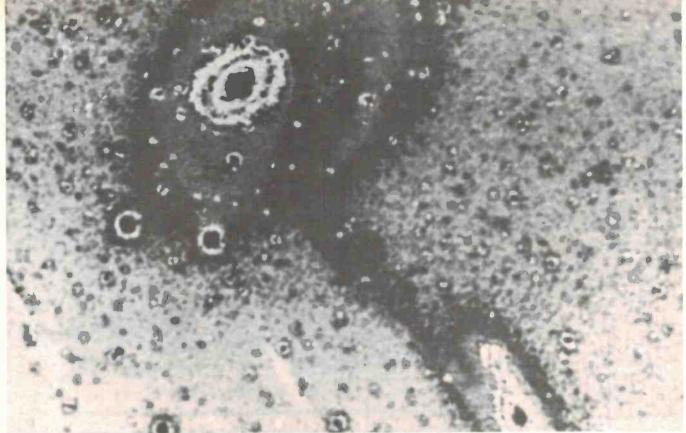




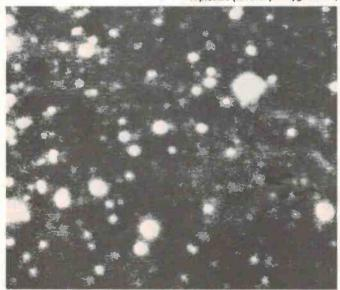
The Cassegrain Echelle Spectrograph and the 2D PCA on the 40-inch telescope at Siding Spring Observatory

The Cassegrain Echelle Spectrograph, funded by the ANU Large Equipment Fund and built by Boller and Chivens, Is now installed on the 40-inch telescope at Siding Spring. The spectrograph, which was designed to be compatible with the AAT, has a 4-inch beam: with the 79 groove mm⁻¹ echelle, it gives a dispersion of λ (Å)/1000 Å/mm. Narrow emission lines have a FWHM of nlne microns, and the instrument is stable to three microns over six hours of hour angle. At the detector (2D PCA — see right), 25 microns projects back to 2.5 arcsec at the slit, on the 40-inch telescope.


Development of the 2D photon counting array (PCA) progressed well in 1980, and the detector is now in use on the echelle spectrograph. At present, the front end is a 25 mm proximity focus, dual stage, chevron microchannel plate intensifier with an S-20 cathode on a quartz substrate. This is imaged on to a Fairchild CCD with enough gain to photon count an event centre to half a diode in the direction of dispersion. Currently the memory works at 10 MHz, with a 760 x 240 format. The pixel size is 15 x 36 microns, and the resolution in the direction of dispersion is 20% modulation at 20 line pairs mm⁻¹.



A picture (reverse) of Cygnus X-1, a likely candidate for study using Starlab.



A faint X-ray SNR is visible in the bottom right hand corner of this picture of a Another view of the mock-up model of Starlab emerging from the instrument field of the Large Magellanic Cloud, taken with the 2D photon counting array bay of the Space Shuttle. fitted to the 1 m telescope at Siding Spring Observatory through a Hα filter in a 1000 second exposure.



speaking, the universe must either have started in a big bang and be expanding into eternity, or it must be oscillating from extreme density to extreme rarity, and back again.

The main observable difference between the two models lies in the density of matter at extreme distances from Earth. Unfortunately, the present generation of Earth-based telescopes is incapable of seeing quite far enough.

Starlab will be able to see objects as faint as magnitude 24, considerably better than the best ground-based observatories. At the Australian National University scientists are guessing that this will enable them to view objects receding from us at a massive 80% of the speed of light. That is most of the way back to the big bang, and should certainly be sufficient to decide the shape of the universe we live in.

If the money is forthcoming, the first mission will be in 1989. Current plans call for the shuttle to retrieve Starlab some six to twelve months later. After servicing and possible reinstrumentation there will be a second and longer

There is no reason why Starlab should not be used until it becomes so obsolete that no more worthwhile astronomy can be done with it. One would think that by then we would certainly have got our money's worth out of it!

Most astronomers would bet that it will have changed the way we look at the universe.



10% Off List All popular sizes

	Dimensions MM	Now
6357P Diecast	187.7×119.5×77.8	8.61
6827P Diecast	187.7×119.5×52.4	7.16
6908P Diecast	119.1× 93.6×52.4	4.50
7970P Diecast	187.3×187.3×63.5	18.18
7134P Diecast	= 111.1× 60.3×27.0	2.88
7969P Diecast	92.1× 38.1×27.0	1.52
9732P Diecast W		12.83
9920P Diecast W		32.53
9902M Plastic	119.0× 93.7×52.3	2.92
9901M Plastic	111.1× 60.3×27.0	2.52

MAGRATH'S 6-PACK **SPECIALS** 6 for the price of 5

DIGITAL & LINEAR

6×4016B	\$1.50
6×4066B	\$2.40
6×4511B	83.45
6×74LS00	81.00
6×74LS14	\$2.00
6×74LS90	\$2.10
6×LM324	\$2.10
6xLM340KC-12	\$6.00
6xLM340T-5	\$2.55
6×74C04	81.00
6×74C02	81.00

TANTALUM CAPACITORS

QUALITY KEMET RESIN DIPPED ALL 20% TOLERANCE

		NORMAL PRICE EACH	SPECIAL PRICE PER PACK OF 6
0.33 uFD	35V	6c	30c
0.47 uFD	35V	11c	55c
1.5 uFD	35V	12c	60c
3.3 uFD	35V	12c	60c
6.8 uFD	35V	25c	\$1.25
10 uFD	35V	29c	81.45
22 uFD	25V	81c	84.05
4.7 uFD	20V	15c	75c
10 UFD	16V	16c	80c


BOURNS MODEL 3006P CERMET TRIMPOTS

15 TURN 1.25 WATT ALL POPULAR VALUES

Pack No.	1
One of eacl	h value
200 ohms	1
1K	
5K	Price pe
20K	pack
100K	85 16

500K

Pack No. 2 One of each value 500 ohms 2K 10K Price per 50K 200K 1 MEG 85.16



BLEECON Push Pull Locking

4	ruuio C	onnectors	
L	1904/3/FP	3 Pole, Plug	\$3.17
L	1904/3/CSF	3 Pole Socket, Flush Mount	\$3.36
L	1904/4/FP	4 Pole Plug	83.27
	1904/4/CSF	4 Pole Socket, Flush Mount	\$3.50
L	1904/5/FP	5 Pole Plug	83.40
	1904/5/CSF	5 Pole Socket, Flush Mount	\$3.66
	1904/6/FP	6 Pole Plug	84.02
	1904/6/CSF	6 Pole Socket, Flush Mount	84.09
	1904/7/FP	7 Pole Plug	84.24
L	1904/7/CSF	7 Pole Socket, Flush Mount	84.30

C&K SWITCHES The best in PUSH BUTTON the business

	Model			
	Number			
	8121	SPDT	Snap-acting	\$2.10
	8221	DPDT	Snap-acting	\$3.05
	8161	SPDT	Alternate action 6A	81.80
	8531	Mom.N.O.	Subminiature	81.12
	8533	Mom.N.Q.	Subminiature	\$1.12
	8631	Mom.N.O.	Microminiature	\$1.20
			TOGGLE SWITCHES	
×			LAMES AMILCHES	

7101 SPDT 7103 SPDT

7105 SPDT 7107 SPDT

7108 SPDT 7201 DPDT

7203 DPDT

7205 DPDT 7207 DPDT

7208 DPDT 7211 DPDT 7301 3PDT

TRIO TEST INSTRUMENTS OSCILLOSCOPES

15MHz, 130mm Dual-Trace Triggered Sweep CS-1560A11 \$610.00 inc. probes

10MHz, 130mm Dual-Trace Triggered Sweep CS-1562A

\$580.00 inc. probes. 15MHz, 75mm Dual-Trace Triggered Sweep, Portable

\$699.00 inc. probes. Battery extra



DIGITAL MULTIMETER

DL703 \$250.00

E SERIES

RF Signal Generator, 100kHz — 30MHz SG-402

\$112.00

CR Oscillator, 20Hz -200kHz AG202A

\$149.00

Other TRIO Test Instruments plus all accessories available.



Fantastic new **Panel Meter** 0-1mA DC. Easy to fit, No cut-out needed.

Remember the last time you fitted an 0-ImA panel meter — hard cutting out the hole wasn't

Try our new flush mounting meter. Mounts easily with 2 screws or double sided adhesive pads — all supplied.



Low Cost Video Monitor — not a converted TV set. 18 MHZ Video Bandwidth Special At \$211

The KG12CBLP is a green

phosphor video monitor.

• Excellent resolution.

• Display format 80×24 lines.

• 1.0 volt peak-to-peak

composite.

• Negative video input signal.
• Interfaces to most personal and small computer systems.



MINITOOL **ELECTRONICS** TOOLS

These tools have to be seen to be believed. Perfect for electronic work, modelling, carving — any job that requires a fine, detailed, professional finish.

Jig Saw Obital Sander Pistol Drill Drill Stand Power Supply

\$37.00 each Tax exempt 847.00 each

All

Angle Grinder Flexible Shaft & Tax exempt Grindstick

All accessories available

J.H. MAGRATH & Co. 208 Little Lonsdale Street, Melbourne, Vic., 3000. Telephone: (03) 663 3731

GET YOUR 6809 SOFTWARE FROM MAGRATHS MAGRATHS MONEY SAVERS

\$1.35 \$1.52 \$1.62

\$1.62 \$1.35 \$1.40 \$1.90 \$2.35 \$1.87 \$1.85

\$2.80

DIGITAL & LINEAR See 6-Pack Specials for super

prices on asterisked product	5.
4011B .	19c
* 4016B	30c
4023B	19c
4028B .	55c
* 4066B	44c
	69c
4520B	74c
7406	20c
7414	33c
74164	48c
74365 .	37c
	20c
	40c
	72c
	42c
	53c
81LS95 .	87c
81LS98 .	88c
	35c
LM308 DIP .	49c
* LM324 .	42c
LM339 DIP .	42c
* LM340KC-12 \$1.	20
	51c
	60c
	60c
	25c
	23c
	36c
	20c
	20c
74C89 \$1.	50
IN4002 .	05c
IN4148 .	04c

Present this coupon for 5% discount on all purchases.

Name

Purchase amount \$

Authorised

Valid until June 30th, 1982.

POPULAR "D" CONNECTORS 25 WAY SUITABLE FOR COMPUTER INTERFACE -FROM MAGRATHS

Add Sales Tax if applicable

Prices valid until stock sold. Prices subject to alteration



Handheld digital multimeters should have wide appeal

The model DT-830 and DT-840 multimeters from Univolt, released here quite recently, have many features and attributes which should ensure their wide appeal.

HANDHELD digital multimeters first came on the market a few years ago, but did not achieve very wide acceptance. Firstly, they had fairly small LED displays, with the drawbacks of poor visibility and high current consumption. Secondly, they were much more highly priced than their analogue counterparts and had fewer features. When the price of liquid crystal displays began dropping, handheld multimeters featuring them began to appear, and soon after instrument prices began to drop.

Early this year IFTA released two new Univolt multimeters, the DT-830 and the DT-840. We were presented with one of each to review, and here's what we found.

DT-830

This handheld instrument features a 31/2-digit liquid crystal display and a large rotary switch for range selection. The instrument has 27 measurement ranges, plus a diode checker and continuity beeper. On dc volts it covers from 200 mV to 1 kV, on ac 200 mV to 750 V — each in five steps. On current it covers from 200 uA to 10 A - dc and ac in four steps plus 10 A shunt. On resistance it covers 200 ohms to 20 M in six steps. The beeper continuity tester is a high impedance source and drives no more than 1 mA through the load. The diode checker is similar, driving about 1.5 mA through the device under test. Forward voltage is indicated when the red lead is on the diode anode. You can do in-circuit tests with this facility and not worry about ever damaging anything. Good one, Univolt!

The transistor checker facility is another exemplary feature of this instrument; you get a straightforward measurement of h_{FE} (dc gain). As with the diode checker, you need never worry about destroying a device. You can even check an unknown device for NPN or PNP type. You can obtain a plug which mates with the fitting and has clip leads

for use with large-signal transistors.

Construction is of a high standard and the instrument is quite robust (it survived a 1.5 m drop onto hard floor . .). The circuitry is built around four ICs — a TL062, a 4077, a 4011 and an ICL7106 — all familiar and readily available devices. Two double-sided, plated-through-hole pc boards are employed, both solder masked and with silk screen component overlays. The input fuse is easily accessed via the battery compartment. Power is supplied by a single 9 V No. 216 battery, consumption being a mere 25 mW. The display shows when the battery is low.

We checked each range for accuracy and the instrument was found to be within specifications in all cases.

On the rear of the case are two rubber strips which very effectively prevent the instrument slipping around the bench or whatever when in operation.

DT-840

This is a lower cost, simpler to operate unit than the DT-830 but is nonetheless a very useful instrument. It features a 3½-digit liquid crystal display, with auto-polarity indication. It is autoranging on all functions, except resistance where it reads to 1M on Hi and 1k on Lo. On dc volts it measures from 200 mV full-scale to 1 kV full-scale; on ac the top range is 600 V. The ac/dc function is selected by a front panel pushbutton which also serves to select Lo/Hi ohms on the resistance range. The current range measures to 200 mA full-scale

The range switch is a large, centrally located rotary switch. The left-most position is OFF. The first function always selected is volts — a handy protective feature. As you select each range the internal beeper sounds, giving an audible indication of when you change functions. It also beeps during the autoranging operation. The display indicates the quantity you're reading by showing mV or V on dc, and AC at the top left



sures 160 x 84 x 26 mm and costs \$89.95 (rrp). The DT-840 measures 160 x 80 x 30 mm and costs \$49.95 (rrp).

with mV or V on ac. On resistance it shows $k\Omega$ on Hi ohms and $k\Omega$ L on Lo.

The instrument was checked for accuracy on all functions and was found to be within specifiction in all cases.

The input is fuse protected, the fuse being accessible via the battery compartment — where a spare fuse is kept, too! Construction is of a high standard, as with the DT-830. Inside the case is a single pc board attached to the range switch, containing a single 74-pin (!!) LSI chip and the range resistors, etc. The unit is powered by two 1.5 V AA cells. On the Hi ohms range only 0.6 V appears at the meter prods, on Lo only 0.3 V, so you're not liable to damage any semiconductors. Another good one, Univolt!

The case could have usefully included, the rubber strips on the rear that feature on the DT-830, but that's only a minor comment.

Gripe

We have one gripe. Not just with Univolt but all DMM suppliers. We have never seen anybody supply a decent pair of test leads with finger guards on the probes. It's only a little thing, but boy, when you're measuring several hundred volts and your finger slips down the end of the probe . . . it matters a hell of a lot! Please. Somebody. Make a pair of probes with a ring around the end just back from the probe tip. It makes them safer and easier to use. Yeah, yeah — one can make up leads with clip-type probes but there are plenty of occasions when the clip grips have nothing to grip.

More info?

For more information and/or where to purchase the Univolt DMMs, contact IFTA Australia, P.O. Box 21, Bondi Beach NSW 2026.



MONSTER RESISTOR PACK

At least 400 per bag all mixed values in $\frac{1}{4}$, $\frac{1}{2}$, 1 and 2 watt 10%-5% & 2% carbon types.

A must at only \$3-00

MONSTER COMPONENT PACK

Contains heaps of electronic bits and pieces (like pots, coils, relays, caps, resistors, connectors, transformers etc etc.) weighs 11/4kg.

Giveaway price \$5-00

BUY ONE OF EACH OF THE ABOVE PACKS AND PAY ONLY \$25-00!

Please note: all packs \$3.00 P&P each \$6.00 P&P for all 5

Audio patch cords at

ridiculous prices!
We bought a huge shipment of audio patch cords – and we're passing on our savings to you! Look at these!
5 pin DIN to 4x6.5mm plugs... 75c
6.5mm stereo plug to 2x6.5mm stereo line sockets...50c
5 pin DIN plug to 3.5mm plug... 50c

12V mini PC relays
Electrothermal mini-dip DIL reed relays type GR108A2. 12VDC. Coll resistance 1100Ω , nom. current 11mA. Pull-in voltage 8VDC. contact rating 500mA SPST. Only \$1-00 each. 90c 10up. 80c 100up

IC sockets

High quality 14 pin and 16 pin tin plated IC sockets unbeatable price: 15¢ each 13¢ 10up 12¢ 100up

SUPER COMPONENT SPECIALS -TRY TO BEAT THESE!

Clearance prices. First come first served while stocks last.

Transistors ½ Price

BC547 and BC557 only 8¢ each 1-99 6¢ each 100up

TIP29B NPN Power transistor 20¢ ea. 1-99 15¢ ea. 100up

2N6028 PUT 45¢ each 1-99 40¢ each 100up

Power MOSFETs

25K134 & 2SJ49 - Just look at our price! As used in ETI5000 and Playmaster MOSFET amplifiers. \$4-95 each or \$4-50 each 10up. Don't pay \$6-95!

100kΩ Multiturn pots
Top quality Amphenol 10 turn 100kΩ pots. Overall size
25 mm diameter with 'M' shaft. Type 4201B. Normally
priced over \$10 each – our price \$5-00 each \$4-50 10up

Displays
GR211 Red neon numerical display tube. 160V (data supplied. Our stupid price –45¢ each 1.99 40¢ each 100 up SEL610 common anode and SEL611 common cathode green 0.4" LED displays (data supplied)
\$1.00 each 80¢ each 10 up

Red 5mm LEDs selling at below our wholesale price! 7¢ each 1-99 or just 5¢ each for 100up

Clock module

MA1002B from National Semiconductor.
Data supplied. Clearance price \$9-00 each





Save 10% on Soar **DMMs**

Available this month only or until sold out

This month only

DCV ACV DCA ACA 1000 1000 600 200mA 10A 10A 2MΩ 20mA Resistance Inbuilt $2M\Omega$ Continuity buzzer & Continuity buzzer



\$53-95

164-166 Redfern St. Redfern NSW 2016 Phone 699 5922

Mail Orders to:- Dept ET, PO Box 229 Redfern 2016

Mail Charges:-\$5.00-\$9.99 \$1.10 \$10.00-\$24.99 \$2.20 \$25.00-\$49.99 \$4.40 \$5.00-\$99.99 \$4.40 \$5.00-\$9.99 \$10.00-\$24.99 \$25.00-\$49.99 \$50.00-\$99.99 \$100 or more

Saturday


Trading Hours:-Mon-Fri 9am-5.30pm 9am-7pm 9am-12noon

Heavy or bulky items sent freight forward by 'Ovemighters'.

How to get into robotics without boiling your brain cells or breaking the bank Part 2

Allan Branch

Flexible Systems, Hobart, Tasmania



THE NEXT phase of construction involves the control board electronics.

Control board

Have a look at the pc board and orientate it so that it matches the component overlay diagram (Figure 11) here so that you can recognise where the components are placed. When looking at the track side of the pc board you will notice a cut track beneath the Q9 and Q10 positions. These two transistors drive the pen solenoid, which was previously mounted on the base. Now that it is mounted in an inverted position, the solenoid drive needs to be inverted and this modification, plus a link, effects that. All components mount on the noncopper side of the pc board, with the exception of R13.

First thing to do is identify all the components from the parts list. There are four IC sockets, one 8-pin, one 14-pin and two 16-pin sockets. These should be soldered into the pc board first. Make sure you orientate them correctly - the corner adjacent to pin 1 will be chamfered. All the transistors should be soldered in place next. Identify Q4, Q6, Q8 and Q10 — these are the four metal can types. A little tab on the base of the can adjacent to one lead indicates that it is the emitter lead. Solder these transistors in position, ensuring they sit right down on the pc board. All the other transistors are BC548s in small (TO-92) plastic cases. Mount Q3, Q5, Q7 and Q9 next - note that Q9 is turned so that the flat on the case faces out from the board (bend the base lead backwards) while

the others have their flats facing inwards. Now solder the rest of the transistors into place. Always watch orientation.

All resistors may be soldered in place next. They are not polarised components so it doesn't matter which way round they go. Note that R13 is placed on the copper side of the pc board. Mount it so that it sits up off the board a little. Solder the lead that goes to the base lead of Q10 first. Then solder the other lead. Having done that turn the board over and cut off the free lead protruding through the top of the board, leaving about 6-8 mm projecting to allow later connection of a lead.

At this stage all the links can be inserted and soldered in place. Note that there are seven links in all. The link running from pin 1 of IC3 to pin 3 of IC4 needs to be made of a length of insulated hookup wire. There is a link under the pc board that connects the emitter of Q9 to the emitter of Q10. This too should be

PARTS LIST — ETI 645 TURTLE ROBOT CONTROL BOARD

Resistors all 1/2W, 5% unless noted R1, 2, 6, 9, 10, 11, 12 R4, R5 R7, R8 R13 . 470R R14, 18, 22 100R, 1W R15, 16, 19, 20, 31 32, 33, 34 R17, R21 680R R23,24,25,26 4k7 R27, 28, 29, 30, 35 . 560R

Capacitors

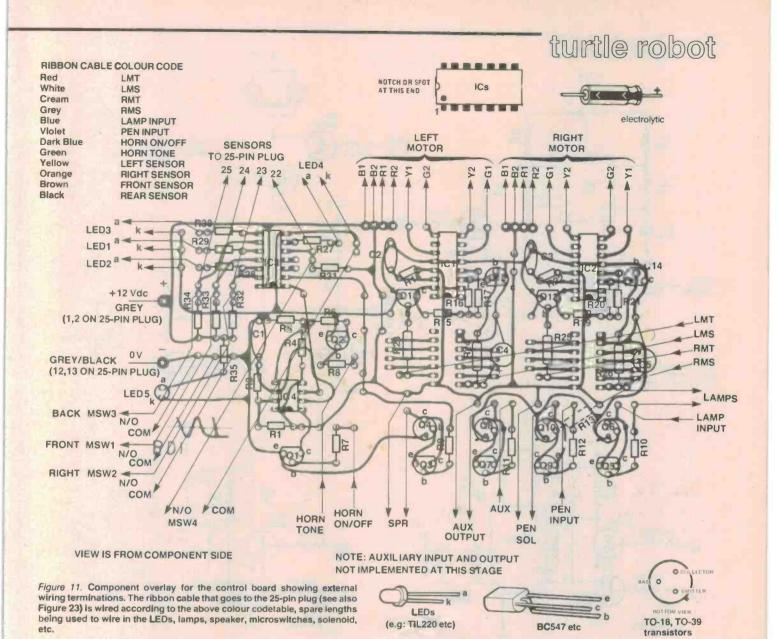
C1, 2, 3 100n ceramic C4, C5 47u/25 V electro.


Semiconductors

Q1, 2, 3, 5, 7, 9, 11
12, 13, 14 BC547
Q4, 6, 8, 10 2N2102
IC1, IC2 SAA1027
IC3 74C04 or 4069
IC4 555
LEDs 1-5 TIL220R or similar large red LEDs

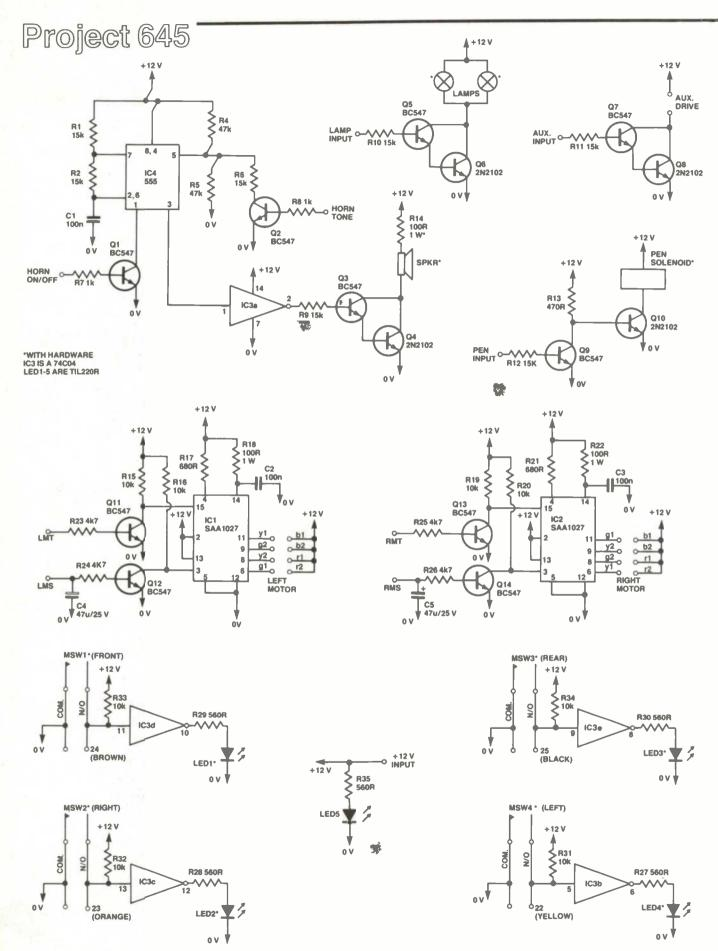
Miscellaneous

Turtle control pc board (BD1); 2 x 16-pin IC sockets; 1 x 14-pin IC socket; 1 x 8-pin IC socket.





The completed control board, prior to attaching the various cables.



26 - May 1982 ETI

TURTLE CONTROL BOARD — HOW IT WORKS

There are five circuit groups on the control board comprising: left and right motor control, microswitch 'sensors', horn, pen, lamps and auxiliary control.

MOTOR CONTROL

The motors used to propel the Turtle are stepper motors. This is not the place for a dissertation on stepper motors, so their description will be necessarily brief. Suffice to say that the shaft of a stepper motor can be rotated in discrete 'steps' by the application of pulses to the motor windings in the correct phase sequence. Reversing the phase of the pulse sequence reverses the direction of rotation of the shaft. The motors in the Turtle have a shaft rotation of 7.5° per 'step', giving a linear displacement of around one millimetre. Maximum speed is about two revolutions per second with 100 pulses per second drive.

Here, a special IC provides the motor control — IC1 for the left motor, IC2 for the right. Both are type SAA1027. The output plns — 6, 8, 9 and 11 — provide the correct drive to the motor windings. There are two control pins on the SAA1027. Pln 15 accepts the pulse train for driving the motor and pin 3 controls the phase of the pulses sent to the motor windings and thus the direction of shaft rotation.

As the operation of each motor drive circuit is essentially similar, we will only describe the operation of the left motor drive circuit. The LMT input ('Left Motor Toggle') is a 'series of pulses that drive Q11 on and off. This signal is inverted at the collector, which drives pin 15 of the SAA1027. The LMS input ('Left Motor Set') is set high or low to determine the direction of rotation of the motor shaft. Setting LMS low and RMS high while pulsing (or toggling) the LMT and RMT inputs will move the Turtle forward. A complete description of the logic operation is given later in this series.

MICROSWITCH SENSORS

The microswitch 'sensor' circuitry is pretty straightforward. There are four switches

mounted around the circumference of the Turtle base: front, rear, left and right. Each switch connects directly to the 25-pin plug on the dome and communicates directly with the computer or whatever is controlling the robot. No switch debouncing is provided as this is done in software or by external circuitry If necessary. The sensor circultry comprises MSW1 to MSW4, IC3 and LED1 to LED4. Each microswitch sensor is 'normally open'. When the sensor ring meets an object, say at the front of the Turtle, then MSW1 operates and the contacts close. This will pull the input (pin 5) of IC3b, an inverting buffer, low. Now the input of IC3b is normally pulled high via R31, which goes to the +12 V supply rail. Thus the output of IC3b, pin 6, will be low and no current will flow through LED1, which will be unlit. When MSW1 operates and pulls pin 5 of IC3b low, the output (pin 6) goes high, driving current through LED1, which lights, indicating which switch sensor has been operated.

Pin 22 of the 25-pin plug on the dome will also be high when MSW1 is not actuated, golng low when it is. These two conditions are interpreted by the controlling computer or external circuitry (such as a manual controller) to determine the next action sequence of the robot.

All the microswitch sensors work in the same way, so a similar explanation applies.

HORN

The horn circuitry involves Q1, Q2, Q3 and Q4, IC4, one gate from IC3 and the speaker. There are two inputs to the horn circuit: HORN ON/OFF (pin 20 of the 25-pin plug) and HORN TONE (pin 21 of the 25-pin plug). IC4, a 555 timer, is connected as a gated astable oscillator. When the HORN ON/OFF input is driven high, Q1 turns on, turning on IC4 by pulling pin 1 low. Ignoring Q2 and R6 for the moment, IC4 will commence to oscillate. Its output drives the Input of IC3a, one buffer from the hex buffer chip IC3. The output of IC3a, pin 2, then drives the Input of a Darlington pair, Q3

and Q4, the collectors of which drive the speaker, and thus you hear the horn at a particular pitch, which is the LOW pitch in this case. When the HORN TONE input is driven high at the same time as the HORN ON/OFF input, Q2 is driven on, connecting R6 across R5, and causing the oscillation frequency of IC4 to increase, thus sounding the HIGH pitch of the horn.

PEN

The pen solenoid, mounted on the inner plastic disc, holds the pen in a clamp. The pen is lowered to 'draw' and raised when 'not drawing'. As the solenoid is mounted on the inner plastic disc, it needs to be operated to raise the pen in the 'not drawing' mode. When drawing, any unevenness in the surface will simply push the pen and solenoid plunger up and down, following the surface contour.

The pen circuit involves Q9, Q10 and the pen solenold. When the PEN INPUT (pin 19 of the 25-pln plug) is low, Q9 is off and base current, via R13, turns Q10 on, operating the solenoid and raising the pen. When the PEN INPUT is high, Q9 is driven on and its collector current 'pulls' the base of Q10 low and Q10 turns off. The solenoid then releases and the pen is dropped down through the Turtle base to the surface on which it stands.

LAMPS & AUXILIARY

The lamp and the auxiliary drive circuits operate in the same way, so the description of the lamp circuitry will serve for both.

The lamp drive circuitry involves Q5 and Q6, which are connected as a Darlington pair. When the LAMP INPUT (pin 18 of the 25-pin plug) is low, no collector current flows in either Q5 or Q6 and the lamps are unlit. When the LAMP INPUT is driven high, Q5 and Q6 turn on and they draw collector current via the two parallel-connected lamps, which thus light up.


Note that the AUX.INPUT is not connected to the 25-pin plug and this facility is not implemented at this stage.

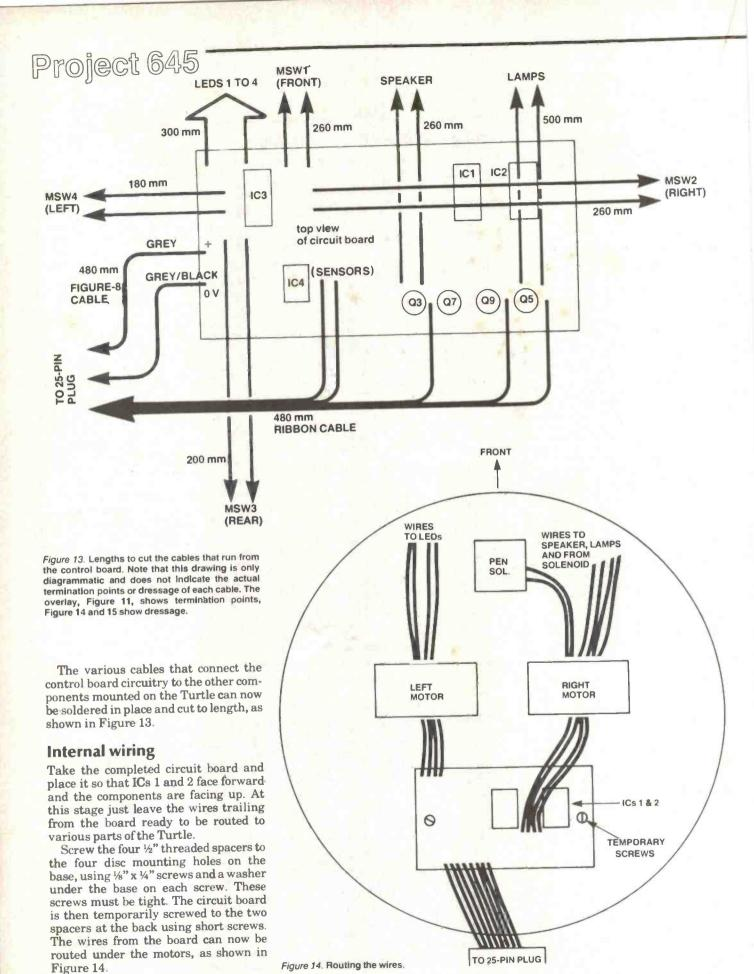
of insulated hookup wire. The placement of this link, and R13, is shown in the accompanying photograph, Figure 12. Last of all, mount the five capacitors. The two electrolytic capacitors, C4 and C5, need to be orientated correctly. Identify their positive (+) and negative (-) leads and place them as shown on the component overlay, Figure 11.

Having completed the assembly, check it over thoroughly and with care, making sure all components are in their correct positions and correctly orientated.

The four ICs may now be inserted in their respective sockets. Leave IC3 till last. This is a CMOS type and should be handled with care. Only pick it up by the two ends and avoid handling the pins.

Figure 12. View of R13 and the link under the board.





turtle robot

NOTES

There are a number of things we omitted from the last article which should be noted as they will assist construction

Figure 5 (page 33): The screw used to secure the rear motor elbow bracket to the motor is the same screw that holds the rear plastic cover of the motor, as supplied.

Figure 9 (page 35): The drawing of the inner plastic disc shows it from the underside.

Adjusting the wheel mounting: If you can't get the wheels to turn freely after mounting the motor and adjusting the fittings, try putting a washer between the small elbow wheel axle bracket and the top of the base (best of all - use the washer between the nut and the base, as per Figure 4 on page 32, and screw the nut against the base).

DEMONSTRATIONS

See the Turtle - live!

Walking, beeping, flashing, meandering and whatever. With the kind co-operation of several computer retailers, we have arranged for demonstrations of the Tasman Turtle, as featured here. to be carried out in our Sydney and Melbourne offices as follows:

Sydney:

4th Floor, 15 Boundary St

Rushcutters Bay.

Monday to Thursday, 4:30 - 6:00 pm.

Apple II computer used for demonstrations supplied with the kind co-operation of Imagineering Pty Ltd, 22 Sir John Young Crescent, Woolloomooloo.

Melbourne: Murray Publishers, 22nd Floor 150 Lonsdale St, Melbourne, 662-1222.

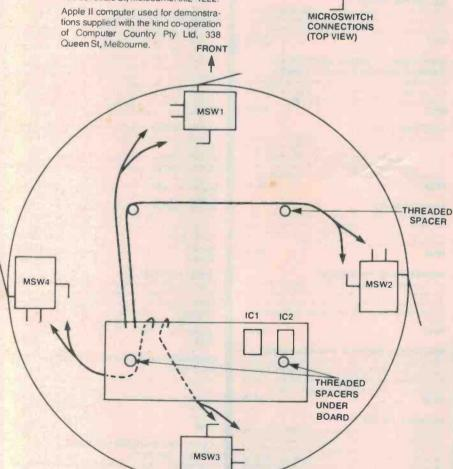


Figure 15. Routing the wires to the sensor microswitches.

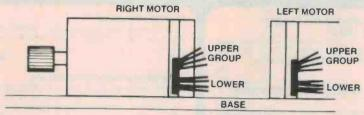


Figure 17. Identifying the groups of motor wires.

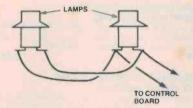
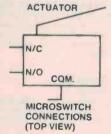


Figure 16. Wire the two lamps in parallel.



Run the wires to the microswitches (MSW1 to MSW4) around the spacers, as shown in Figure 15, and solder the appropriate wire to the N/O (normally open) and COM (common) terminal of each microswitch. The appropriate wires can be identified from the component overlay, Figure 11. Now solder the solenoid wires to the two locations on the board (any wire to each hole). Next solder the lamps on the inner disc as shown in Figure 16 so that the two lamps are in parallel, and then solder the appropriate cable from the pc board to them.

The motor wires, which are still hanging out from the motors towards the front, are tucked under the motor so that a loop is formed and then brought up to the circuit board. Each wire from the stepper motors is identified separately and must be soldered to the circuit board in the correct sequence so the motors will operate properly. It is important to take your time at this stage to make sure everything is done carefully.

When viewed from the front of the Turtle the wires emanating from the front of each motor are divided into two groups of four wires each, one set from the uppermost hole and one from the hole closest to the base on each motor (Figure 17).

Each group has four different colourcoded wires:

UPPER		LOWER	
Grey	G1	Grey	G2
Yellow	Y1	Yellow	Y2
Red	R1	Red	R2
Black	B1	Black	B2

These wires are designated as shown above. Remove the two temporary screws holding the circuit board. Then solder the motor wires into the control

Take everything—but not my Babani Books!!!

REACTANCE/FREQUENCY CHART FOR AUDIO AND RF.

Enables the reactance of any capacitor or resistor to be read off immediately — from 10 Hz to 100 MHz. Reasonant frequencies of LC networks ditto.

96 75

PRACTICAL TRANSISTORISED NOVELTIES

Circuits for audio power meter, stereo phone adaptor, multi-channel mixers, gain control, contour network etc.etc.

201 \$1.30

HI-FI LOUDSPEAKER ENCLOSURES

Data for bullding corner reflex, bass reflex, exponential horn, folded horn, tuned port. Klipschorn labyrinth, tuned column, loaded port and multi speaker panoramles. Clear dimensioned diagrams included.

205 \$3.5

DIODE CHARACTERISTICS, EQUIVALENTS & SUBSTITUTES

Includes signal, zener, rectifier diodes etc. Full interchangeability data and characteristics of thousands of diodes of all types with every possible alternative. Includes UK, USA, European, Russlan, and Far Eastern devices.

211 \$4.6

AUDIO ENTHUSIASTS' HANDBOOK

Discusses audio and hi-fi topics including record/ playback curves, stylus compliance, disc recordings then and now, evaluating loudness, equipment compatibility, acoustic feedback, equipment performance figures and standards etc. etc.

\$4.05

BUILD YOUR OWN ELECTRONIC EXPERÎMENTERS' LAB USING ICs.

Includes many circuit, and designs for constructing test and measuring instruments mostly using modern ICs. Includes AF osc, ITL pulse detector, hi-impedence Vm, square-wave osc/pulse gen, logic probe, lo-range ohmmeter, bridge, signal tracer etc.

218 \$3.10

SOLID STATE NOVELTY PROJECTS

A number of novelty projects using modern ICs and transistors. Includes 'Optomin'—a musical instrument played by reflecting a light beam with your hand, water warbler for pot plants, music tone generator, LEDs and ladders game, touch switch, electronic roulette wheel etc.

219 \$3.10

BUILD YOUR OWN HI-FI & AUDIO ACCESSORIES

Essential for keen hi-fi and audio enthusiasts. Projects include stereo decoder, three-channel mixer, FET preamp for ceramic pick-ups, mic preamp with adj. bass, stereo dynamic noise limiter, loudspeaker protector, voice-operated relay, etc.

220 \$3.10

28 TESTED TRANSISTOR PROJECTS

Some circuits are new, others are familiar designs, Projects can be split and/or combined for specialised needs.

221 \$4.60

SOLID STATE SHORT WAVE RECEIVERS FOR BEGINNERS

Design and construction of several solid-state shortwave receivers giving high level of performance yet utllising relatively few inexpensive components. See also 226.

222 \$4.6

50 PROJECTS USING CA 3130 ICs.

The CA3130 Is an advanced operational amplifier capable of higher performance than many others: circuits often need fewer ancillary components. Interesting and useful projects in five groups. Audio projects. RF projects. Test equipment. Household projects. Misc. projects.

\$4.60

50 CMOS PROJECTS

Many Interesting and useful projects — multivibrators, amplifiers and oscillators; trigger devices; special devices.

\$4.

PRACTICAL INTRO TO DIGITAL ICS

Introduction to digital ICs (mainly TTL 7400). Besides simple projects, includes logic test set to Identify and test digital ICs. Also includes digital counter-timer. 225 \$4.60

HOW TO BUILD ADVANCED SHORT WAVE RECEIVERS

Full practical constructional details of receivers with performance equal to commercial units. Also 'add-on' circuits of Q meter, S meter, noise limiter etc.

\$4.60

BEGINNERS' GUIDE TO BUILDING ELECTRONIC PROJECTS

Enables total beginners to tackle electronic projects. Includes component identification, tools, soldering, building methods, cases, legends etc. etc. Practical basic projects are included.

HANDBOOK OF RADIO, TV, INDUSTRIAL &
TRANSMITTING TUBE & VALVE EQUIVALENTS

Equivalents book for amateurs and servicemen. More than 18 000 old and new valves from UK, USA, Europe, lapan et al. CV (mllitary) listings with commercial equivalents included.

\$2

FIRST BOOK OF PRACTICAL ELECTRONIC PROJECTS

Full constructional data, circuits, components lists for many practical projects including audio distortion meter, super FET receiver, guitar amp, metronome, etc. BP23 \$2.55

GIANT CHART — RADIO, ELECTRONICS, SEMI-CONDUCTOR & LOGIC SYMBOLS

Identify those symbols at a glance. Amust for beginners and advanced enthusiasts alike. Professionals can always hide It In their desks! A steal at only.

50 FET PROJECTS

Projects include amplifiers and converters, test equipment, tuners, receivers and receiver aids, mixers and tone controls etc etc. The FET used is not critical. This book is of interest and value to SW listeners, radio amateurs, hi-fi enthusiasts and general experimenters.

IC555 PROJECTS

One wonders how life went on before the 555! Included are basic and general circuits, motor car and model railway circuits, alarms and noise makers plus section on subsequent 556, 558 and 559s.

S

MOBILE DISCO HANDBOOK

Most people who start mobile discos know little about equipment or what to buy. This book assumes no preliminary knowledge and gives enough info to enable you to have a reasonable understanding of disco

\$4.

ELECTRONIC PROJECTS FOR BEGINNERS

This book gives the newcomer to electronics a wide range of easily built projects. Actual components and wiring layouts ald the beginner. Some of the projects may be built without using soldering techniques.

BP48 \$4.6

LM 3900 IC PROJECTS

Unlike conventional op-amps, the LM 3900 can be used for all the usual applications as well as many new ones. It's one of the most versatile, freely obtainable and inexpensive devices around. This book provides the groundwork for simple and advanced uses — it's much more than a collection of projects. Very thoroughly recommended.

LONG DISTANCE TV RECEPTION (TV-DX)

Written by UK authority, the book includes many units and devices made by active enthusiasts. A practical and authoritative intro to this unusual aspect of electronics.

PRACTICAL ELECTRONIC CALCULATIONS & FORMULAE

For the practical person's workbench. Bridges gap between technical theory and cut-and-dried methods which work but leave the experimenter unfulfilled. There's a strong practical blas. Tedious and higher maths avoided where possible. Many tables included. This one's a beauty!

53 \$8.25

HOW TO BUILD YOUR OWN SOLID-STATE OSCILLOSCOPE

Project divided into sections for builder individually to construct and test — then assemble into complete instrument. Includes short section on scope usage.

\$5.50

SECOND BOOK OF CMOS IC PROJECTS

Leading on from book number 224 '50 CMOS IC PROJECTS', this second book provides a further selection of useful circuits mainly of a fairly simple nature. Contents have been selected to ensure minimum overlan between the two books.

BP59 \$5.1

BEGINNER'S GUIDE TO DIGITAL ELECTRONICS

Covers all essential areas including number systems, codes, constructional and sequential logic, analog/digital/analog conversion.

1 \$3.50

ELEMENTS OF ELECTRONICS

This series provides an Inexpensive intro to modern electronics. Although written for readers with no more than basic arithmetic skills, maths is not avoided — all the maths is taught as the reader progresses.

The course concentrates on the understanding of concepts central to electronics, rather than continually digressing over the whole field. Once the fundamentals are learned the workings of most other things are soon revealed. The author anticipates where difficulties lle and guides the reader through them.

BOOK 1 (BP62): All fundamental theory necessary to full understanding of simple electronic circuits and components

BOOK 2 (BP63): Alternating current theory.

BOOK 3 (BP64): Semiconductor technology leading to transistors and ICs.

BOOK 4 (BP77): Microprocessing systems and clrcuits.

BOOK 5 (BP89): Communications.

This series constitutes a complete inexpensive electronics course of inestimable value in hobby or career.

Books 1/2/3 \$8.25 (each) Book 4 \$10.80 Book 5 \$9.95

SINGLE IC PROJECTS

Simple to build projects based on a single IC. A few projects use one or two transistors as well. A strip board layout is given for each project plus special constructional and setting up info. Contents include low level audio circuits, audio power amps, timers, op-amps and miscellaneous circuits.

8765 \$5.10

BEGINNER'S GUIDE TO MICROPROCESSORS & COMPUTING

Introduction to basic theory and concepts of blnary arithmetic, mlcroprocessor operation and machine language programming. Only prior knowledge assumed is very basic arlthmetlc and an understanding of Indices.

BP66 \$6.40

COUNTER DRIVER AND NUMERAL DISPLAY PROJECTS

Well-known author F.G. Rayer features applications and projects using various types of numerical displays, popular counter and driver ICs, etc.



CHOOSING AND USING YOUR HI-FI

Provides fundamental info Invaluable when buying hl-fi. Explains tech. specs, advice on minimum acceptable standards and specs for adequate sound. Also invaluable advice on how to buy and install and maximise your equipment's potential. Includes glossary of terms.

RP68

ELECTRONIC GAMES

How to build many interesting electronic games using modern ICs. Covers both simple and complex circuits for beginner and advanced builder alike. Good one! \$6,40

ELECTRONIC HOUSEHOLD PROJECTS

Most useful and popular projects for use around the home. Includes two-tone buzzer, intercom, smoke and gas detectors, baby alarm, freezer alarm etc. etc **BP71** \$6.10

A MICROPROCESSOR PRIMER

This small book takes the mystery out of micro-processors. It starts with a design for a simple computer described in language easy to learn and follow. The shortcomings of this basic machine are then discussed and the reader is shown how these are overcome by changes to the instruction set. Relative addressing, index registers follow as logical progressions. An interesting and unusual approach. **BP72**

REMOTE CONTROL PROJECTS

Covers radio, infra-red, visible light, ultrasonic controls. Full explanations are provided so that the reader can adapt the projects for domestic and industrial as well as model use

ELECTRONIC MUSIC PROJECTS

Provides constructors with practical circuits for the less complex music equipment including fuzz box, waa-waa pedal, sustain unit, reverb and phaser, tremolo generator etc. Text covers gultar effects, general effects, sound generators, accessories.

BP74 \$6.40

ELECTRONIC TEST EQUIPMENT CONSTRUCTION

Describes construction of wide range of test gear including FET amplified voltmeter, resistance bridge, field strength indicator, heterodyne frequency meter

RP75 \$6,40

POWER SUPPLY PROJECTS

Designs for many power supplies including simple un-stabilised, flxed and variable voltage regulators — particularly for electronics workshops. Also included are cassette power supply, Ni-Cad charger, voltage step-up circuit, and simple inverter, plus info on designing your own supply. All designs are low voltage types for semiconductor circuits

PRACTICAL COMPUTER EXPERIMENTS

How to build typical computer circuits using discrete logic. This book is useful intro to devices such as adders and storers as well as a general source book of logic

BP78 \$6.50

RADIO CONTROL FOR BEGINNERS

How complete systems work with constructional details of solid state transmitters and receivers. Also included - antennas, field strength meter, crystal controlled superhet, electro-mechanical controls, ideal for beginners. Section dealing with licensing etc. not applicable to Australia.

POPULAR ELECTRONIC CIRCUITS — BOOK 1

Yet more circuits from Mr Penfold! Includes audio, radio, test gear, music projects, household projects and many more. An extremely useful book for all hobbylsts, offering remarkable value for the designs it

RPRO

ELECTRONIC SYNTHESISER PROJECTS

For the electronic music enthusiast, an invaluable reference. This book is full of circuits and information on how to build analogue delay lines, sequencers, VCOs, envelope shapers, etc. etc. The author takes a clear and logical approach to the subject that should enable the average enthusiast to understand and build up what appears to be a quite complex instrument \$6.45

ELECTRONIC PROJECTS USING SOLAR CELLS

Well-known author Owen Bishop has designed a number of projects that benefit from solar power and obviate the problems encountered with batteries, such as weight and bulk, frequency of replacement, and failure when batteries are exhausted. RP82

VMOS PROJECTS

A book to suit the dyed-in-the-wool experimenter. Though primarily concerned with VMOS power FETs and their applications, power MOSFETs are dealt with, too, in a chapter on audio circuits. A number of varied and interesting projects is covered under the headings: Audio Circuits, Sound Generator Circuits, DC Control Circuits and Signal Circuits. Learn while you build. RP83 \$7 20

DIGITAL IC PROJECTS

Companion to No. 225 Practical Introduction to Digital ICs and BP61 Beginner's Gulde to Digital Electronics. The projects included in this book range from simple to more advanced projects — some board layouts and wiring diagrams are included. The more ambitious projects have been designed to be built and tested section by section to help the constructor avoid or correct any faults that may occur.

\$7.20

INTERNATIONAL TRANSISTOR EQUIVALENTS GUIDE

Companion to BP1 and BP14 equivalents books, but contains a huge amount of information on modern transistors produced by over 100 manufacturers. Wherever possible, equivalents are subdivided into European, American and Japanese types. Also shown are the material type, polarity, manufacturer and indication of use or application.

BP85

\$10.85

AN INTRO TO BASIC PROGRAMMING **TECHNIQUES**

Ideal for beginners seeking to understand and program in BASIC. Book includes program library for biorhythms, graphing Y against X, standard deviations, regressions, generating musical note sequences, and a card game.

RPS

SIMPLE LED CIRCUITS — BOOK 2

Sequel to BP42. Further light-emitting diode circuits. If you liked BP42 you'll love this one. If you don't know either it's well worth buying both!

BP87

\$5.05

ELECTRONIC CIRCUITS FOR MODEL RAILWAYS

Constructional details of a simple model train controller, a controller with simulated inertia, a highpower controller, an electronic steam whistle and a 'chuff generator'. Signal systems and train lighting and RF suppression also covered.

BP95 (was 213)

ORDER FORM

Send to ETI Book Sales, 4th Floor, 15 Boundary St, Rushcutters Bay NSW 2011. Please allow 4-5 weeks for delivery. Trade enquiries welcomed.

Plea Bool	se forward: k Qty.	Post & I		— 4 books: — 10 books:	\$1.35 \$2.70	11 — 20 b Over 20 b		\$3.50 \$5.00
196		. 224	BP50		BP67		BP79	
201			BP52		BP68		BP80	
205			B P53		BP69		BP81	
211		. 227	BP57		BP71		BP82	
214	1.000	. BP2	BP59		BP72		BP83	10.71.791
218		. BP23	BP61		BP73		BP84	
219	1	. BP27	BP62		BP74		BP85	
220			BP63		BP75		BP86	
221		. BP44	BP64		BP76.		BP87	
222		. BP47	BP65		BP77 .		BP89	
223		. BP48	BP66		BP78 .		BP95 (w	

enclose \$	 	 	(inc. p & h.

Address

Postcode

Project 645

Figure 18. Wiring the motors to the control board. Colour codes are identified in the text.

board, as shown in Figure 18. (See also Figure 11, the component overlay). When this is finished, all the wires on each side can be gathered and tied with a cable tie or short length of hookup wire. Attach the tie on the cables between the motors and the control board.

LED wiring

The four LEDs on the inner disc are now wired to the control board. Refer to Figure 11, the component overlay, and Figure 19 here to see how each is connected. Take care with the polarity of the LEDs and make sure they are wired in the correct order. If the wiring for the LEDs is incorrect then those with wrong polarity will not work or a LED will incorrectly indicate which microswitch has been activated.

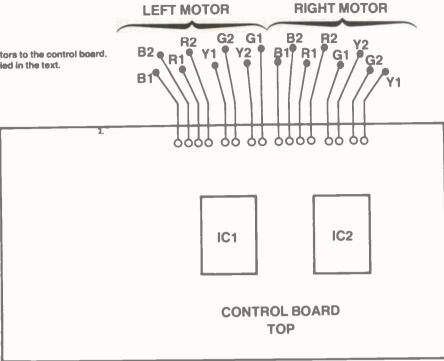
Last of all, solder the speaker wires from the control board to the speaker and resistor (any wire to each).

Inner disc assembly

At this stage you will have the control board largely wired in, save for the 25-pin plug, with the loudspeaker trailing around and the inner plastic disc attached by several 'umbilicals'.

The general assembly of the inner disc and control board to the main base is shown in Figure 20. Note that there are spacers either side of the control board. This allows another pc board to be added to the Turtle later on, mounted between the 2" spacer and the ½" spacer beneath it.

With the inner disc mounted, the speaker is positioned next. Place the speaker's magnet on the pen solenoid frame (which faces the front of the Turtle). The magnet will hold it temporarily in place, allowing you to



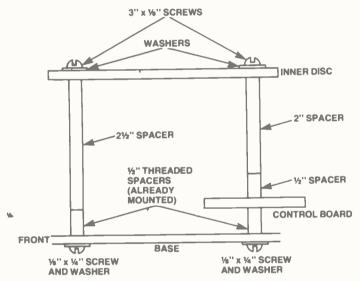
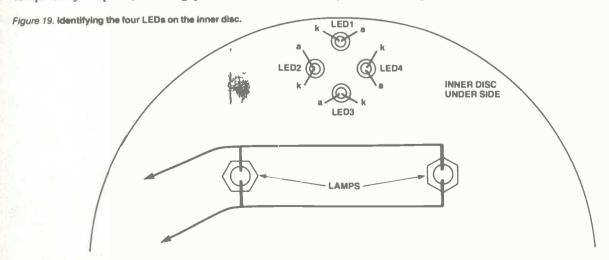


Figure 20. Assembling the inner disc and control board to the Turtle base.



TASMAN TURTLE ROBOT KIT

EXCLUSIVE TO ETI READERS

Special Offer Price: \$349.00

(tax exempt: \$297.00)

plus \$6 post and handling (inc. registration).

This product has never previously been offered as a kit and would normally refail for around \$600



OFFER CLOSES 30 JULY 1982

Here is a not-to-be-missed opportunity to get started in robotics. For minimum cost this kit will provide you with the basic equipment to construct a robot which can be driven by remote control, electronic hand control or under computer control. Called the 'Minimum Turtle Kit', it has been put together by Flexible Systems of Hobart, Tasmania, manufacturers of the Tasman Turtle (see Printout, page 82, February ETI). Using this kit as a start you can develop a sophisticated robot capable of a huge variety of tasks.

The complete Minimum Turtle Kit comes ready for assembly according to the construction description published in ETI, packed in a box which has been designed so that the Turtle may be housed or stored in

HOW TO PURCHASE A MINIMUM TURTLE KIT

Fill out the coupon here and include a cheque or money order for a total of \$355. Make out the cheque or money order to 'Flexible Systems, Turtle Kit Offer', and post it, together with the coupon, to:

> ETI/Turtle Robot Kit Offer **ETI Magazine** 15 Boundary St Rushcutters Bay NSW 2011

The orders will be processed by ETI and, on clearance of the cheque or money order by Flexible Systems, the kit will be despatched directly to you by ETI via registered post.

Alternatively: You may call in to ETI's Sydney or Melbourne offices at the addresses given below and purchase a Minimum Turtle Kit for \$349. A demonstration kit and/or model will be available for Inspection during this offer.

Sydney: ETI, 4th Floor 15 Boundary St

Rushcutters Bay Melbourne: Murray Publishers, 22nd Floor

150 Lonsdale St Melbourne

Tax exemption: For schools, TAFEs, etc. this kit can be purchased at the tax exempt price only if the coupon is accompanied by a signed order and a tax exemption declaration.

NOTE: This offer is made by Flexible Systems in co-operation with ETI Magazine. ETI is acting as a clearing and despatch agent for orders. All mail orders will be despatched by registered post. Please allow four to six weeks for delivery.

Note that the offer expires 30 July 1982.

DEMONSTRATIONS: see the Turtle - live!

Sydney: at ETI's office, 4:30 — 6:00 pm, Monday to Thursday. Apple II computer supplied for demonstrations courtesy Imagineering Pty Ltd.

Melbourne: at city office, by appointment,

Apple II computer supplied for demonstrations courtesy Computer Country Pty

WHAT YOU CAN DO WITH IT

You can use your Minimum Turtle to experiment with many aspects of robotics by interfacing it with a computer: draw figures under program command, solve mazes, make measurements, identify objects, etc, etc. It can be driven via a cable or a remote control. The Minimum Turtle has been designed so that a wide variety of add-on projects may be included to increase the sophistication as you desire.

THE MINIMUM TURTLE KIT CONTAINS:

- All hardware (base, nuts and bolts, perspex dome, 'touch' ring, pen solenoid, speaker, etc)
- All mechanical parts (wheels, gears, axles, two stepper motors, etc)
- 'Standard Turtle' electronic control pc board and components
- All wire and cable for internal wiring
- A 25-pin plug for bidirectional data buss, control lines and power supply connections
- Comprehensive instruction manual

Tasman Turtle is a registered trademark of Flexible Systems.

COUP	0	N
Please	SI	ım

oly Minimum Turtle Kit(s) I enclose \$ plus \$6 each postage (inc. registration).

Postcode

Signature (please allow four to six weeks for delivery)

TAX TIME SELLOUT 'OUCH!'

LTRONICS

YES! It's that dreaded tax time again and as we're compelled to grace the Treasury Coffers with just about all our ready cash (and some of the banks!) we are liquidating all of these quality products at cost or even below cost -YOU REAP THE BENEFIT!

VELOSTAT



Non-static sheeting for storing CMOS IC's, LSI's etc. 1000 times better than aluminium foil. Will store up to 150 IC's on one 225 x 150mm sheet.

\$3.50

NOW \$2.00 a sheet - GAD!

WEATHERPROOF SIREN HORN

12V DC operated Deafening Siren Wall. Super handy for audio signalling, secruity systems etc. Current drain 500MA approx. Completely weatherproof. Attractive offwhite PVC finish.



S 5058 ... \$19.50

NOW \$15,00 ea. STREWTH!

MINI BUZZER 5-15V DC



Handy little solid-state audio "Buzzer" or signalling device. Just the shot for communicator panels, or for timer alarms or in the car. Polarity conscious.

S 5062 . . . \$1.95 NOW \$1,00 each

PIEZO ALARM

Similar to "Sonalert" type. Absolutely ear piercing sound. Recommended voltage 5-15V DC. Ideal for almost all audio signalling applications. i.e. fire, water and gas signalling, computer alarms, etc.

S 5066 . . . \$4.95

NOW \$3,00 each HEY!



SOLDERING IRON STAND UNIVERSAL TYPE

T 1302 . . . \$5.95

NOW \$4.00 GOSH!

DIL SWITCH 8 WAY

8 Pole PCB Mount Dil Switch. Quality self wiping contacts.



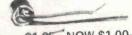
\$2.00 S 3060 ...

NOW \$1.50 each

FANDAMTASTIC!

MIC INSERT ELECTRET

Great little replacement for tape recorders, etc. Handy for hobby projects. Includes data sheet and application circuit. 50 HZ - 15 KHZ



C 0170 . . . \$1.95 NOW \$1.00-OUCH!

Incredible! UNIVERSAL MULTIMETER PORTABLE WITH BENCH STAND

23 ranges at less than \$1 per range.

* 20,000 OHMS/Volt DC * 10,000 OHMS/ Volt AC * Mirror backed scale * Overload protected * Unique carry handle doubles as a bench stand * High-impact resistant case * Uses 1 AA Penlight batter (incl.) * Comes complete with battery, test leads and instructions. RANGES: DC Voltage 0-.25, 1, 2.5, 10, 25, 100, 250, 1000. AC Voltage 0-10, 25, 100, 250, 1000 Decibles 20 to +22db DC Current 0-50, 500 UA, 0-5, 50, 500MA OHM Meter 0-6 megohms in 4 ranges, 30 ohms centre scale. Size 135 x 91 x 39

4 or more . . \$21.00 Q 1002 . \$22.50



A FREE Carry Case Cat. Q 1012 \$3.50 value with every meter purchased from this advert - YES! that's right - yours for the asking.

Dear Customer - Yes all these products are all first quality - and what's more, we're up to the rafters with stock.

PERSONAL SHOPPERS ONLY

With every store purchase of \$30.00 or more ask for a FREE \$5.00 purchase voucher. This voucher can then be used with any subsequent purchase from ALTRONICS — NOT VALID UNTIL DAY AFTER ISSUE DATE. Sorry not available to mail order customers.

INCREDIBLE OFFER ON EA's and ETI's JUST \$1.00 EACH TO PERSONAL STORE CUSTOMERS!

That's right — EA and ETI Magazines are just \$1.00 each to our valued Electronic Enthusiast store customers. We want more Electronic Enthusiastis to buy these great magazines and build the fascinating projects described each month — So as an ALTRONICS customer service to you WE ARE SELLING THEM FOR AROUND HALF PRICE — JUST \$1.00 EACH

Limit: 1 of each mag, per customer. Sorry, this offer is not available to Mail Order Customers

MC MURDO ROCKER SWITCH DPDT ILLUMINATED RED

250V Neon lamp inbuilt. Contact rating 250V AC 15A. Panel cutout 27 x 22mm, Positive 'snap in' mounting.

S 3240 . . \$2.50



LAVALIER' (LAPEL)

Superb little microphone. Clips to tie, shirt etc. Ideal for lecturers, religious speakers, stage work etc. Uses 1.5V alkaline manganese LR44 batter (supplied). Includes tie clip.

C 0353 . . \$29.95 NOW \$20.00 each



MINI SPEAKER **57mm**



Ideal replacement speaker. Great for hobby projects.

C 0610 . . . \$1.90 NOW \$1.00

FUSE HOLDER 3AG

32 x 6.3mm Fuse

S 6000 . . . ,95 NOW .60c



FND 500 5 IN DISPLAY

Z 0190

É

NOW .80c

\$2 Delivery Australia Wide: We process your order the day received and despatch via Australia Post. Allow approx. 7 days from day you post order to when you receive Weight limited 10kgs. goods.

\$4 Delivery Australia Wide: We process your order day received and despatch via Jetservice for delivery next day. Bankcard Holders can phone order up to 8pm

(EST) for next day delivery - Sounds incredible doesn't it? Alright you cynics just try us! Weight Ilmit 3.3kgs. Jetservice cannot deliver to P.O. box numbers (Australia Post

would have a fit!)

ALTRONICS 105 Stirling St. PERTH (09) **328 1599** for instant service

11 MAIL ORDERS: BOX 8280 PERTH Stirling St.WA 6000

BANKCARD JETSERVICE-BANKCARD JETSERVICE-DELIVERY NEXT DAY

*

SUPER POPULAR QUALITY KITS

All to EA and ETI Specifications — All Guaranteed



Kit of the Month VOCAL CANCELLER SEE EA APRIL '82

if you have ever imagined yourself as lead vocalist with a famous band, here is your chance to "audition". You can cancel out the lead vocal on almost any stereo record and substitute your own voice or musical instrument.



This self powered kit simply "plugs in" the line between your turntable or tape deck etc. and amplifier and PRESTO your in business.

Low noise TL071 IC's used.
FANTASTIC VALUE!

ETI 469 PERCUSSION SYNTHESIZER SEE ETI APRIL '82 FOR FULL DETAILS



Superb Sigea Case Cluded.

- Simulates drums, cymbals, snares, bongos and lots of other weird sounds.
- 2. Play manually like a set of drums.
- Provision for programming (plays automatically). ETI advise sequencer to follow.
- The ALTRONICS Kit is housed in the superb looking Sigea EC 1002 case as used by ETI.
- 5. The ALTRONICS Kit includes enough hardware to flush mount all controls.

VOICE OPERATED RELAY SEE EA APRIL '82

This versatile voice-operated relay (or VOX) has a variety of applications. It can be used to control a tape recorder, as a VOX circuit for a transmitter, or to control a slide projector. It can be used with any low or high impedance microphone, or a high level source such as a tape recorder.



* Operates on 9-12V DC. *

* Manual overide facility. *

* Max. 3 amp DC switching capacity. *

PHOTOGRAPHIC TIMER SEE EA APRIL '82

Want an easy-to-build photographic enlarger timer that won't cost an arm and a leg? This new Phototimer has 12 separate settings ranging from 2 to 90 seconds, and can handle enlargers rated up to 300 watts.



Altronics
UB2
Jiffy Box
Included
with Kit.

At last the ever popular. EA DRILL SPEED CONTROLLER MK II

For Universal Brush Type Motors Drawing up to 3 amps.



Varies motor speed from a few RPM to full speed while maintaining good torque. Sultable for:— Drills and Drill Presses; Circular Saws; Jig Saws; Food Mixers; Movie Projectors. ALTRONICS Kit is complete with mains flex and plug and is supplied with Jiffy Box and solid steel front panel.

K 6005 VALUE \$13.95

The Powerhouse ETI 499 150 WATT MOSFET

AMPLIFIER MODULE
For all those audiophile's who haven't yet experienced the sheer purity of Mosfet Audio



Power Output: 150W RMS into 4 OHMS.

Distortion: .006% at 1 KHZ. Noise: 114db below full output. Hum: 98db below full output.

Input Sensitivity: 1V RMS for full output.
Frequency Response: 10HZ-60KHZ.
Stability: Unconditionally stable

Exclusive: Low inductance Noble wire wound ballast resistors used in Mosfet Drain circuits. Exclusive: Low leakage, long life power supply electrolytics used.

K 5020 . . . (Less Heatsink) \$79.50 SEE ETI MAGAZINE MARCH '82

BRIDGING ADAPTOR ETI 479 SEE ETI MARCH '82

Obtain 300 Watts RMS from 2 ETI 479 5000 Series Mosfet Modules.

Easy to build and fit and the already superb Mosfet amp performance is enhanced to an incredible high order of specification performance.

Great for high power PA, stage sound applications.

MUSICOLOUR IV EA PROJECT



Combination Colour Organ and Light Chaser, Four channel colour organ, internal microphone or connect to speakers for colour organ operation. (The lights connected to each channel pulse in beat to the music proportional to portion of frequency spectrum concerned.) Four chaser modes forward and reverse. Output lamp load capacity a massive 2400 watts—that's 100 party globes. Full Instructions and every last nut and bolt Included. Great for parties, shop signs, display windows etc.

VALUE PACKED EA AND ETI KITS TO CLEAR

K 7711 EA Sound Level Meter Kit

Was \$34.50

NOW \$25.00

K 7715 ETI 561 Metal Detector Kit

Was \$29.50

NOW \$20.00

K 7720 ETI 330 Car Alarm (Current Trip with Exit/Entry delay)

Was \$28.50

NOW \$22.50

K 7716 ETI 084 Car Alarm (Current Sensing type)

Was \$12.50

your

chance!

Single Board

Design

- Easy

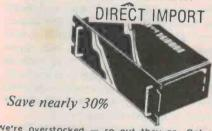
NOW \$9.00

K 7705 EA Photon Torpedo Was \$24.00

NOW \$16.00

Why pay Dick Smith \$49.95?

RACK MOUNTING CABINET
(3 Unit 132mm high)
Black Anodised Front Panel



We're overstocked — so out they go. Get a real pro-finish like "Nakamichi" and "Technics" with our rack cabinets.

ALTRONICS DIRECT IMPORT

Our first edition catalogue was released with Electronics Australia Magazine March 1982. If you missed out, send \$1.00 to cover package and post and you will be amazed at the savings ALTRONICS offer in comparison to the "Heavyweights" of the Electronics Component Industry.

FUNCTION GENERATOR WITH DIGITAL DISPLAY



EA's new Function Generator covers the frequency range from 15Hz to 170kHz in three ranges with coarse and fine frequency controls. An economical 4-digit display has been incorporated to eliminate dial calibration. Sine wave distortion can be trimmed to around 0.5%.

See EA April, 1982

BANKCARD JETSERVICE-DELIVERY NEXT DAY

BANKCARD JETSERVICE-

RED (LMT)

WHITE (LMS)

25-PIN PLUG, LOOKING AT PINS.

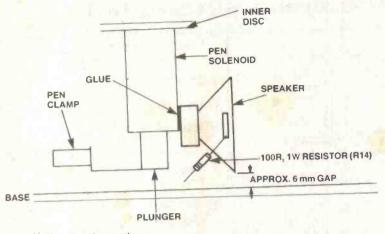


Figure 21. Mounting the speaker:

adjust the speaker's position such that the bottom of its rim is about 6 mm above the Turtle base, as shown in Figure 21. Secure the speaker with latex glue, (e.g. Silastic or similar).

'Bump' band and dome

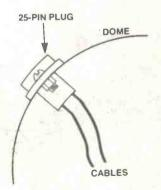
The sensor or 'bump' band and dome are assembled next. Place the sensor band on the base and around the four microswitches so that it can move freely. The band just sits there with its four short spokes holding it on the base. If the band doesn't return when operated or if it grabs for some reason, check that wiring is not interfering with it.

It is important to have a small space between the microswitch actuator and the band (about 3-4 mm). The switch may have to be adjusted to ensure this gap is sufficient.

Next screw the 25-pin plug into the dome without using washers and with the nuts on the inside (Figure 22). Now wire it up. The pin designations are in Figure 23 and you will need to refer to Figure 11 (component overlay) to identify the wires. Check it carefully when you have finished.

With the 25-pin plug all wired up, the dome can be assembled to the base.

Figure 22. Mounting the 25-pin plug to the dome.



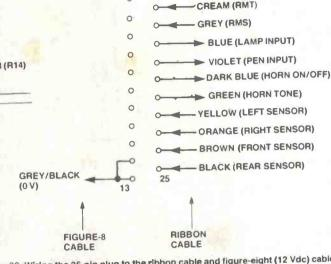


Figure 23. Wiring the 25-pin plug to the ribbon cable and figure-eight (12 Vdc) cable.

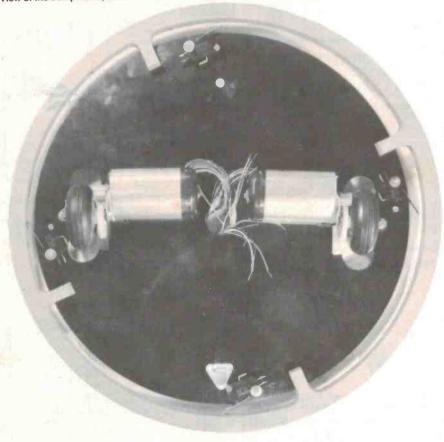
Place two washers on each large screw holding the microswitches (Figure 8b in Part 1). Place the dome over these screws so that the 25-pin plug faces to the rear of the Turtle. Push the dome down over the screws and secure it with a nut and washer on each of the four screws around the base.

Now you are ready to roll! (... to be continued)

View of the bump band positioned on the base. (Shown prior to rest of assembly for clarity).

GREY

(+12 V)





puppets" REDUCE YOUR P.C. LAYOUT TIME BY UP TO 75%!

Now...create a printed circuit layout or make changes instantly! NO TEMPLATES, NO ERASING and NO REDRAWING, with PUPPETS, the revolutionary printed circuit design and layout system from Bishop Graphics.

Manufactured of a strong, thin, transparent vinyl material and individually die-cut, PUPPETS represent a variety of commonly-used electronic components. PUPPETS are specially treated to adhere... without adhesive... to any non-matte drafting film, such as Bishop Graphics' ACCUFILM® so you can instantly position, reposition or replace them! PUPPETS require no drawing, erasing, or

redrawing, effectively reducing your printed circuit layout time by as much as 75%.

Using PUPPETS couldn't be easier, simply "peel & press", and instantly your layout takes shape. Need to make a change? No problem. Merely peel and reposition your PUPPETS...without erasing or redrawing. Economical as well as versatile, PUPPETS are even reusable. Available in individual packets or complete designer kit\$, in 2 x or 4 x scale. You can even design your own custom component patterns with PUPPETS blank material. For your next printed circuit layout, try PUPPETS, used by printed circuit designers worldwide, and spend your time creating, not erasing.



TO GET YOUR FREE PUPPETS DEMONSTRATION AND THE COMPLETE STORY...INCLUDING A FREE PUPPETS SAMPLE AND TECHNICAL BULLETIN NO. 1015R, CONTACT YOUR LOCAL BISHOP GRAPHICS DEALER TODAY.

B

Bishop Graphics, Inc.

VICTORIA

STEWART ELECTRONIC COMPONENTS PTY. LTD. 44 Stafford Street, Huntingdale 3166 Tel: 543 3733 Telex: AA 36908

WESTERN AUSTRALIA

W. J. MONCRIEFF PTY. LTD. 176 Wittenoom Street, East Perth W.A. 6000 Tel: 325 5722 Telex: AA 93022

QUEENSLAND

L. E. BOUGHEN & CO. Cnr. Baroona & Milton Rds. Milton Qld. 4064 Tel: 36 1277 Telex: AA 41500

SOUTH AUSTRALIA

GRAPHIC ELECTRONIC INDUSTRIES PTY. LTD. 41A Rundle Street, Kent Town S.A. 4067 Tel: 42 6655 Telex: AA 88646

NEW SOUTH WALES

CIRCUIT
COMPONENTS
(A/Asia) PTY. LTD.
P.O. Box 70
383 Forest Road,
Bexley N.S.W. 2207
Tel: 59 6550 59 3720
Telex: AA 27197
CIRCOM

A.C.T.

GEORGE BROWN & CO. PTY. LTD. 23 Whyalla Street Fyshwick A.C.T. 2609 Tel: 80 4355 Telex: AA 62128



Whether you're interested in Eurocard connectors for small-signal circuitry or heavy duty use in conditions of severe vibration; rigid, compact connectors for instrumentation; or a comprehensive system for interconnecting electronic modules, that can be tailored to your specific requirements; we're playing your tune.

At Philips Elcoma you'll find our F068 Eurocard series, F161 D series,

F095 and F03 series cover almost every use for connectors there is. And if you have a specific connector problem, we have the expertise right here in Australia, to solve it. Our quality is internationally approved and meets DIN, IEC and German Military (VG) standards ... because nothing less than the best can carry our name.

So call Philips Elcoma right now and discuss your needs. Chances are we can make great music together.

We'll keep you well connected.

For more information phone:

Sydney 427 0888 Melbourne 544 2444 Brisbane 44 0191

Adelaide 45 0211 Perth 277 4199

or write to Philips Electronic Components and Materials P.O. Box 50, Lane Cove NSW 2066



Electronic Components and Materials PHILIPS

220M COMPONENTS

PO BOX 324, FAIRFIELD, NSW 2165.

RESISTORS

½W Carbon Film 5% 4¢ 4W Carbon Film 5% 3¢

DIODES

IN4004 8¢ IN4007 ... 14¢ IN5404 ... 38¢ IN4148 5¢

MAIL ORDER SUPPLY **SPECIALISTS**

ZENER DIODES

1/2 Watt 23¢ 1 Watt 25¢

Write for Catalogue Pack & Post 10% Min \$1.00 Max \$5.00 Office. 68 Dawson St., Fairfield. NSW.

HI RES GRAPHICS 320 x 200 FOR AIM 65 - SYM-1



Micro Technology Unlimited K 1008 8K Dual Ported. RAM Adds Hi Res Graphics to AIM 65 and SYM-1 with 320 x 200 bit-mapped pixel display. \$249 A&T

SPECIALS

K1008-21A for AIM with Printer Graphics and Basic Interface Software. Normally \$326. NOW ONLY \$239 A&T. K1008-20S for SYM with Graphics Interface Software. Nor-mally \$264. NOW ONLY \$209 A&T. K1002-21S Music Synthesiser with Instrument Software. Normally \$75. NOW ONLY \$55 A&T



P.O. BOX 6502 **GOODNA 4300** Phone (07) 288-2757

BANKCARD available for Australian & N.Z. customers. Same P & P for N.Z. & Australla. Prices subject to change without notice. Plus sales tax if applicable.

SYSTEM 80 -TRS 80 SOFTWARE CATALOGUE



this superb catalogue of System 80 Software (compatible with TRS 80). Business Software, Educational Software, Games - they're all here. Available now from your Dick Smith retailer or send the coupon helow

SEND TO INTERNATIONAL MAIL ORDERS DICK SMITH ELECTRONICS, P.O. Box 321. NORTH RYDE N.S.W. 2113. AUSTRALIA Please send me a copy of the Software Brochure

DSE/A22 PAL

Address....

PORT CARDS

8 inputs 8 outputs

Directly control Relays, Leds, Displays and other circuits with simple one-line BASIC instructions - no messy m/c routines and simple to wire up.

Plugs directly onto back of ZX80 or 81. Extra Ram and printer in turn plugs into the port board with no effect on either. Sor the unlimited uses:

Process control Security System control Train Set control Music Generation Sophisticated light displays Input polling of Keyboards,

microswitches and timers etc.

All this can be done within control of other main programs creating endless possibilities for useful real time applications Supplied tested and complete with Gold connector, socketed I.C.'s and mountains of detailed circuit and programm examples. Runs on basic or extended ZX80 (4 or 8K ROM) of ZX81 (state which). Powered by ZX onboard supply.

\$38.50 + \$1 P&P

Full version with Active graphics and 5 levels of play. Supplied wice on cassette with listing. Requires 8K RAM.

\$10.00 + \$1 P&P

Mail order only: Please allow 21 days.

T.J. Peripherals

41 Olympic Ave., Cheltenham, Vic. 3192 Unit 9, 140-148 Crimea Rd, Marstield, N.S.W. 2122 Send S.A.E. for free list ol other ZX hardware.



TAPES CHEAP!

BULK TAPES DISCOUNTED

Maxell

UDXLIIS C90 UDXLII C90 UD C90 LN C90 EPITAXIAL EPITAXIAL ULTRA DYNAMIC LOW NOISE 12 for \$58 12 for \$49 12 for \$38 12 for \$28

TDK

SUPER AVILYN DUAL COATING SUPER AVILYN ACOUSTIC DYNAMIÇ DYNAMIC SA-X C90 10 for \$49 SA C90 AD C90 D C90 10 for \$39 10 for \$30 10 for \$24

BASE

CRO, C90 CHROMDIOXIDE 10 for \$48 FE C90 FERROCHROME LOW NOISE

VIDEO - OPEN REEL - METAL MAXELL, TDK, BASF, AKAI

- Send for complete Tape Price Lists - FREE

AMPLIFIERS, TUNERS, TAPE DECKS, TURNTABLES, SPEAKERS, HEADPHONES, RECEIVERS.

Our range includes:



()PIONEER

SOUND DYNAMICS

RECEIVERS, TAPE PLAYERS, BOOSTERS, EQUALISERS, SPEAKERS — Including:

()PIONEER

CARTRIDGES, STYLII, CLEANERS, DEMAGNETISERS, DISCWASHER



PARABOLIC STYLUS -Complete Range

OFTOTON Moving Coll and Magnetic Cartridges

Ring or Write for Free Price Lists!

TAPE ORDERS:

Add: Pack and Post \$3.00 per Order and send cheque/money order to:

MAIL ORDER CENTRE 135 HAWTHORN ROAD CAULFIELD, VIC. 3162 (03) 528 1149

Stock at prices shown available at time of going to press.

circuit file

Clock or square wave generators

How to use transistors, op-amps and 555 timers to make a variety of square wave or 'clock' generator circuits.

THE 'SQUARE WAVE' generator is one of the most basic circuit blocks used in modern electronics. It can be used for 'flashing' LED indicators, for generating audio tones, or for 'clocking' logic or counter/divider circuitry, etc. The generators themselves may produce either symmetrical or non-symmetrical waveforms, and may be of either the free-running or the 'gated' type.

Square wave generator circuits are quite easy to design, and may be based on a wide range of semiconductor technologies, including the humble bipolar transistor, the op-amp, the 555 timer chip or on CMOS logic elements, etc. In this month's edition we'll confine our discussion to designs based on the transistor, the op-amp and the 555; next edition we'll continue the subject by showing 22 different CMOS-based square wave generator circuits!

Transistor astables

One of the easiest and cheapest ways of generating repetitive square and rectangular waveforms is to use the basic, two-transistor astable multivibrator circuit shown in Figure 1. A major advantage of this rather old-fashioned transistor circuit is that it can quite happily operate from supply voltages as low as 1.5 volts or, with a slight modification, from supply voltages up to several tens of volts.

The Figure 1 circuit acts essentially as a self-oscillating regenerative switch, in which the on and off periods of the circuit are controlled by the C1-R1 and C2-R2 time constants. If these time constants are equal (C1=C2 and R1=R2), the circuit acts as a square wave generator and operates at a frequency of approximately

1/(1.4 C1 R1)

Thus the frequency can be decreased by raising the values of C1-C2 or R1-R2, or vice versa. The frequency can be made variable by using twin-gang variable resistors (in series with 10k limiting resistors) in place of R1 and R2.

Outputs can be taken from either collector of the Figure 1 circuit, and the

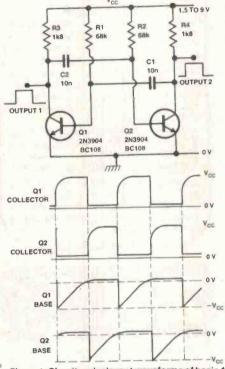


Figure 1. Circuit and relevant waveforms of basic 1 kHz transistor astable multivibrator.

two outputs are in antiphase. The operating frequency of the circuit is substantially independent of supply rail values in the range 1.5 to 9 volts. The upper supply voltage limit is set by the fact that, as the transistors switch regeneratively at the end of each halfcycle, the base-emitter junction of the transistor is reverse-biased by an amount roughly equal to the supply voltage. Consequently, if the supply voltage exceeds the reverse baseemitter breakdown voltage of the transistor (typically about 9 volts), the timing operation of the circuit will be upset. This snag can be overcome by using the circuit modification shown in Figure 2.

Here, a 1N4148 diode is wired in series with the base input terminal of each transistor and effectively raises the reverse base-emitter breakdown voltage of each transistor to about 80 volts. The maximum supply voltage of

Ray Marston

the circuit is then limited only by the collector-emitter breakdown characteristics of the transistors, and may be several tens of volts. In practice, the 'protected' circuit of Figure 2 gives a frequency variation of only 2% when the supply voltage is varied from 6 V to 18 V.

The leading edges of the output waveforms of the Figure 1 and Figure 2 circuits are slightly rounded. The lower the values of R1 and R2 become relative to collector resistors R3 and R4, the worse this rounding becomes. Conversely, the larger the values of R1 and R2 relative to R3 and R4, the better the wave shape will be. The maximum permissible values of R1 and R2 are equal to the products of transistor current gain (say 90) and the R3 (or R4) values (1k8 in this case), so the maximum possible values of R1 and R2 are 162k in the Figure 1 and Figure 2 circuits. The rounding of the leading edges of

the basic astable circuit occurs because the collector voltage of each transistor is prevented from rising immediately to the positive rail voltage as the transistor turns off, because of loading by its cross-coupled timing capacitor. This deficiency can be overcome, and excellent square waves obtained, by effectively disconnecting the capacitor from the collector of its transistor as it turns off, as in the 1 kHz generator of

turns off, as in the 1 kHz generator of Figure 3. Here, D1 and D2 are used to disconnect the timing capacitors at the moment of regenerative switching. The main time constants of the circuit are

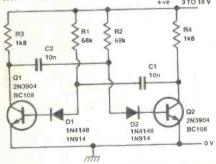


Figure 2. This version of the 1 kHz astable has frequency correction applied via D1 and D2

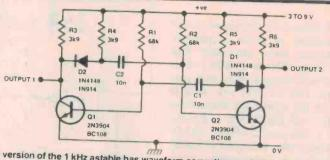


Figure 3. This version of the 1 kHz astable has waveform correction applied via D1 and D2 and produces

again determined by C1-R1 and C2-R2. The effective collector loads of Q1 and Q2 are equal to the parallel resistances of R3-R4 and R5-R6 respectively.

Operation of the basic astable multivibrator relies on slight imbalances of the transistor characteristics, so that one transistor turns on slightly faster than the other when power is first applied. If the voltage to the circuit is applied by slowly increasing it from zero volts, both transistors may turn on simultaneously, in which case oscillation will not occur. This snag can be overcome by using the sure-start circuit of Figure 4, in which the timing resistors are connected to the transistor collectors in such a way that only one transistor can ever be turned on at a given moment.

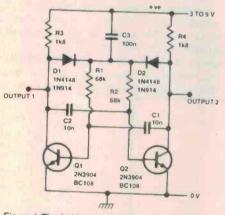


Figure 4. The 1 kHz astable with 'sure-start' facility.

The transistor astable circuits we have looked at so far are designed to give a symmetrical output waveform,

with a 1:1 mark-to-space ratio. A nonsymmetrical waveform can be obtained nections for making a fixed-frequency (about 1100 Hz) variable mark-to-space ratio can be fully varied over the range 1:10 to 10:1

objectionably rounded for some applicato the non-inverting terminal of the options when the mark-to-space control is amp, this reference voltage being a set to its extreme positions. Also, the fixed fraction or ratio (determined by

Op-amp generators

Good square waves can be generated by using a fast op-amp, such as the LF351, in the basic relaxation oscillator configuration shown in Figure 6. This circuit requires the use of dual power supplies and, because of the slew-rate limitations of op-amps, its output waveform rise and fall times are not as good as those obtained from transistor. 555, or CMOS astables. The op-amp circuit has, however, some distinct advantages over these alternative types of square wave generator; specifically, by simply making one set of astable it has excellent frequency stability and time-constant components larger than the waveform can be varied over a wide the other. Figure 5a shows the con-range by altering any one of its four passive component values.

The basic operation of the Figure 6 ratio waveform generator, in which the cirucit is fairly easy to follow. The output of the op-amp alternatively switches between the positive and nega-The leading edges of the output wave- tive supply rail values and thus applies forms of the above circuit may be a positive or negative 'reference' voltage circuit may be difficult to start if the the R2-R3 ratios) of the supply voltage.

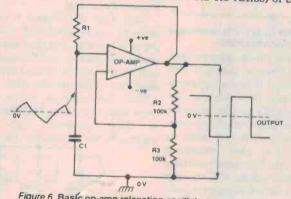


Figure 6. Basíc op-amp relaxation oscillator.

supply voltage is applied to the circuit Suppose initially that C1 is discharged slowly. Both of these snags can be over- and the op-ampoutput has just switched come by using the connections of Figure positive. In this case C1 will charge 5b, in which the circuit is fitted with positively via RI until its voltage sure-start and waveform-correction reaches the positive reference value on the non-inverting terminal of the op-

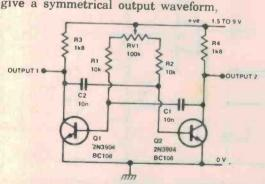


Figure 5a. Basic variable M/S ratio astable operating at about 1100 Hz.

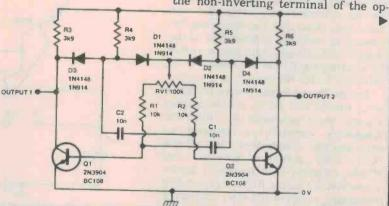


Figure 5b. Improved version of variable M/S ratio astable with waveform correction and sure-start facility.

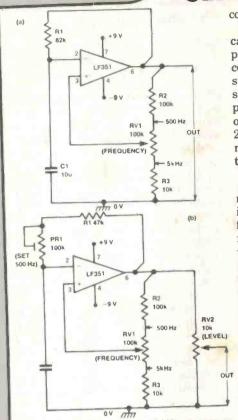


Figure 7. (a) Simple 500 Hz to 5 kHz squarewave generator and (b) an improved version.

amp, at which point the op-amp voltage (and thus the reference voltage) will start to fall and thus initiate a regenerative switching action in which the output switches abruptly to the negative rail voltage. C1 will then start to charge in a negative direction via R1 until its voltage reaches the new (negative) reference value on the non-inverting terminal, at which point the op-amp output will again switch regeneratively high and initiate a new action in which the whole sequence repeats itself.

The action of the op-amp circuit is such that a symmetrical square wave is developed at the output of the op-amp, and a non-linear triangle waveform is developed across C1; each waveform swings symmetrically about the zero volts line. Note that the operating frequency is virtually independent of the supply rail voltages, but can be varied by altering the R1 and C1 values, or by altering the R2-R3 ratios.

Figure 7a shows the practical circuit of a simple 500 Hz to 5 kHz op-amp square wave generator in which the frequency variation is obtained by altering the attenuation ratio of the R2-RV1-R3 potential divider, and Figure 7b shows how the circuit can be improved by using PR1 to preset the frequency range of the RV1 frequency by using RV2 as an output amplitude single calibrated frequency scale.

control

Figure 8 shows how the above circuit can be modified to make a generalpurpose square wave generator that covers the range 2 Hz to 20 kHz in four switched decade ranges. Note that preset controls PR1 to PR4 are used to precisely set the minimum frequencies of the 2 Hz - 20 Hz, 20 Hz - 200 Hz, 200 Hz - 2 kHz, and 2 kHz - 20 kHz ranges respectively, without calling for the use of precision components.

Finally, Figure 9 shows how the basic relaxation oscillator circuit can be modified so that it provides both a variable frequency and a variable mark-to-space ratio output. The mark-to-space ratio is variable via RV1, and the circuit action is such that C1 alternately charges positively via R1-D1 and the left-hand side of RV1 and charges negatively via R1-D2 and the right-hand side of RV1. The mark-to-space ratio is variable over the range 11:1 to 1:11, and the frequency is variable over the approximate range 650 Hz to 6.5 kHz via RV2; varying the mark-to-space ratio setting causes only slight interaction with the frequency control.

Note that the Figure 6 to Figure 9 circuits can be used with virtually any types of op-amp, but that the maximum usable frequency and the quality of the output rise and fall times depend on the slew rate of the op-amp that is used; the LF351, for example, gives a performance about ten times better than the 741 in these respects. Also note that although we've shown the circuits as

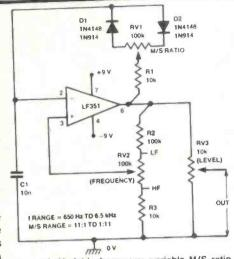
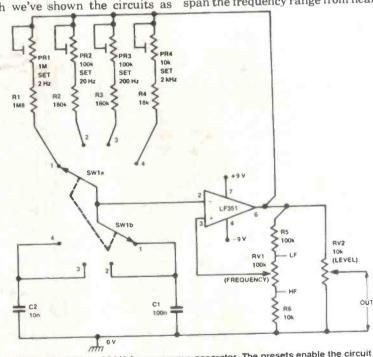


Figure 9. Variable frequency, variable M/S ratio

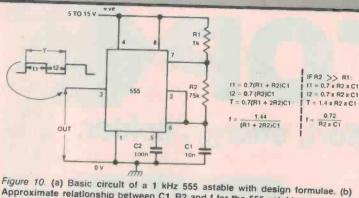
being powered from 9 volt split supplies, they can in fact be powered from any split supplies in the range 5 to 18 V.

555 astables

The IC known as the '555 timer' makes an excellent square wave generator when used in the astable mode. The device is readily available, inexpensive, and is housed in an 8-pin dual-in-line (DIL) plastic package. It can be powered by any supply in the range 4.5 to 15 volts, has a low-impedance output that can source (supply) or sink (absorb) load currents up to 200 mA and, when used in the astable mode, generates output square waves with typical rise and fall times of about 100 ns. The 555 astable has excellent frequency stability, can span the frequency range from near zero



control to a precise minimum value, and Figure 8. Four-decade (2 Hz to 20 kHz) square wave generator. The presets enable the circuit to use a



Approximate relationship between C1, R2 and f for the 555 astable when R2 is large relative to R1.

to about 100 kHz, and its frequency and the frequency are determined by the mark-to-space ratio can be accurately controlled with two external resistors and one capacitor.

Figure 10a shows the practical circuit of a basic 1 kHz 555 astable, together with the formulae that define the timing of the circuit. The circuit operation is such that C1 first charges exponentially via the series R1-R2 combination until eventually its voltage rises to two-thirds of the supply voltage, at which point a regenerative switching action takes place and C1 starts to discharge exponentially via R2 until eventually its voltage falls to one-third of the supply voltage. At this point a second regenerative switching action takes place and C1 starts to re-charge towards two-thirds of the supply voltage via R1-R2, and the whole sequence repeats. C2 is used in this circuit (and those that follow) to decouple the internal circuitry of the 555 chip from the tween frequency and the C1-R2 values effects of supply line transients.

the above circuit is virtually independent of the supply voltage value, and

R1-R2-C1 values. Also note that if R2 is 11, for example, shows how it can be large relative to R1, the operating fre- made into a variable frequency square quency is determined mainly by the R2 and C1 values and that an almost symmetrical

5 TO 15 V -+V 110 106 1001 C1

Figure 11. This variable frequency generator covers 1.4 kHz to 15 kHz. generated. The graph of Figure 10b under 1 Hz. The LEDs flash alternately. shows the approximate relationship beunder the above condition. In practice, via RV1. Note that the operating frequency of the R1 and R2 values can be varied from about 1k to 10M.

10r ASTABLE FREQUENCY - Hz


wave generator by replacing R2 with a fixed and a variable resistor in series. output waveform is .With the component values shown, the

\$ R3 2k2 R4

Figure 12. This two-LED flasher operates at just

frequency can be varied over the approximate range 1,4 kHz to 15 kHz

Figure 12 shows how the circuit can be used as a two-LED 'flasher' unit, in The basic Figure 10a circuit can be which one LED turns off as the other that both the mark-to-space ratio and modified in a number of ways. Figure turns on, and vice versa. The circuit



Over 20 of our top-popularity projects from recent years' ETIs plus several projects from a few years back that have enjoyed renewed interest. All assembled in one big volume — there's something to suit every electronics enthusiast's interest, from the ETI-250 Simple House Alarm to the ETI-1500 Discriminating Metal Detector, from the ETI-325 Auto-probe to the ETI-562 Geiger Counter, from the ETI-724 Microwave Oven Leak Detector to the ETI-565 Laser. TWENTY projects, in all — PLUS: 'An Introduction to Lasers', 'pH — the Acid Test' and 'Experimenting With Ultrasonics'. Top Projects Vol. 7 also contains a Shoparound guide on where to obtain pc boards, front panels, kits and components for the projects between its covers.

NOW AT NEWSAGENTS AND SELECTED ELECTRONICS SUPPLIERS. Or you can obtain a copy direct from ETI for \$3.95 plus 65 cents post and handling. Send your cheque or money order to ETI Magazine, 15 Boundary St, Rushcutters Bay NSW 2011. Ask for: 'Top Projects Vol. 7.

STOP

Wasting time, effort, energy, solder.

This book will save you so much you'll wonder what you did before we published it!



\$4.75 volume one

CIRCUIT **TECHNIQUES**

An ELECTRONICS TODAY INTERNATIONAL publication

CIRCUIT TECHNIQUES Vol. 1. is a collection of 16 practical articles covering techniques and applications for some of the most widely used semiconductors in electronics — such as opamps: from 741s and 3140s to 3080s; not to mention such lowly items as diodes, LEDs and zeners; then there's VFETs, MOSFETs and Schmitt triggers. And to round it out there are articles covering potcore inductor design, active filter design and crystal oscillator techniques.

Save yourself trouble. Don't dig through device application notes in search of a circuit to modify, start off on the right foot with Circuit Techniques Vol. 1. You'll probably get closer to where you want to be with fewer hassles. It's an invaluable reference for every electronics enthusiast, experimenter,

technician or engineer.

Available from newsagents, selected electronic suppliers or direct from ETI Magazine, 15 Boundary St, Rushcutters Bay NSW 2011. Please add 65 cents for post and handling if buying by mail order.

circuit file Figure 16. Gated astable with gate signal applied to C1 via GATE 01 2k2 GATE INPLIT 555 75k Figure 15. Gated astable with gate signal applied to the pin 4 RESET terminal of the C2 10n 100 r operates at a frequency of just under 2N3904 5 TO 15 V Figure 13 shows how the circuit can be modified so that its mark and space periods are independently variable over

the approximate range 15 us to 1.5 ms. RV1 (DUTY CYCLE 1N4148 1N4148 OUT

Figure 13. Astable with mark and space periods independently variable over about 15 us to 1.5 ms. Here, timing capacitor C1 alternately charges via R1-RV1-D1 and discharges discharges via D2-R2 and the lower half via RV2-R2-D2

frequency square-wave generator with pendent of the setting of RV1. a mark-to-space ratio or duty cycle that

RV1 1N4148 01 RV2 CI

Figure 14. 555 astable with duty cycle variable from 1% to 99%. Frequency is almost constant at about 1 kHz

RV1. Here, C1 alternately charges via R1 and the top half of RV1 and D1, and of RV1. Note that the sum of these two Figure 14 shows how the circuit can timing periods is virtually constant, so be modified so that it acts as a fixed- the operating frequency is almost inde-

The 555 astable circuit can be gated is fully variable from 1% to 99% via on and off (enabled or disabled) either by applying a gate signal to pin 4 or by disabling or enabling the main timing capacitor via a transistor switch.

Figure 15 shows how the circuit can be gated via the pin 4 (reset) terminal. The characteristic of this terminal is such that if the terminal is biased above a nominal 0.7 volts, the astable is enabled, but if it is biased below 0.7 volts by a current greater than 100 uA (by taking pin 4 to ground via a resistance less than 7k, for example) the astable is disabled and its output is grounded. Thus in the Figure 15 circuit the astable can be turned on by applying a high or logic 1 signal to pin 4, or off by applying a zero or logic 0 signal to pin 4.

Finally, to complete this month's look at square wave generator circuits, Figure 16 shows how the 555 astable can be gated on and off via a transistor wired across the main timing capacitor, C1. Here, with zero gate drive applied, Q1 is cut off and the astable is free to operate in the normal way, but when a high gate signal is applied, Q1 is driven on and discharges C1, thus disabling the astable. Note that the output of this circuit is driven high when the astable is disabled in this way.



Here's why you should insist on quality DICK SMITH SEMI'S

All top quality recognised brand names

Who to 1/5 the price of other suppliers. Save up to 66%.

Guaranteed Quality All top quality recognised brand names

Guaranteed Quality

Quaranteed Quanty
No need to buy 10 when you only want one. No need to buy 10 when you only want-one.

Quantity discounts
No job lots, end of run or below spec devices. two job lots, end of run or below spec devices.

When you buy semiconductors from DS you buy with confidence.

TOP SELLERS

Z-1308 Z-1308 Z-1319 Z-1329 Z-1340 Z-1348 Z-1359 Z-1443 Z-1444 Z-2145 Z-2242 Z-2252 Z-3042 Z-3202 Z-3204 Z-3207 Z-3207 Z-3222	5547 14 5548 14 5549 34 55549 34 55557 17 5558 17 705558 17 80139 51 80139 51 80139 51 80139 51 80139 51 80139 51 80139 51 80139 51 8038 DSOA91 1N9141 1N4002 1N4004 1N4007 1N5404	0 up 15	Z-3228 Z-4000 F Z-4010 S Z-4020 Z-4030 Z-4032 Z-4034 Z-4040 Z-4040 Z-4510 Z-4510 Z-4510 Z-5601 Z-561 Z-610	INS408 lashing LED smi Red LED green LED Lge red LED red led led led led led led led led led l	2.00 2.00 40 40 1.20 1.20
z-3207 z-3222 z-3531	6V8.Zener	40 .3	Z-65	7805	1.20
z-3547	15V Zener diode	40	2.5	NG LE)! A

AMAZING FLASHING LED!

Amazing! Inside this standard size (5mm) red LED is a tiny microcircuit which causes it to flash! All you do is apply voltage. Think of the dozens of uses where a flashing warning is needed. Cat Z-4000

FANTASTIC VALUE! SAVE 70%!



With this monitor added to your computer system, you'll be able to use it for almost fimiliess applications such as accounts/statistics, medical, education, amusement etc. Features an anti-glare screen allowing for easier and viewing. A must for the serious hobbyist Cat X-1200

\$349



ANTENNA

We now have in stock this perb quality antenna just PL 259 plug. Cat. D-4074

The best Chess Game we've seen! 6 LEVEL CHESS COMPUTER

ne a chess grandmaster with this amazing unit. Easy to master with six graduated levels of learning to increase your skils, and it even plays against Itself. Because it doesn't play two game the same way, you can never project what moves it will make. Forward and backward keys aflow you to retrace moves and grasp general patterns. Cat Y-1260

INCLUDES CHESS MEN & POWER SUPPLY



If your project is costing too much, try one of our quality transformers, specially made for us so we can bring you quality at a down to earth price.

Model M-2840 with a primary voltage of 240V AC, secondary,voltage 9V CT current of 150mA, flying leads tem ination. Cat M-2840

Model M-2155 with a primary voltage of 240V AC, secondary voltage 6,3,7.5,8.5,9.5, 12.6, and 15, multi-tapped, current 1 and solder liig termination. Cat 84-2155

\$590

\$390

SINGLAIR 2X81 INCREDIBLE OWNERS VALUE NEW MATRIX PRINTER

Designed exclusively for use with ZX81 the printer offers full alphanumerics across 32 columns, AND highly sophisticated graphics Cat X-5004

45

45

35

35

1.25

70

35

ONLY S Paper to suit printer

5 rolls Cat X-5005

EXPANSION PACK ONLY 150

> Expand the ZX 81 to a massive 16K bytes — The maximum it can handle. Simply plug it onto the expansion edge connector at the back of your computer and away you go! Cat X-5002

POWER SUPPLY

This Sinclair ZX 81 Power Supply simply plugs into any 240V socket and ives an output of 9.5V DC @ 700mA. Cat X-5001

THE DICK SMITH AUTORANGING DIGITAL MULTIMETER

At last — a fantastic auto-ranging budget priced multimeter! This LCD Digital Multimeter is a portable 31/2 digit compact-sized tester ideally suited for field, lab, bench, shop and home applications.

Features include: *Overload protection *Low battery voltage automatically detected and displayed *Low cost *Battery operated (takes two 1.5V batteries)

Cat Q-1446 AND ONLY 1999. **1**50

RAINBOW CABLE

insulated conductor bond together in a flat cable. Ideal for wiring looms of etc. Cat W-2045 n order 5 metres

90¢/m 100m or more 70¢/m

NEW **DICK SMITH** SOLDER STATION

UNBELIEVABLE QUANTITY SOLD!

Before you buy a soldering station, check 1) is the temperature continuously variable without changing the tip? 2) Do you have a meter readout of the temperatures? Why buy an iron without these useful features?

If you're serious about good soldering, there's only one way to do it - with a temperature controlled soldering iron. Until now, temperature controlled soldering irons have been expensive but Dick Smith has solved that problem! This superb soldering iron offers you the best quality at an unbelievably low price. Cat T-2000



MORE BUY AT DICK SMITH'S CONSISTENTLY LOW PRICES!



PANEL MOUNT METERS

High quality range of moving coil meters with full scale accuracy of better than 2%. All meters have a fine needle for optimum accuracy in reading and all have a mechanical zero adjustment. Mounting is by four bolts, with nuts and washers supplied. Dimensions: Scale area — 58 x 31 mm Overall - 58 x 52 mm

0-1 mA (100 ohms) Cat. Q-2010

0-50uA (2400 ohms) Cat. Q-2020

O-50A (3 ohms shunt) Cat. Q-2030

0-20V DC (100 ohms) Cat. Q-2040

10 or more VALUE! each \$7.95 each



METRIC KNOBS

An aluminimum knob with fine vertical lines. Superb on amplifiers, etc. 40mm dia., 20mm deep. Cat. H-3846

\$1.60 each 10 or more \$1.40 each Satin aluminium finish with knurled body for positive grip. 25mm dia. 17mm deep. Cat. H-3843

90c each 10 or more 80c each

VALUE ROUND TO-5

Manufactured to exacting tolerances for a snug fit to give the best heat transfer. Cat. H-3412

55c each



TO-3

This TO-3 heatsink gives the greatest possible heat dissipation in the smallest possible space. Unique fin Cat. H-3400

\$1.35 each

100MHz x 1/x 10

suit virtually any CRO and give you all the features of a probe set you would pay \$\$\$ more for! Cat. Q-1245

Working Voltage: 600V Pk (or 600V DC)

Includes: IC Adaptor tip -Spring clip - Insulating shroud - BNC Adaptor -Trimming tool — Plastic Wallet for safe keeping!



MIYAMA HOOK PROBE

With a 'syringe' action and a long shaft connection in tight corners very easy. Knurled grip screw for instant lead attachment, positive action and sure grip for all your test work

RED Cat. W-4589 BLACK Cat. W-4590



PRECISION CUTTERS



Highest quality cutters. Ideal for PC board, transistor and IC work. These cutters are spring loaded for ease of operation. Length 110mm, jaws 24mm. Cat. T-3310

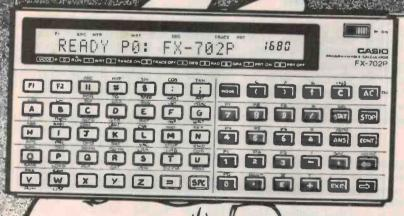
\$850

LONG NOSE PLIERS



Drop forged steel, chrome plated finish with soft plastic handle grips. Long nose complete with in-built cutter. Length 100mm. Cat.T-3562

\$ 125



NOW a hand held computer at a

The all new Casio FX-702P was designed with the 'professional' in mind. It incorporates BASIC computer language and some great features, especially for its size! Features include: 7 program modes, multi-function keyboard, two function keys and the ability to program in multi-mode, 10 digit accuracy, 62 character input buffer, error codes, 226 maximum memory. With all this going for it, the Casio FX-702P could well be our most popular portable computer ever! Why not drop into one of our stores, and see for yourself?!

UNBEATABLE \$

ALSO AVAILABLE: Cat. Q-3125 Cassette Interface

\$126.50

CK SMITH Electronics

DSE/AZ41/LW

See our Address Page for address details





Ideas for Experimenters

These pages are intended primarily as a source of ideas. As far as reasonably possible all material has been checked for feasibility, component availability etc, but the circuits have not necessarily been built and tested in our laboratory. Because of the nature of the Information in this section we cannot enter into any correspondence about any of the circuits, nor can we produce constructional details.

Simple LED bar/dot level meter

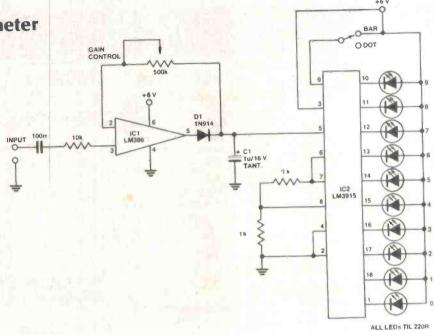
This simple level or 'power' meter can be arranged to give a bar or dot display for your hi-fi system, according to **D**. Ellis of Glengowrie, SA.

The LM386 op-amp plus D1 and associated components provide an 'absolute value' signal to charge C1. The voltage on C1 hangs on, enabling transients to be seen. The voltage on C1 is applied to the input of an LM3915 log LED display driver.

For LEDs 0 to 7, I used green LEDs, for no.8 I used a yellow one and for LED 9 a red one — the last to indicate peak

The gain control is provided to enable calibration on the equipment with which the unit is used.

The unit draws some 200 mA, so a power supply is advisable, rather than running the unit from batteries.



Electronic pendulum

The following circuit, from G.N. Vayro of Broadmeadows, Victoria, was used to provide a simulated pendulum effect in an electronic clock by flashing three LEDs in a particular repetitive sequence. The LEDs were arranged as follows,

0 0 0

and the sequence is 1, 2, 3, 2, 1.

The sequence is set for one second with the values shown and the visual effect is excellent.

The clock is a digital modular type, mounted in a highly polished wooden cabinet, resembling the grandfather

clock style, but it is only 150 mm high.

The circuit was added to my clock for aesthetic reasons and has nothing to do with the clock timing. Readers may find other uses for the circuit as it is simple and uses all gates of two ICs.

It works as follows. Two gates of the 74C00 are used as a clock driving the two D-type flip-flops, which are connected to toggle by joining the D and Q.

Frequency of operation can be changed by changing the C on the clock circuit.

The two flip-flop outputs are decoded using the remaining two 74C00 gates to provide the required effect.

nagmedia magmedia magmedia

Try new Verbatim Datalife™ disks for the performance of a lifetime

magmedia

magmedia

magmedia

magmedia

magmedia

magmedia

magmedia

pem



CLEANING DISKS

magmedia

magmedia

The Verbatim Datalife™ Head Cleaning Disk is a convenient, reliable, safe means of removing up to 90 percent of debris contaminating magnetic recording heads used in computer and word processing systems.

The Verbatim Datalife™ Head Cleaning Kit consists of a durable, reusable, Lexan® jacket and presaturated, disposable cleaning disks.

The Verbatim approach is superior to and less expensive than other cleaning disks presently available.

The kit, available in 8" and 5 4" sizes, differs from those already available in the marketplace in the following ways:

- The Verbatim cleaning disks are disposable.
 This approach allows a fresh clean disk to be used each time. No accumulated debris from previous cleanings comes in contact with the heads.
- Each cleaning disk is presaturated with a precise amount of cleaning solution. Presaturation eliminates the inconvenience associated with splashing solvents onto a disk.

Sole Australian distributor



magmedia

Magmedia service puts the customer first

SYDNEY (02) 428 1100

CANBERRA (062) 48 6751

BRISBANE (07) 229 1941

MELBOURNE (03) 699 9688 ADELAIDE (08) 223 6261


HOBART (002) 24 4522 PERTH (09) 328 3311

YC

magmedia magmedia magmedia

AUSTRALIAN

AMPLIMITE CONNECTORS



FOR ROUND CONDUCTORS OR FLEXIBLE FLAT CABLES

- Wide choice of sizes 9, 15, 25, 37 and 50 contact positions
- Conforms to latest amendments MIL-C-24308
- Connectors employ integral plastic retention tines to eliminate need for spring clips
- Optional mounting standard or with floating bushings

Technical information available on request.

Soanar Electronics Pty Ltd

30-32 Lexton Road, Box Hill, Vic., 3128, Australia.

VICTORIA: 840 1222 N.S.W. 789 6733 STH. AUST: 42 8918

QUEENSLAND: 52 1131 WEST. AUST. 381 9522 TASMANIA: 31 6533



JAYCAR KITS





Digital Thermometer EA2/82

Ref: EA Feb 1982 Read the temperature in your room (or outside) from 0 degrees C to 100 degrees C in fact to within 0.1 degree C. Fantastic resolution on a bright easyto-read display. INC CASE

Ref: EA March 1982 This kit once again uses the amazing DPM 200 LCD display/driver module (see below). Capable of measuring capacitance from 1pF to 19.99uF it is a must in every workshop or lab.

Kit includes case.



BOTH



500MHz Digital Frequency

Period Meter REF>EA Dec '81 - Feb '82

NOW BACK IN STOCK! The best version of this kit in Australia is now back in stock, Why settle for an inferior kit at the same price as ours?

500MHz option only \$26 extra

50MHz. Version \$119



Tilting Bail to suit ONLY \$4,95

Other people may appear to be selling this kit for less.
But you GET less!!! Exclusive Jaycar features:

"Heavy gauge front panel. Pre-punched, and silkscreened. (NOT Scotcheal)." Low aging rate 10,000 MHz crystal "Quality IC sockets provided (A MUST)

"All metal film resistors used (1% 50ppm) "Thermalloy heatsink for +5V regulator
Beware of advertised units that do not conform to the

original design. They may have inferior performance.

THE BEST QUALITY. VERSION OF THIS PROJECT

AUSTRALIA













DON'T FORGET!! EA AND ETI FROM JAYCAR COST ONLY \$1.00 EACH - BELOW COST!!!

Brilliant 5000 Series Amps-



\$299

SUPERFINISH

The standard 5000 pre-amp is available at \$245 — no more than others but still better.

It is pleasing to see that many, many hundreds of Australians appraciate a quality kit when they see IT. The 5000 MOSFET P.A. and Pre-amp are so good they are attracting international interest. (We will be exporting our first shipment of these to - would you believe an Asian country - as you read this). Many people still can't comprehend their current performance specs make them the BEST amps in the WORLD. WRITE FOR A FREE LEAFLET

Generator Ref: EA April 1982

"Pigeon Pair" companion to the new 500MHz DFM, Low distortion generator of sine, square and triangular waveforms. From below 20Hz to over 160kHz, Inbuilt 4 digit frequency counter in de-luxe Pac-Tec case. Only \$85

JAYCAR EXCLUSIVE - 1% 50ppm metal film resistors used for stability and it's still only \$85!!!



NEW!!! LCD TACHO KIT! ref: EA May 1982

- FITS INTO YOUR DASH-BOARD
- RPM, DWELL DISPLAY



Ref: EA Feb 1982

One of the most popular kits ever produced by Jaycar, Cudlipp chirps back to you when you talk. Talk about frustrating! Great fun to hide in someones desk!!

The Jaycar kit comes exclusively with 8 great big colourful 2 watt carbon resistors that you use as legs

Great fun for only



VOCAL CANCELLET * Ref: EA April 1982

This project enables you to cancel out a singers voice on a record so that you can insert your own. BE A STAR FOR ONLY

SHOP HOURS Mon-Fri 9 to 5.30 Sat 9 to 3

Thurs night to 8pm

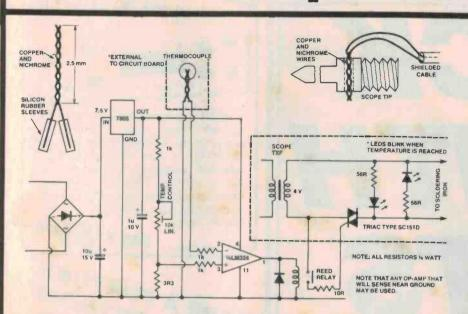
III NEW ADDRESS III

YORK ST SYDNEY 2000 Ph. 2646688 Telex 72293

Mail Orders To: Box K-39 Haymarket 2000

Post and Packing charges \$5-\$9.99 (\$1) \$10-\$24,99 (\$2) \$50-\$99,99 (\$4) \$25-\$49.99 (\$3) \$100 up (\$5,50)

Ideas for Experimenters



Temperature control your Miniscope!

My Miniscope soldering iron had been a good friend for a number of years when I came to the conclusion that a temperature-controlled soldering iron was becoming more and more a necessity and not a luxury.

This necessity, plus my reluctance to part with the above-mentioned iron, led to the following circuit, which transformed it into a five-second, heat-variable, temperature-controlled soldering iron.

A simple, jury-rigged thermocouple provides a sensor. The LM324 op-amp

senses the thermocouple voltage at pin 2 (with the wires used this voltage is about 11 mV at the solder melting point) and compares it to the reference level at pin 3. RV1 allows this voltage to vary between about three and 20 millivolts.

When the thermocouple voltage reaches the trip level, set at the comparator, the output goes low, deenergising the reed relay and thus turning the triac off. At this point the iron tip cools, the thermocouple voltage decreases and the comparator output

IDEA OF THE MONTH

Max J. Sciara Abbotsford NSW

goes high again, thus repeating the cycle.

The thermocouple was constructed by twisting together two short lengths of copper and nichrome wire (the nichrome wire was salvaged from a wirewound resistor).

A 1mm hole is drilled into the Miniscope tip, just before the thread begins, and the twisted pair is inserted into this hole. A firm squeeze with a pair of pliers will complete the job.

The circuit is not at all critical, save for the fact that shielded cable must be used to connect the thermocouple to the circuit board (the thinnest microphone cable will suffice). With a suitable change in divider resistors, the supply voltage may be anything from 4 to 15 V. The voltage regulator is used to stop the voltage from fluctuating as the iron is switched on and off (this happens in my case because I have used a transformer with two windings, one for the iron and one for the controller).

An improvement in temperature regulation would be obtained by using an optocoupler instead of the reed relay, as the former is a much faster device. Further, the thermocouple may be made up from different types of wire as long as a suitable output is obtained at the solder melting point.

*

'IDEA OF THE MONTH' CONTEST

Scope Laboratorles, who manufacture and distribute soldering Irons and accessory tools, have offered to sponsor a contest with a prize to be given away every month for the best item submitted for publication in the 'Ideas for Experimenters' column — one of the most consistently popular features in ETI. Each month we will be giving away a Scope Panavise pc board holder, model 333 — as described in News Digest, p.8, October '81 issue. Selections will be made at the sole discretion of the editorial staff of ETI Magazine. Apart from the prize, worth about \$70, each winner will be paid \$10 for the item published. You must submit original ideas of circuits which have not previously been published. You may send as many entries as you wish.

RULES

This contest is open to all persons normally resident in Australia with the exception of members of the staff of Scope Laboratories, Murray Publishing, Offset Alpine, Australian Consolidated Press and/or associated companies.

Closing date for each issue is the last day of the month. Entries received within seven days of that date will be accepted if postmarked prior to and including the date of the last day of the month.

The winning entry will be judged by the Editor of ETI, whose decision will be final. No correspondence can be entered into regarding the decision.



Winner will be advised by telegram the same day the result is declared. The name of the winner, together with the winning idea will be published in the next cossible issue of ETI

Contestants must enter their names and address where indicated on each entry form. Photostats or clearly written copies will be accepted but if sending copies you must cut out and include with each entry the month and page number from the bottom of the page of the contest. In other words you can send in multiple entries but you will need extra copies of the magazine so that you send an original page number with each entry.

This contest is invalid in states where local laws prohibit

Entrants must sign the declaration on the coupon that they have read the above rules and agree to abide by their conditions

COUPON

"I agree to the above terms and grant Electronics Today International all rights to publish my idea in ETI Magazine or other publications produced by them. I declare that the attached idea is my own original material, that it has not previously been published and that its publication does not violate any other copyright."


* Breach of copyright is now a criminal offence.

Title of idea	
Signature	
Name	
Date	•
Address	•

Cut out and send to: Scope/ETI 'Idea of the Month' Contest, ETI Magazine, 15 Boundary St, Rushcutters Bay NSW 2011.

DICK SMITH KITS





This kit produces sine/triangle and square waves over a frequency range from below 20Hz to over 160KHz! It has four digit LED readout enabling accurate frequency setting. This kit makes an ideal companion for our frequency counter kit (Cat K-3439).

SEE ETI APRIL 82

ONLY \$ 5950



Famous Playmaster





Now Dick Smith offers you these superb speaker kits just right for your needs. All are manufactured to exacting standards of E.A. specifications. All kits include 3 magnificent speakers (woofer, mid-range and tweeter), superbly re-designed cabinets to suit any decor, full instructions, wiring harness with clip on connections (no soldering required). All kit prices are per pair.

8" 3 WAY SYSTEM 200mm SPEAKER KIT Cat C-2046 \$89.50

BOX KIT Cat C-2626 \$82.00

10" 3 WAY SYSTEM 250mm SPEAKER KIT Cat C-2044 \$149.00 BOX KIT Cat C-2624 \$115.00 ONLY \$ 17150

ONLY \$ 264

\$100's less than equivalent pre-built units!

STOCKS LIMITED AT THIS PRICE - SO HURRY!!



SOUND LEVEL METER

This unit will measure noise Inits many forms. Measures levels of less than 20dB to levels greater than 120dB with fast or slow response times. A large VU meter gives easy readings and the meter range is selectable in 9 steps. The kit is mounted in a zippy box and is battery powered. Cat K-3476

35⁵⁰

EASY TO BUILD

We supply everything you will need to assemble the kits, right down to the last nut and bolt. We even include full instructions rewritten by our technical specialists to make construction easy.



LOOK SO GOOD

Imagine how proud you will be when you are able to show a fully assembled kit to your friends and say 'I built it myself!' They look so good your friends will never believe you.

QUALITY COMPONENTS

We only use brand new, prime spec components in our kits. If we do have to make parts substitutions we check these out with the designer of the project first before we make the change.





PERCUSSION SYNTHESIZER

Now we've got rhythm with this percussion synthesizer. Produces the sounds of drums, cymbals, snares and bongos. You can play manually or by total electronic control. By the simple connection of a sequencer you can have automatic rhythm, just right for learning the basics of timing in music. Cat K-3517

ONLY \$ 4 750



Now supplied with Tiger Moth sound 'free of charge' (See ET! March '82)

One of the attractions of the more One of the attractions of the more sophisticated video games is the realistic sound effects that match the action - gunshots, bomb whistles and explosions etc. This kit employs just one IC to do all the hard work. Cat K-3508



BUILD IT YOURSELF FOR UNDER \$100!

The Dick Smith Professional Frequency Counter

*500MHz, 7 digit resolution *with optional pre scaler

A completely new frequency & period counter using the latest IC technology. The low component count makes it a very reliable and easy to build unlt. It will measure frequency to 500MHz (with optional pre scaler) and period both with a 7 dish seasons. with exclusive
DICK SMTH
Simplified circuit
board wiring, step
by step
instructions
quality pre
punched & printed
front panel

500MHz (with optional pre scaler) and p digit resolution.
Features include *Professional design and finish - use high quality instrument case *Easy to build with virtually all wining on PCB's *High accuracy *All switches are integral to the display board and front panel. Based on E.A. design Dec, 81 issue.
Cat K-3439


PRE SCALER

Convert your Cat K-3439 Frequency Counter to 10-500 MHz with this optional pre-scaler, It's a must for Just Cat K-3432

\$29.95



NEW FOR FAMILY FUN REDISCOVER THE CRYSTAL SET WITH THE



DICK SMITH CRYSTAL SET

- ★ No batteries
- ★ Surprisingly good sound
- ★ Foolproof circuits

SEE EA APRIL 82

A most satisfying project that will give you lots of satisfaction. It can pull in a surprising number of broadcast stations and produce good sound when connected to a stereo system. AND it even works during a blackout! Cat K-2650

LOW FUEL **INDICATOR**

Ever been embarrassed by running out of petrol at the wrong time? This easy to assemble kit will help prevent this from happening. Single PCB project with audible and visual alarm.

240V CONTROL

Switch an appliance on for a preset period any time, night or day. Large lighted LCD clock and tough die-cast case combine to give rugged reliability. Cat K-3085

ONLY \$ AQ





HOT CANARY

This great gimmick kit will keep any child, or adult, amused for hours. An electronic bird noise maker that sounds just like a real bird! Cat K-3395

ONLY

PROTECT YOUR LIFE & EQUIPMENT CORE BALANCE RELAY



This could save your life and protect your equipment. The Core Balance Relay electronically detects fault currents and trips a relay which cuts the power. The relay cannot be reset until the fault has been corrected. Portable unit moulded into a tough plastic case and runs off 240V.

Cat K-3315

Multi-function Timer Stopwatch Use as a stopwatch, countdown timer or event timer! Selectable timing rates between 0.01 and 1.0 seconds make

this ideal for sporting events, darkrooms etc. Wiring for the unit for any of seven different functions is possible.

Cat K-3435 ONLY \$ 3950



YOU COULD WIN A MILLION! LOTTO/POOLS

SELECTOR

Push button, with large LED display makes it easy. Supplied with an attractive front label. Good luck! Cat K-3392

LEDS AND LADDERS

Based on the old 'Snakes and Ladders game, we've replaced snakes with LEDS! This kit has been updated with new circuitry and simplified controls so the whole family can enjoy playing.

Complete kit includes front panel sticker and zippy box Cat K-3390

ONLY



DICK SMITH Electronics See our address page for full address details





DSF/A239/PAI

WE'LLGET YOU INTO ELECTRONICS.

ONE WAY ORANOTHE

At International Correspondence Schools, we have at least 15 career courses you can take in electronics and other inter-related fields, like computers and television. These are the fields of the future that you should

progress in now. And they are all ideally suited to home study. And ICS, being the largest institution of its kind in the world, has access to the latest world-wide developments and among the best teachers Australia has to offer. So, if you're interested in one or more of the courses below, mail the coupon to ICS, and we'll send back everything you need to begin a more successful career.

- 1 Basic Electronics course for a sound knowledge of radio theory and the industrial applications of
- 2 Electronic Technician course, with specialist courses in Audio, Hi-Fi; Communications/Broadcasting; Electronic Computer Servicing; Industrial Electronics.
- 3 Electronic Instrumentation and Control Systems course for electronics technicians interested in industrial instrumentation and control.
- 4 Electronic Technology, a program that will fit the ambitious technician for wide variety of jobs.
- 5 Electronics Maintenance for basic principles and electronic theory, followed by a practical section of maintenance procedures and techniques.
- 6 Radio Electronic Telemetry covers electrical and electronic aspects of telemetering. Employment opportunities abound in this very modern field.
- 7 Amateur Radio Operator's Certificate of Proficiency prepares you for the examination



leading to the Certificate of Proficiency issued by the Postal and Telecommunications Department.

- Data Processing, various courses including Electronic Computer Servicing.
- **9 TV Servicing** courses, in black and white, and PAL colour.
- 10 TV Principles course for basic television technology. And TV en-gineering course for complete practical coverage of television engineering.
- 11 Basic Electrical Engineering is especially for those who want to make a start in the industry or want a broad technical knowledge.
- 12 Electrical and Electronic Drafting is designed for ex-perienced draftsmen wishing to enter this specialised field.
- 13 Automobile Electrician gives you the basics of servicing the automobile's electrical system.
- 14 Industrial Electrician course gives comprehensive training on all aspects of the electrician's work.
- 15 Electrical Mechanic course prepares you for external examinations.

Please send me, witho	at cost or obligation, information about the ICS courses in Electronics.	
Mr/Ms		
Address		Phone
Postcode	OccupationAge	Tick here if currently full time student
Write to your nearest I	CS city:	
	International Correspondence Schools Sydney: 400 Pacific Highway, Crows Nest, N.S.W. 2065. Tel: (02) 43 2121. Melbourne: 18-20 Collins Street, Melbourne, VIC. 3000. Tel: (03) 63 7327. Perth: G.P.O. Box D157, Perth, W.A. 6001. Tel: (09) 321 8530. New Zealand: 182 Wakefield Street, Wellington.	0315 Bankcard

ICS 1700ET

ROD IRVING ELECTRONICS

425 HIGH STREET, NORTHCOTE 3070. MELBOURNE. (03) 489-8131 THIS MONTH'S KIT

ETI-670 MICROCOMPUTER KEYBOARD

A simple, easy-to-build microcomputer keyboard that generates standard ASCII codes for the 59-key keyboard, attachable to any computer with a suitable keyboard Input port. P.O.A.





ETI-479 BRIDGING ADAPTOR Turn your Series 5000

Stereo Power Amp Into a monster 300W high performance mono amp! P.O.A.



ETI-499 150W GENERAL PURPOSE MOSFET AMP Here's an amp module for guitar or P.A. work that delivers the goods

— 150W, clean reliable sound, where you want it, when you want it. P.O.A.



EIT-607F PROP AIRCRAFT SOUND EFFECT UNIT Climb in your Sopwith Camel and after the Red Baroni Realistic prop aircraft sound with variable speed from taxi-ing to full climb. P.O.A.

keyboard Input port. P.O.A.	Water Control of the Parket of	- 100		P.O.A.		P.O.A.		
PER PRICE	IET PRICE ET 5	547 3.50 549A 2.90 560 1.90	Telephone Bell Extension Metal Detector	Jne 77 May 77	80LBR12	3.50 SELECTALOTT 2.90 Light Beam Relay		\$27.56 \$13.60
ET 014 4.50 Dual Voltage Power Supply Dec 71 ET 043 2.00 Head or Tails Oct 76	23 EA ET S	61 290	240V Mains Locator Metal Detector	May 80 Mar 80 \$34.80	80 MA4 80 PC4	2.50 2.90 Power Heat Controller	Apr 80 Apr 80	
ET 044 1.90 Two Tone Doorbell Oct 76 ET 047 1.90 Morse Practice Set Dec 76	\$4.50 ET 5	63 3.50	Geiger Counter Nicad Fast Charger Pine & Cable Locator	Apl 80 Jly 80 Apl 80	80PC7 3	2.50 Hee Haw Siren 3.50 Power Saver Induction MTR 2.90 Guitar Fuzz Box	Jun 80 Jul 80	\$10.50
ET 048 1.90 Buzz Board Dec 76 ET 061 2.20 Simple Audio Amp Oct 76	\$3.00 ET 5	666A 2.90 666B 3.90	Pipe & Cable Locator Pipe & Cable Locator	Apl 80 Apl 80	80 G 6	5.90 Musical Tone Generator	Jun 30	419.00
ET 062 2.50 Simple AM Tuner Mar 77 ET 063 2.50 Electronic Bongos Mov 79	\$8.50 ET 5	668 2.90	Core Balance Relay Photo Flash Trigger Infrared Trip Relay TX	Apl 81 \$42.00 Oct 80 \$25.00	80AD12 3	2.90 Voltage Regulator Multi 3.00 Autodim Light Dimmer	Mar 80 Dec 80	
ET 065 2.20 Electronic Siren Dec 79 ET 066 1.90 Temp Alarm Dec 79	25.10	570A 570b	Infrared Trip Relay IX Infrared Trip Relay RX Digital PH Meter	Jan 82 Jan 82	80AW4 4	3.50 Hi Fi Auto Tum Off 4.50 Receiver All Wave	Mar 80 Apr 80 Aug 80	\$48.86
ET 068 2.20 Laid Dice Oct 76 ET 071 2.50 Tape Noise Limiter Jne 79	100 er 5	573 3.50	Universal Timer	Dec 80 \$86.60 Oct 79 TPV 6 \$86.60	80TM8B 80PP7A	5.90 Digital Engine Analyser 2.50 Digital Engine Analyser 5.50 Eprom Programmer	Aug 80 Jul 80	\$72.00
ET 072 1.90 Two Octave Organ Jne 78 ET 083 1.90 Train Controller Dec 79	ET 9	3.50	General Purpose Power Supply Simple Nicad Charger	TPV 6 \$38.50 TPV 6 \$38.50 Jne 80	80PP7B 2	2.50 Eprom Programmer 2.90 Rumble Filter	Jul 80 May 80	914.00
ET 084 2.50 Car Alarm Jan 77 ET 085 1.90 Car over Rev Alarm Oct 79	\$12.00 ET 5		15V Dual Power Supply Marine Gas Alarm	Jne 76 \$8.50	80RM12 2	2.90 Cylon Voice Simulator	Dec 80 Mar 80	\$18.80
ET 130 1.90 Temp/Volts Conveter Feb 76 ET 132 2.90 Experimentar Power Sunaly Feb 77	ET	585R 1.90 585T 1.90	Ultrasonic Receiver Ultrasonic Transmitter	Aug 77 TPV 6 \$16.00 TPV 6 \$8.00	80CH7 6 80RAM12 3	3.50 240 V.A.C. Light Chaster 3.90 Ram Expansion for Dream	Jul 80 Dec 80	
ET 134 2.90 R.M.S. Voltmeter Aug 77 ET 135 2.50 Digital Panel Meter Oct 77	ET	585 3.90 591A	Up/Down Digit Counter	Jly 78	80PA6 80CL4	7.50 Playmaster 300W amp. Module 3.50 Time Controller	Jun 80 Apr 80	30.00 \$63.00
ET 136 2.50 Linear Scale Cap. Meter Mar 78 ET 137A 3.90 Frequency Meter Lcd May 78 ET 137B 3.90 Audio Oscillator May 78	ET ET	591B 596 2.90	Up/Down Digit Counter White Noise Generator	Jly 78 Nov 81 88.00 1	80 TRS 11 81DC2	2.90 TRS 80 Printer Serial In. 2.20 Le Gong Doorbell	Nov 80 Feb 80	\$15.00 \$15.00
ET 137B 3.90 Audio Oscillator May 78 ET 139 1.90 Power Meter May 78 ET 147 3.50 Electronic Dummy Load Oct 80	en en El	598 598 B 2.50	Touch Switch Touch Switch	Feb 81 \$10.00	81 GA3 11	1.50 Oream Tape Controller 1.50 Colour Graphic Analyser	May 81 Mar 81 Aug 81	\$80,00
ET 149 3.50 2 Tone Generator Jul 80	FINE E	599A 2.50 599B 2.50	Infra Red Remote Control TX Infra Red Remote Control	May 80 May 80	81 MP6 2	1.50 Universal Timer and Stopwoh 2.90 Microprocessor Power Sup. 1.50 Infra-Red Relay	Jun 81	***
ET 157 4.50 Crystal Marker Oct 81 ET 158 3.50 Low Ohms Meter Nov 81	120.00 ET	599C 2.90 599D 2.20	Infra Red Remote Control LR Remote Cntrl Power Supply	May 80 May 80	81 IR4B 2	1.50 Infra-Red Relay 2.90 Infra-Red Relay 2.90 RS232 TRS80 System 80 in	Apr 81 Apr 81 Jan 81	\$39,00
ET 159 2.90 10-15V Exp. Scale Voltmeter Dec 81 ET 245 2.90 White Line Follower Nov 77	\$23.00 ET	603 4.90 604 604	Music Synthesizer Sequencer Metronome	Aug 77 Spt 77	81 S1 3 7	7.90 TRS80/System 80 Serial In.	Mar 81	
ET 250 3.50 House Alarm (262) Aug 80 ET 255 2.90 Thermometer Nov 80	E	606 3.90 607A 2.90 507nf 2.90	Electronic Tuning Fork Sound Effects Generator Sound Effectis Generator	Nov 79 Aug 81	81 MC7 2	2.90 Moving Coil Preamp	Jul 81 Feb 81	
ET 256 2.90 Humidity Meter ET 257 2.50 Universal Relay Board May 81	\$12.00 ET	507ml 2.90 507ml 2.90 531-2 7.50	Sound Effects Generator Keyboard Encoder	Aug 81 Aug 81 Api 77	81 DC3A 9	3.50 Digital/Analog Store. Cro. 3.50 Digital/Analog Store. Cro.		3169.00
ET 258 2.50 Mini Drill Speed Controller Jul 81 ET 259a Versatile 'Incremental' Timer Jan 82	E E AM CIT	635 3 90	Train Steam Whistle 7 Slott \$100 Mother Board	Apl 81 May 80	81WS10 2	2.90 Wind Speed Indicator	Oct 81	\$43.56 \$43.56
ET 259b ET 260 2.60 Phote Lamp Flasher Dec 79	ET (637 638A 4.90	Cassette Interface	Jan 78 Jly 78		1.90 Pool/Lotto Selector 1.50 Audio Test Unit Cass Deck	Jun 81 Oct 81	\$24.80
ET 261 2.90 Fog Horn Dec 79 ET 262 2.90 Intercom Dec 79 ET 263 2.90 Signate Fog Times	ET	640 65.00 650 A 4.50	Eprom Programmer Memory Mapped VDU Stac Timer	Nov 78	81 A O 1 O 3	150 Audio Test Unit Cass Deck		\$47.80 \$79.80
ET 263 2.90 Simple Egg Timer Dec 79 ET 264 2.90 Simple Siren Mar 80 ET 316 3.50 Transistor Assisted Ignition May 77	<u> </u>	650B 4.50 650C 4.50	Stac Timer Stac Timer	Nov 78 Nov 78	81 SG9 4	9.50 Musicolour IV 9.20 Led Sandglass	Sep 81	\$79.80 \$22.50
ET 316 3.50 Transistor Assisted Ignition May 77 ET 317 3.50 Car Rev Monitor Jul 77 ET 324 Led Tacho Aug 80	ET	660 19.00 Set (18) To Se	Learners Microcomputer uit ET660	Oct 81 \$96.86	81P19 81C19	Digital Clock Thermometer	Sep 81 Sep 81	\$86.00
ET 325 2.50 Car Auto Electric Probe ET-326 2.50 Exp. Scale Led Voltmeter Spt 80	Cok	our Option Kit to 682 69.00	Versatile Eprom Card	Mar 81 \$116.80	81GA9 3	1.90 Slide Cross Fader 1.90 Photon Torpedo Game		\$20.00 \$23.50
ET 327 2.90 Turry Hazard Indicator Oct 80 ET 328 2.90 Led Oil Temp Meter Jan 81	#22 M ET	708 2.90 713 4.90	Aerial Amp FM Tuner add on	Mar 76 Spt 77	81UC8 81MC7 9	Universal Timer 1.50 Moving Coll Preamp Train Steam Whistle	Aug 81 Jul 81	\$17.50
ET 329 2.50 Exp. Scale Vehicle Ammeter Feb 81 ET 330 3.90 Car Alarm Jul 81	\$10.00 ET	717 4.50 726 3.50	Crosshatch Generator R.F. Amp 70W 6/10 Meter	May 78 Feb 80		Train Steam Whistle 1.90 Bagatelle 1.90 High Impedance DC Voltmir	Jul 81 Jul 81 Feb 81	Q17.00
ET 332 2.90 Electronic Stethoscope Aug 81 ET 333 Reversing Alarm Jan 82	SALON ET	729 730	UHF TV Masthead amp UHF TV Converter	Api 81 \$38.00 May 81 \$37.00	81HB4A 7	2.50 Heart Rate Monitor 2.50 Heart Rate Monitor		\$84.00
ET 363 3.50 ET 417 2.90 Overload Indicator Aug 73	ET	735 3.90	Teletype Modulator UHF to VHF Convertor Video Mod. To Suit 660 Micros	Oct 79 May 81 Spt 81 \$14.86	81 MA4 2 81 RC4A 3	1.50 Touch Sensitive Alarm 1.50 Infra Red Remote Control	Apr 81 Apr 81	
ET 438 Led Level Meter EET 440 8.50 25 Watt Stereo AMP Mar 75	\$11.05 ET	760 2.50 824 2.90 825 5.90	Slot Car Power Supply Slot Car Controller	Dec 81 \$18.86	81 RC4B 2 81 RC4C 2	2.50 Infra Red Remote Control 2.75 Infra Red Remote Control	Apr 81 Apr 81	
ET 445 2.20 General Purpose Preamp Jty 76 ET 446 3.50 Stereo Limiter Jty 76		1501A 2.50	Without Case Negative Ion Generator	Api 81 \$38.00	81SP5 2 810R7 9	2.50 Sound Pressure Meter 2.50 Electronic Organ	May 81 Jly 81	\$37.00 \$30.00
ET 449 2.90 Mike Amplifier May 77 ET 450A 3.50 Bucket Brigade Dec 77	ET1	1501B 2.50 1501C 1.50	Negative ion Generator Negative ion Generator	Api 81 Api 81	81CH12 3 81fm10a 4	.90 Christmas Decoration .90 500 MHZ Digital Freq Mtr.	Dec 81	\$ 5.00 35.00 35.00
ET 450B 3.20 Bucket Brigade Dec 77 ET 452 Guitar Practice Amplifier Jan 80 ET 453 2.90 AMP Class B. Gen Purpose Aol 80	EA	1503 3.90	Battery Charger	Aug 81	81 fmlOb 3	1.50 500 MHZ Digital Freq Mtr.	Dec 81	35.00
ET 453 2.90 AMP Class B. Gen Purpose Apl 80 ET 454 3.50 Fuzz Box Apl 80 ET 455 3.90 Loud Speaker Protector Mar 80	Dre.	am 6800 12.50 am 6802 12.50		\$100.00 \$100.00	82epl 3	.90 Led Bar Graph Display	Dec 81	***
ET 457 2.90 Scratch & Rumble Filter Spt 80 ET 458 4.90 Led Level Meter Jne 81	ter an HED	ver Supply to S X Keypad 19 kg	uit Dream Micro Kit	\$29.56 \$29.56	8Zepi /	.90 Easy to use Eprom Programmer With Plugpac		\$30.00 \$51.50 \$16.00
ET 459A 3.50 FT 466 7.50 300W AMP Module Feb 80	750 150 an 75L	007 3.50 .11 2.50			81 wd12a 2	250 Metronome (Low Current) 250 Wind Direction Indicator 250 Wind Direction Indicator		\$24.50
ET 467 6.90 4 Input Mike Preamp Jly 80 ET470 2.90 60 Watt Amp Module Series 4000 TPV 6	27.80 76E	E04 1.00 PC9 5.50			HORST ELECTI	RONICS		,
ET 471 9.90 Audio Preamo Series 4000 TPV 6	\$45.00 780 \$24.00 780	M8 2.90 25 4.90			HE103	250 Gurtar Phaser Transistor Tester		\$25.00 30.40 \$7.50
ET 473 5.90 Moving Coil Preamp Series 4000 TPV 6 ET 474 2.90 Interface 60W Amp Jan 80	\$54.00 785	V 6 3.50	Photo Timer	Mar 78	HE105 \$2	20 AM Tuner 250 Basic Amplifier 290 EM Barlo Microphone	May 81 May 81	
ET 475 4.90 AM Tuner Spt 80 ET 476 6.90 Series 3000 AMP 25W Stereo Nov 80		NG4 2.90	Pink/White Noise Gen. Low Cost VDU Keyboard	Apr 78 Apr 78	HE107 3	F.M. Radio Microphone Electronic Dice Power Supply	May 81 Jun 81	\$5.95 \$11.95
ET 477 4.90	781	JP10 9.50 3B10 3.90	2650 Extra Ram Bass Filter	Oct 78 Oct 79	HE110 HE110	Umistakabell Ohmeter		20,00
ET 478MB 15.00 Series 5000 Preamp Main Board Oct 81	79F	E11 2.50 C9 3.90	Photo Flash Exposure MTR Pulse Generator	Nov 79	HE112 2	20 Micromixer		\$19,90 \$11,90 \$0.45
ET478MC 3.90 Moving Coil Preamp (5000) Spt 81 ET478MM 3.90 Moving Magnet Preamp (5000) Spt 81 ET478M 3.90 Moving Magnet Preamp (5000) Spt 81	\$18.80 795	SE3 3.90 [111 2.90	Train Model Sound Transistor Assisted Ign	Sep 79 Mar 79 Nov 79 \$34.80 Nov 79	HE117	50 50 House and Car Alarm		\$19.00
ET478SA 2.50 Series 5000 Preamp Switch Brd Oct 81 ET478SB 1.90 Series 5000 Preamp Switch Brd Oct 81 ET478SC 1.90 Series 5000 Preamp Switch Brd Oct 81	79F 79F	PC12 2.90	Experimentors Power Sup. Fan Speed Control	Dec 79	HE123 3	.50 Scratch and Hiss Filter 1.90		\$0.00
ET478SO 1.90 Series 5000 Preamp Switch Brd Oct 81	795 795	SF10 2.50 SF9 2.90	Photo Stave Flash Photo Sound Trigger	Oct 79 Sep 79	HE126 2	250		60.53
ET 480 2.90 50 Watt Amp Module 30 Ap	805	JPS6 2.50 ST10A 3.50	Universal Power Supply Stylus Timer	Jun 79 \$29.56 Oct 80	HE127	Siren		\$3.00
ET 480 2.90 100 Watt Armp Module 30 Ap ET 480PS 2.90 50-100 AMP Module Pwr Supply 30 Ap	801	T10B 250 C12 290	Stylus Timer Bipolar Train Controller Digital Capacitance MTR	Oct 80 Dec 80 \$28.56 Mar 80 \$52.56		Bankcard Mail Orders Weld		
ET481M 2.75 Hi-Power P.A/Guittar Amp Mod. 30 Ap ET481PS 4.90 12V / 100 P.A. Inverter 30 Ap	800	CM3A 4.50 CM3B 2.50 CG6 6.50	Digital Capacitance MTR. T.V. Pattern Generator	Mar 80 Jun 80 Saz.86		Please debit my Bankcard 5	-82/2	
ET 483 3.90 Sound Level Meter Feb 78 ET 484 4.90 Expander Compressor Jly 77	80 T 80 F	TV8 3.90	T.V. Cro Adapter Audio Prescaler	Aug 80 \$29.00 Mar 80		Bankcard No		
ET 485 4.50 Graphic Equaliser Jne 77 ET 486 3.90 Howl Round S* holizer Nov 77	80F 80L	PP3 2.50 LT 2.90	Leds & Ladders	Mar 80 Jul 80 819.50		Expiry Date		
ET 489A 3.50 Audio Spectrum Analyser No2 Apl 78 ET 489B 3.50 Audio Spectrum Analyser No2 Apl 78	80E 80E	B7 2.50 BM10 2.90	Beat Frequency Oscillator Car Battery Monitor	Jul 80 Oct 80 28,56		Name		100
ET 496 Series 4000-1 Speaker Kit Feb 80 ET 528 2.90 Intruder Alarm Jan 75	805	SA10 9.90 OC10 6.50	Stereo Amp. Mosfet Digital Storage Cro Ad Guitar Ampliner	Jan 81 \$100.00 Nov 80 \$75.00				
ET 539 2.90 Touch Switch Mar 76 ET 541 2.90 Train Controller May 76	800	BA12 6.50 HLA5 2.90	Guitar Amplifier Car Headlight Alarm	Dec 80 May 80		Signature		

Shoparound

THIS PAGE is to assist readers in the continual search for components, kits and printed circuit boards for ETI projects. If you are looking for a particular component or project — check with our advertisers if it is not mentioned here.

ETI-645 Turtle Robot

As notified last month, a complete kit of parts for this project is being offered at a special introductory price by Flexible Systems, and ETI is acting as a clearing house for orders and despatching kits; see page 33 for further details. You can call into our Sydney or Melbourne offices during business hours to see a Tasman Turtle and purchase kits. In Sydney, you'll find us at:

4th Floor, 15 Boundary St, Rushcutters Bay

In Melbourne, at:

22nd Floor, 150 Lonsdale St,

Melbourne.

Note that 'Tasman Turtle' is a registered trademark of Flexible Systems.

ETI-670 Keyboard

Complete kits will be stocked by several suppliers — try All Electronic Components and Rod Irving Electronics in Melbourne and Electronic Agencies in Sydney. Both firms can supply by mail order if you wish.

For those not following our assembly, the keyboard may be obtained separately through the above-mentioned suppliers or direct from Amtex Electronics, P.O. Box 285, Chatswood NSW 2067, (02)411-1323.


ETI-469 Percussion synth.

Altronics, Jaycar, Electronic Agencies, All Electronic Components, Dick Smith Electronics and Rod Irving Electronics are all stocking this project, featured last month, in kit form. There's not much need to shop around for this one!

Sundays

Jaycar advise that they no longer open on Sundays. Dick Smith's Auburn store and Electronic Agencies' Concord store ceased Sunday trading some months

In general, Sunday trading has had the kibosh put on it in NSW by pressure on the Government from the Shop, Distributive and Allied Employees union since a wide range of stores commenced Sunday trading last year, and the State Government has warned stores they will be fined if they trade in contravention of the state laws on Sunday trading. The situation is apparently under review. One hopes that, for the fostering of the community's electronic geniuses, Sunday trading returns in the future.



INEXPENSIVE KIT STEREO AMP.

Pre-Pak Electronics are offering this modular stereo amplifier kit with a power amp specified at 120 W per channel RMS! The complete kit comprises two power amps, a tone control module, a phono preamp module, a mic preamp module, a speaker protector and a power supply (regulators) module — seven in all. The kit comes complete with circuits and suggested wiring and layout details. To power it all you need to add a transformer delivering 44-0-44 Vac at 5 A and 8 Vac at 300 mA, plus a bridge rectifier and two 10 000u/65 V filter caps. The modules are well made, each board being solder masked on the copper side and silk-screened on the component side. The tone controls usefully include detents so you get 'step' control. The complete kit costs \$125 (\$5 p&p). Modules can be bought separately. Contact Pre-Pak Electronics, P.O. Box 43, Croydon NSW 2132, or stores at 1A West St, Lewisham and 1190 Canterbury Rd, Punchbowi.


top

TOYO

PRECISION EQUIPMENT FOR THE ELECTRONICS INDUSTRY

The TOYO mini drills and lathe offer a high level of accuracy comparable with larger machine tools.

The MINI LATHE (as illus) is fitted with a 240 volt motor, speed range from 250-3000 rpm. It has a swing of 100mm and is 250mm between centres. Welghs 15kg.



Accessories available
*Prices & Tax

The MINI DRILL comes in two models, MINI DRILL I, a standard speed drill offering 6 speeds from 850-3100 rpm, with a 6.5mm drilling capacity. Weight 5.4kg, ideal for model makers, instrument and repairers, etc. The high speed MINI DRILL IH has 2 speeds 8,000 + 12,000 rpm with a drilling capacity from No. 80 to 6.5mm and weighs 5.4kg, is suited for drilling printed circuit boards etc.

A machine vice is included with both models.


Mini Drill I \$150 Mini Drill IH \$150

For brochures, prices and information contact

MELBOURNE MACHINERY CO. (SALES) PTY LTD 51 Queensbridge St, South Melbourne, Vic (03) 61 2911.

UCTS * NEW PRODI

64K STATIC RAM BOARDS




S100 and \$\$50 buses both boards are only \$425.00 each ASSEMBLED AND TESTED (\$379 tax exempt).

NEW VDU & KEYBOARD CASE

Room for CPU Boards, power supply, two four inch Drives. Monitor and Detachable Keyboard Case.



\$239 + Tax



TERMINALS NOW AVAILABLE

Green Phosporous Intelligent terminals from only \$1099 + Tax.

68PDC04

Processor and Disc Controller Card.

 Accepts Motorola 6802 and 6809 microprocessors Monitor available
 Single 2716 (+5V) or 2732 EPROM for

each microprocessor • 1k scratchpad RAM • Extended addressing range • Software/Hardware trace facility • Full RS232 with handshaking • Parallel port with control lines

 Single/Double density, 5¼/8 inch, Single/Double sided Floppy Disc Controller interface
 Motorola Exorciser Bus compatible. ONLY \$95. A&T \$495 + Tax

68GPB03

The ultimate in microprocessor 1/0.



 16 channel ADC (with 12 bit resolution).
 2 channel DAC (with 8 bit resolution).
 32 bit programmable I/O (2 x MC6821).
 6 programmable timers (2 x MC6840).
 2 serial synchronous/asynchronous interfaces. • Hardware and software programmed baud rate generation. • High quality double-sided PCB.

Motorola Exorciser Bus and outline compatible. Occupies only 32 consecutive bytes.

68MB02

Two boards in one

• 16K RAM (2114) expandable in 1K increments. • 16K EPROM (2716, plus 5V) expandable in 2K increments. • Two 8K RAM blocks selectable in 8K increments. • Two 8K EPROM blocks selectable in 8K increments. • High quality doublesided PCB. Motorola Exorciser Bus and outline compatible. Motorola Exorciser Bus compatible.

SPECIAL ONLY \$60*

*All prices add 17.5% S/T (if applicable) and subject to change without notice. P&P \$2

*NEW PRODUCTS,



NEW SINGLE **BOARD COMPUTER**

We call this our "Little Big Boards" after the fantastic success of our first "Big Boards".

ALL THIS FOR ONLY \$749 + Tax

Major breakthrough in the field of single board Micro Com-

Series 6000 single board Micro has the following features: Dimensions: 4.5" x 8.025" (will fit in S.T.D. Bus card frame), C.P.U.: Z80 A (4MHz).

R.A.M.: 65536 bytes.

Disk Controller: Will support up to 4, 8" or 5.25" double or single sided, double or single density floppy disk drives with a 50 way cable connector on board.

Input/Output Ports: 2 RS232C bidirectional ports.

Bus Structure: Full S.T.D. bus configuration that will permit off board D.M.A., up to 56K of additional R.A.M., the capacity to have another C.P.U. control the Pulsar C.P.U. and the facility to access many other S.T.D. cards now in production.

Real Time Clock: Battery backed up real time clock which features leap years, 12 or 24 hours format and a 99 year calen-

SINGLE & DUAL POWER SUPPLY CASES

With and without disk drives now available. 1.2 MP151 Drives in dual case with power supply and cable for SYSTEM 80 \$659 + Tax. 2. Other drives can be

fitted to these cases so please enquire about disk expansion for your computer.



INCREDIBLE SEMI-CONDUCTOR **PRICES**

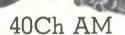
	1.9	10-25	25 plus
2114	1.70	1.60	1.30
1116	1.70	1.50	1.30
2708	3.90	3.80	3.50
2716	4.00	3.90	3.60
2732	7.50	6.90	6.00
1164	10.00	3.00	9.00
3725	9.00	8.00	7.00
116	9.00	8.00	7.00
3U480	3.00	2.80	2.50
BU126	1.80	1.50	1.25

Plus Sales Tax.

MORTHCOTE VI

A 25 HIGH 1923. NORTH OCE ON A COOK OF THE William Burchise sto.

DICK'S DIRECT



Don't take chances in buying CB radio buy your CB from Dick Smith, Australia's CB expert!

The superb Stalker VIII CB features the new legal 40 channels, complete with microphone and mounting bracket.

Large LED-channel readout, easy to use and has maximum legal output.

4.

FANTASTIC VALUE!

3.

2.

1.

DOC Approval No. 249 A001

\$149.00

Cat. D-1447

NOW ONLY

Cat. D-4415

1. 27MHz Gutter Grip

Simply clips onto the rain autter of any vehicle. Features no hole installation and can be installed or removed without tools. Antenna has centre loading coil and ample coar is supplied.

Cat. D.4411

2. 27MHz Magnet Base

Centre loaded stainless steel construction with heavy magnetic base. I6 feet of coar supplied, complete with PL259 plug. Ideal for 'instant' mobile use.

3. 1/4 Wave Whips \$1550

Your choice of stainless steel or fibre Cat. D-4416 glass. Each is approx. 2.75m long, ideal for marine or CB use.

4. 'Rubber Duck'

Indestructable and very flex-ible, perfect for handheld sets. Only 300mm long, great replacement antennal Cat. D-4629

\$850 ONLY

Cat. D-1710

NOW FULLY APPROVED

40Ch AM/SSB UNDER \$250! That's the

DICK SMITH HORNET


This unit is the latest in 40 channel CB output on SSB, this set meets the high DOC standard RB249A. Frequency range is 26.965MHz to 27.405MHz and accessories include DC power cable with built-in fuse and microphone clip.

DOC Approval No. 249A006

TOP VALUE HAND HELD

For the weekend boatmen who don't want the more expensive full power trans-ceivers, but who still need that reassurance of having a safety transceiver on board. Three channels available, one fitted with 27.620MHz, the others left blank for your own choices. Crystals are reasonably priced and easy to fit. This set takes 8 'AA' pencell batteries.

GREAT VALUE!



FULL RANGE OF ACCESSORIES AT LOW DICK SMITH PRICES!

DICK SMITH Electronics

See our Address Page for address details







COMPLETE WITH BASIC MANUAL, LEADS, ONLY \$199

16K-BYTE 150

Higher specification, lower price — how's it done?

Quite simply, by design. The ZX80 reduced the chips in a working computer from 40 or so, to 21. The ZX81 reduces the 21 to 4!

The secret lies in a totally new master chip. Designed by Sinclair and custom-built in Britain, this unique chip replaces 18 chips from the ZX80!

The ZX81 comes complete with all leads to connect to your TV (colour or black and white) and cassette recorder.

New, improved specification

- Z80 a microprocessor new faster version of the famous Z80 chip, widely recognised as the best ever made.
- Unique 'one-touch' key word entry: the ZX81 eliminates a great deal of tiresome typing. Key words (RUN, LIST, PRINT, etc.) have their own single-key entry.
- Unique syntax-check and report codes identify programming errors immediately.
- Full range of mathematical and scientific functions accurate to eight decimal places.

- Graph-drawing and animated-display facilities.
- Multi-dimensional string and numerical arrays.
- Up to 26 FOR/NEXT loops.
- Randomise function useful for games as well as serious applications.
- Cassette LOAD and SAVE with named programs.
- 1K-byte RAM expandable to 16K bytes with Sinclair RAM pack.
- Able to drive the new Sinclair printer (not available yet — but coming soon)!
- Advanced 4-chip design, microprocessor, ROM, RAM, plus master chip — unique, custom-built chip replacing 18 ZX80 chips.

ZX Software Cassettes

Send for free catalogue of Games, Business, Educational, Junior Education. Encl. S.A.E.

FREE New Basic ZX81 Manual

QUANTITY	ITEM	ITEM PRICE	TOTAL
	Ready assembled ZX81 Sinclair Personal Computer including leads, BASIC manual, excluding mains adaptor.	\$199	
	16K-BYTE RAM pack (optional extra)	\$150	
	1.2 Amp Adaptor	\$ 17.50	
	ZX Printer	\$190	
enclose chequ	ue/Bankcard/Diners Club/Amex	Total	

QUEENSLAND: Myer (all branches); Bundaberg — Datacom; Taringa — Software 80; Rockhampton — Purely Electronics Pty. Ltd.; Townsville — Scott's Audio-Optical.

ACT: Fyshwick — Steve's Communication Centre. TASMANIA: Hobart — J. Walsh and Sons Pty. Ltd.; Launceston — Birchalls; Hobart — Quantum Computers.

VICTORIA: Myer; Prahran — The Logic Shop; West Melbourne — Radio Parts Group; Northcote — Rod Irving Electronics; Bendigo — Minit Computer Service; Mildura — C. & G. Computers Pty. Ltd.; South Melbourne — B.B.J. Computer Shop Pty. Ltd.; Croydon — Mindbenders of Croydon; Melbourne — Strachan Office Supplies; Melbourne — Computerland.

WESTERN AUSTRALIA: Perth — Microbase. SOUTH AUSTRALIA: Myer (Adelaide store); Adelaide — Acuis Australasia Pty. Ltd.; Mt. Gambier — Omni Computing.

WESTERN AUSTRALIA: Perth — Microbase. SOUTH AUSTRALIA: Myer (Adelaide store); Adelaide — Acuis Australasia Pty. Ltd.; Mt. Gambier — Omni Computing.

NEW SOUTH WALES: Albury — Minit Computer Service; Crows Nest — B.B.J. Computer Shop Pty. Ltd.; Sydney — David Reid Electronics Pty. Ltd.; Sydney — Computer Store; Crows Nest — B.B.J. Computer Shop Pty. Ltd.; Sydney — David Reid Electronics Pty. Ltd.; Sydney — Computer Wave Pty. Ltd.; Parramatta — Trinity Computing; Sydney — CISA Microcomputers Pty. Ltd.; Hustrille — Direct Computer Sales; Dick Smith Electronics (all stores); North Sydney — Computer Gallerie; Gulldford — A.E.D. Microcomputer Products; Neutral Bay — Computers Gaiore; Broken Hill — Paul Derez Radio TV Services; Wollongong — L. & B. Television Service Pty. Ltd.; Armidale — Micla Sales & Service; Chatswood — Computerland Chatswood; Tamworth — L.S.T. Electronics; Penrith — Acorn Electronics.



60 WATT HORN TWEETERS

NOVIK' tweeters 4-20KHz with X'over capacitor





CASSETTES C90 HIGH QUALITY, LOW NOISE 2 FOR ST 05305

LAST MINUTE SPECIALS

Telescopic AERIALS TV'e

s1.95 170 to 875mm POPILLAR TYPE Pack of 10 \$ 16

AUDIO REFLEX EXPANDER/COM-PRESSOR FOR DYNAMIC HI-FI SOUND, was \$129 now... \$79 EXPO DIGITAL AM/FM RADIO/ AUTO REVERSE CASSETTE CAR STEREO, was \$199 now. \$169 VIDEO RECORDER HEAD-CLEAN-ER CARTRIDGES, BETA...\$14 AND ALSO VHS......\$16EA LARGE RANGE OF MULTI-PIN VIDEO PLUGS, SOCKETS AND CONNECTING CABLES IN STOCK NEW WIRELESS MICROPHONE WITH RECEIVER (49.36MHz), CRYSTAL CONTROLLED, HIGH SENSITIVITY 30-18KHz RESPON-SE, 9V BATT ONLY....\$49.50

OFF!

FY-COMPUTE 5 INCH 115v

\$8

FOR PROFESSI

12 CHAN. STEREO

BOCKER SWITCHES C MAINS ON-OFF

SPDT ROCKER 3 POLE SWITCH 10 20coffor S

MAINS ON-OFF PADDLE SWITCH 125V 6AMP 5 0c

POWER MICONDO 25D320 BU126 \$1.85 SD19210 40 10A 70H NPN 0.50 BC204 (BC557) .5¢ 2N3054 0.50

R.R.P \$699 Philips TRIPLERS COLOUR IV \$9 BEST QUALITY STEMENS/VARO

s used in Pye, Philips, Kriesler and aost German colour TV's.



5 Pin DIN - 5 Pin DIN LEAD \$2.25 LONG 1.3M Man -

PCB'S From AMA, these new circuit boards

(25C1014, 25C711, 25A673, 25A678, 25C820), 10 diodes, caps, resistors, trispots, etc. GRIAT VALUE MERE]

Push-Button TUNER BOARDS

Comprises 2 boards, one has 8xDPD push-button switches, similar to EACH Isostat - the other has 8x100K multi-turn trimpots with 3 positi band-change switches. LID. QTY

AUTO REVERSE

diFifor Cars

- Maria

AM/FM STEREO CASSETTE \$139

This 15 watt/channel (in 4 ohms) AM/FM

ADJUSTABLE SHAFTS!

SPECIFICATIONS

-46dB/1K ohms INPUTS: Mic. -22dB/16K ohms -52dB/50K ohms stereo Phono 2mV sensitivity 1KHz -2OdB/5OK ohms Effect Return

OUTPUTS: L & R
Effect Send OdB/10K ohms Ffect Send OdB/2K ohms
F/B Out OdB/2K ohms
Headphone +10dB/600 ohms stereo

Rass +15dB -15dB FOUAL TRATION -(Each Channel) Treble +15dB, -15dB

(Master) Bass +12d8, -12dB Middle +10d8, -10dB Treble +12dB, -12dB

speaker

systems

15 W

8 inch

2 WAY

CONTROLS: Channel Faders 60mm slider
Master Fader 60mm slider
F/B volume Control rotary
F/B Master Level rotary
Effect Send rotary
Effect Return rotary Phono rotary Headphone rotary

SIZE: 620W x 356D x 105H milimeters CARRYING CASE INCLUDED: Attractive black vinyl-covered timber case free!

FREIGHT FREE FOR THE FIRST 20 CUSTOMERS!

FM MIKE Dual purpose, wire-less or conventional mike with lead! Omni-directional. with electret

ENEWS etone



SPECIALLY MADE FOR HI-FI WOOFERS SPECIALLY MADE FOR HI-FI WODERS 8" 60 WATTS 35Hz-4KHz...\$32.20EA 12" 80 WATTS 30Hz-4KHz...\$37.00EA 12" 100 WATTS 30Hz-4KHz..\$47.95EA Free plans and specifications of cabinets and crossovers, tweeters, and mid-ranges.

CORAL **Speakers**

IN DO-IT-YOURSELF KIT FORM WITH INSTRUCTIONS

85A-1 8" 3-WAY 35 WATTS 70-20KHZ

8SA-1 8" 3-WAY 35 WAIIS /U-ZUAMZ 3 speakers, 8 ohms.....\$68.00pr 10SA-1 10" 3-WAY 50 WAITS 40-20KHZ 3 speakers. 8 ohms....\$105.00pr 12SA-1 12" 3-WAY 60 WAITS 30-20KHZ 4 speakers, 8 ohms....\$149.00pr

FREE INNERSOND FOR THIS MONTH ONLY!

inis is watt/channel tin 4 unums for a Stereo Radio/Cassette mounts in-dash and features AUTO-REVERSE and fast forward and rewind controls. Usually \$179. INTERCOMS FROM SAVE \$\$\$ \$13.90

2 STATION, 9v batt. \$15.50 \$13.90 3 STATION, 9v batt. \$27.50 \$22.90 4 STATION, 9v batt. \$23.50 \$27.90 FM WIRELESS 240

up to 4 STATIONS, \$69

SONY B/W VIDEO RECORDER

at bargain prices!

Famous maker HI-FI SPEAKERS, slightly shop-soiled bu otherwism Al, as used on \$400-\$500 hi-fi systems. We were selling these at \$79 PR, but now we need tha

warehouse space, so, out they gof Overall size 680x 795x230ss deep, weight 20 Kgs. Do not include P/P, send "FREIGHT TO PAY" by road or rall.

PRE-OWNED, GOOD COND TESTED, WORK OK! STANDARD FORMAT 5" TAPE INCLUDED on't wiss this chancel only Onn't miss this chance! only to available. All 1107, but
2407 to 1107 transformer INCLUDED!
Little used by large company. Ideal for editing, school use, sport, industrial or commercial applications, etc. Sent freight-on, \$595

(130mm) 6.5 MHz by Goodwill 0 0 . * ALL NEW

* SOLID STATE

* NIGH SENSITIVITY

* COMPACT AND RELIABLE SAVE \$10.00 Retrace blanking: gives a much clearer display 249 * Refrace blanking: gives a much clearer display - Lower threshold triggering: leas than 14 division at SMHz

DEFLECT. - 10sV/Oiv Sharper focus - especially RIZ DEFLECT. -500aV/Div @ Fibreglass pcb E - 10Hz-10UKHZ
SYNCHRONIZATION

O AND A USEABLE RESPONSE
TO BEYOND 6.5MHz 14 DAY TEST & PROVE, MONEY REFUNDED!

UNIVERSAL VIDEO MONITOR

17" Black and White TV ca 12" Black and White I'v Can be changed at the flick of a switch to a high pesolution VIDEO ROWITOR For use with wost computers. Operates on 12" OC/2409 R for portable use. Usually \$149 \$100 KAYE \$70 AT THIS SPECIAL PRICE!

Jackpot 100's No 4 OVER 160 116 SOLD \$15 Last few avail new!

* Power Transformers



Bulk purchase of new, best quality MAINS TRANSFORMERS used in H and K chassis AMA-Thorn colour IV sets.

Chasis AMA-Ihorn colour IV sets.

H Prisary: 0,120V,125V plus 0,120,
125V for 240V, 250V operation.

PLUS K Prisary: 0,120V 1 Asp .6V 1 Asp
PLUS K Prisary: 0,120V 1 Asp .6V 1 Asp
\$2 K Secondary: 0,105V 1,3 Asp plus 6V
EXTRA 0,9 Asp plus 12V 0.25 Asp.
POST. LAST FEW AVAILABLE!

NEW PACK AND POST CHARGES: BASIC \$2,00 PLUS 5% OF ORDER VALUE. We still subsidise many of the orders, as over 500gm postal charges are \$3.60 to some states, up to \$6.60 over 10kg. We believe this is a fairer system for all

EDGECONNECTOR 0.1°inch 35 Way

LAST FEW Pye O.1" pitch PCB edge Connectors with 70 Gold-plated price | 807 10-\$3.90em, 100-\$3.50

23 WAY EDGE 0.1 INCH CONNECTOR GOLD-PLATED CONNECTOR

G.I.S. ELECTRONICS

1190 CANTERBURY RD, PUNCHBOWL 2196
NEAR ROSELANDS SHOPPING CENTRE

LEWISHAM NSW

569-9797

750-2651

The time-saver

Philips new PM 3207 oscilloscope will make you think twice about how you're spending your measuring time.

This compact unit has time saving measuring features galore.

Big, easy to read screen. High 5 mV sensitivity on both channels. Auto triggering. Add, B invert, and triggering from A or B channel. TV triggering and double insulation.

Plus a 15 MHz bandwidth which will enable you to load it up with all kinds of different jobs to do.

Add Philips' robustness, reliability and quality components to this list and there's only one more question to ask.

Fine. What about price? Much less than you expect.

Our brochure will open your mind as to how the PM 3207 can save time and money for you.

It's titled "Just ten minutes of your

If you can spare a few minutes now to write or ring Philips, you'll see it on your desk soon.

For more details contact: Philips Electronic Systems -Scientific & Industrial Equipment. P.O. Box 119, North Ryde, NSW 2113 or phone Sydney 888 8222 Melbourne 690 6366 Adelaide 223-4022 Perth 277 4199 Brisbane Wellington NZ 859 859

1383 equiv = 1211 - 40c.



Test & Measuring Instruments

New from Philips: PM 3207

PHILIPS

AHEARNSI 19

ULTRA SENSITIVE

12 BAND COMMUNICATIONS RECEIVER

OFFERING TRUE WORLD-WIDE LISTENING COVERAGE!

NEW-MARK NR82FI

- 12 BANDS LW/MW/4-SW/5-VHF/UHF WITH DIGITAL

12 BANDS LW/MW/4-SW/5-VHF/UHF WITH DIGITAL FREQUENCY COUNTER
FREQUENCY COVERAGE 145 KHZ TO 479 MHZ
3 WAY POWER AC/BATTERY/CAR BATTERY

8 MICROVOLT SENSITIVITY ON VHF BANDS
CONTROLS FOR SQUELCH, RF GAIN, BFO ANTENNA ADJUSTMENT NARROW/WIDE SENSITIVITY, BASS, TREBLE & DIRECT TAPING FACILITY THROUGH DIN SOCKET. DIMENSIONS 452 x 288 x 130 (WHD) mm.

RPG

RADIO PARTS GROUP

MELBOURNE AUSTRALIA 562 Spencer St., West Melb. 3003 (03) 329 7888 1103 Dandenong Rd., E. Melvem (03) 211 8122



BARGAIN COMPONENT PARTS

HERE'S JUST A FEW-IC LINEAR

555

22¢ ea 22¢ ea 741

Full Range of Electronic Components

All above add 17.5% tax

TRANSISTORS

59¢ ea 2N3055 2N3054 90¢ ea \$1.89 ea BU126

Prompt Mail Order Service

BC107 thru to BC559 10¢ ea

TRIACS

SC141D .69¢ ea Order Ser SC250-D (STUD TYPE) \$3.99 ea

Prompt Mail Order Service

All above add 30% tax

FUSES

.9¢ each any TYPE or VALUE

SWITCHES SPECIAL BOX OF 10 ASSORTED SWITCHES INCLUDES FLUSH MOUNT, ILLUMINATED, PUSH-PULL TYPE, MINIATURE, ETC.

BARGAIN \$8.50 the lot.

I.C. SOCKETS

15¢ each **16 PIN** 17¢ each **24 PIN** 19¢ each 28 PIN

MEMORY

\$1.25 \$1.25 2114 RAM 4116 RAM \$8.90 6116 RAM (new one) 2708 **EPROM** \$1.99 **2716 EPROM** \$3.60 **2532 EPROM** \$6.90 \$6.90 **2732 EPROM** \$14.90 **2764 EPROM** All above add 17.5% tax

ALL THESE INCLUDE TAX

ELECTRIC TEST

\$1.00

SCREWDRIVERS CRIMPER SET

\$1.95 includes tool and fittings

WELLER SOLDERING STATIONS

\$58.95 (Temperature controlled) includes free delivery in Australia

COMMODORE VIC-20

\$398 COMPUTER 5K RAM FULL COLOR, FULL AUDIO BIG RANGE OF GAME CASSETTES

AVAILABLE FROM \$12.00 PROGRAM RECORDER \$98.00

Price includes free delivery in Australia

COMMODORE PET

4016 16K 12" GREEN SCREEN \$999.00 **OR INCREASE TO 32K \$169.00**

ATARI 400 Computer \$630

ATARI 800 Computer \$1140

1-4 Naomi St., Victoria, 3630 P.O. Box 377, Shepparton, 3630 Ph. (058) 21 0240, 21 7155



Dear Sir.

Thank you for ETI-825. The idea is fantastic; only one problem - the cost of making four of them for the eight-lane circuit I'm building looks a bit expensive! Mind you, it's peanuts compared with the cost of 100 metres of track.

The only extra I need now is the ultimate competitor, computer-controlled drivers for the other seven lanes. It wouldn't be too difficult to do, just have the computer monitor the supply voltage through each corner over a number of runs, evaluate the maximum permissible speed for each corner, and reproduce the effect each lap. I'm sure your whiz programmers could do that.

Anyway, when you figure it all out jot it down, print it up in the next issue and I'll be the first to use it!

Jim Wood Kingsford NSW

We're one jump ahead of you! An associate of Jonathan Scott has pressed an Apple into service to race one lane of a four-lane track on a Scalextric set (the one on December's cover!). They're still trying to work out how to beat the goddamn computer without actually cheating . . . so it might be some time before you see anything in print! (It's a sight to behold, I tell you . . . grown men down on their elbows and knees amongst a great snake of slot car track, the computer in the corner silently guiding this little plastic and metal racecar replica around the equivalent speeds track at 300-400 kph, while these 'grown men' shout encouragement and invective and go alternately red and white in the face . . .).

Dear Sir.

After using the excellent ETI-1500 Super Metal Detector for some months, I have noticed that when in VLF mode the tuning tends to wander quite noticeably when the batteries are aged but still test OK. With fresh batteries the wander is still there but not as pronounced.

Regardless of battery state the +10 V rail is low, i.e. +8.2 to +8.5 V when ZD1 is 5V1 not 5V6.

Basic Ohm's law indicates that resistor R53 should have about 300 uA through it, whereas the zener needs at least 2 to 3 mA to work correctly. Consequently the regulator cannot possibly work correctly.

suggest that R53 be changed to 2k2

to keep the zener current low to prolong battery life.

When R53 is altered the +10 V rail goes to $\pm 10 \text{ V} \pm 0.3 \text{ V}$ and the tuning becomes very stable, as it should be.

Peter Burbidge Chirnside Park Vic.

Many thanks for the suggestion; we have passed it on to readers experiencing problems similar to yours and this note should spread the word more widely.

Dear Sir.

I have just completed testing the ETI-1500 metal detector, and I am pleased to say that it performs as well if not better than all the over-priced commercial units that I have used.

But I did encounter one problem which may be of interest to you. My detector responded the reverse to what would be expected, the meter pointer moving to the left when aluminium was brought near the head, the ground control also being ineffective. Changing the polarity of the receive coil and transmit coil resulted in a very insensitive detector. Further investigation revealed the receive signal to be 180 degrees out of phase. This was corrected by making IC4b non-inverting, connecting pin 5 to 'L', and pin 6 to +5 V. The detector now works very well and is an excellent project.

R.J. Lovel Ararat Vic.

Dear Sir.

I am a beginner to electronics, having gained interest only six to eight months ago. Originally I was scared to death to even think about transistors, ICs and such, but eventually I took the plunge, bought several books (ETI publications are prominent) and eventually some bits and pieces, and found it not so scary at all! And enjoyable to boot.

I don't think I will ever become an electronics engineer or such, but I have managed to construct one or two kits that seem to work as intended.

Living in Elliston on Eyre Peninsula in South Australia, the quest for parts is quite a nightmare, with long delays and high costs with local dealers. Thank heaven for mail order firms in Sydney! They are very cheap and, considering the distance, are quite quick to deliver the goods, about seven to nine working days

If this sounds bad just consider the example of three transistors purchased in Port Lincoln only 160 km away, which cost \$3.80. From a Sydney firm they cost only \$1.38 and \$1.00 postage — only \$2.38 from by far further away! Lucky city dwellers don't even have to pay postage!

Thank you for your valuable space for this item and keep up the good work in the best electronics magazine printed. Finally I would like to urge all others who are like I was, scared, to give it a go, and I hope they get as much fun and enjoyment out of electronics as I have. I wish them every success.

D, Hallett Elliston SA

Dear Roger,

Your article on the Sound Bender suggests some possible relief for those persons with severe auditory impairment of a type that is an increasing percentage of cases. I enclose audiograms of two such cases as an example. As can be seen, these people have no measurable hearing above 1 kHz, and this eliminates the most important part of the speech range.

The question raised is, therefore, can the XR2206 IC be used to transpose the band of 1-2 kHz down to 0-1 kHz so that this 'cueing' information can be added to the existing range up to 1 kHz to improve speech discrimination?

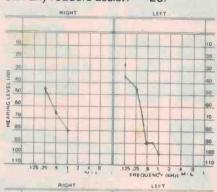
Apparently transposing low frequencies has many problems; the lowest transposed are the range 4-8 kHz. However, little speech information resides therein.

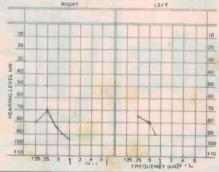
Our next step is to build Figures 4 and 5 (Feb. issue, p.40) with some additional circuitry, for which we need a very sharp cut-off filter above 1 kHz

Are there any other similar ICs suitable for this type of work, or any advice you could give? Design is not really one of our fortes. Perhaps some of your readers are affected by this type of problem.

David Pither Audigene Pty Ltd Suite 501, Manchester Unity Building 220 Collins St, Melbourne.

Can any readers assist? — Ed.





POSITION VACANT (MELBOURNE)

SALES ENGINEER ELECTRONICS

Coltronics Trading Company, a major supplier of automatic test instruments, repair and process control equipment, has been established since 1971.

Our company expansion necessitates the appointment of a Technical Sales Engineer to cover Victoria for a wide range of prestigious Instrumentation and systems, offering an exciting and challenging career in technical sales.

Your technical qualifications must be sufficient for you to liaise with customers at engineering level and to negotiate the sale of State-of-the-art electronic test instruments and/or processor-based systems.

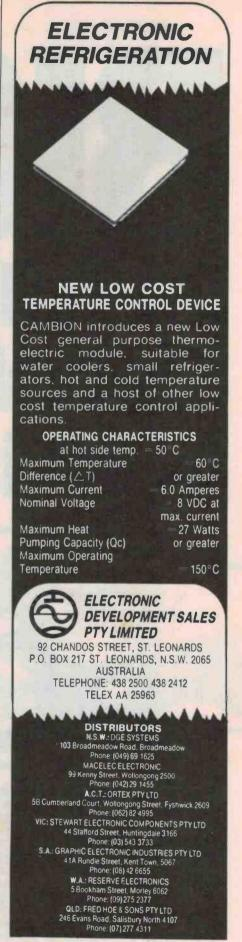
You may already be experienced in technical sales or perhaps you have a technical background and a real desire to succeed in commerce. Either way, we would like to hear from you.

All applications must include a personal profile which will be treated confidentially.

An attractive salary and conditions are negotlable with this position.

Phone or write to:
The Technical Sales Manager

COLTRONICS TRADING COMPANY 8 GIPPS ROAD, GREYSTANES. N.S.W. 2145. Phone: (02) 636 7211 636 7111





A discriminating detector under

\$250!

That's the brilliant TECHNA

PANTASTIC VALUE AT ONLY

This is the ideal unit to throw in the boot of the car when you go away for a weekend or on holiday. What better way to pay for that holiday than to find a hidden cache of treasure or a gleaming nugget of gold. It so easy to use the whole family can join in AND it discriminates between rubbish and treasure!

Cat Y-1066.

METAL DETECTING

This fantastic book covers all aspects of treasure hunting using metal detectors. Techniques in finding coins, bottles and other items are covered in detail. Hundreds of diagrams and photographs.

Cat B-4520

NZ \$6.50

THE AUST'N GOLD FINDER

A superb piece of writing from someone who has been out in the bush searching for Gold. This book gives the latest techniques in looking for Gold and more importantly where and how to look for it.

Cat B-4525 NZ \$2.60

AUST'N GEM & TREASURE HUNTER YEAR **BOOK 1981**

127 pages for the treasure hunter and for the person who uses the latest in hunting techniques

Cat B-4536 NZ\$3.25



WANT THE ULTIMATE?

If you want the best available metal detector, then this is the one for you. A precise instruction sheet is included which allows you to operate the unit quickly, but it is intended for the serious prospector who is willing to learn the intricacies of the unit.

D-TEX METAL DETECTOR (with 2 search coils!)

Features *VLF/TR discrimination circuitry & selector switch *Push button retuning mounted in the handle *Waterproof search coils *Uses 4 x 9V transistor batteries. ONLY \$69500 NZ

For the convenience of our thousands of New Zealand customers, Dick Smith Electronics now has a retail centre open in Auckland. With a large range of quality Dick Smith products (as much as we're allowed to bring into New Zealand), this store is open to both retail and wholesale customers. It offers prices up to 50% less — and more — than the prices you've been forced to pay in the past — and since we've opened, we've found many of our competitors prices have dropped — which is good for all hobbyists, whether they're Dick Smith customers or not. We also have a large number of authorised re-sellers throughout New

Zealand, so you're never far away from quality, value &

GREAT IDEA FOR THE HANDYMAN!

Ideal for use in the home, office or factory.

METAL & PIPE LOCATOR

How often have you needed to find a nail in a wall or piece of timber, locate a gas or water pipe.

VALUE AT



The basis of a LOW COST CCTV or surveillance system



DICK SMITH'S B & W VIDEO CAMERA

There are numerous cameras on the market today that can be used in surveillance systems, or with video cassette recorders etc. They are generally colour cameras and cost between \$1,000 to \$20,000 or more. This CCTV camera will be ideal for nearly 99% of all general use and as such represents outstanding value for money! Comes complete with instruction book, lens and co-ax connector

LOOK AT SOME OF THE FEATURES

*Uses modern solid state circuity *2/3 inch SEPARATE
MESH Vidicon tube for high quality pictures *Switchable
video/RF output means it will work directly into a TV set or
into a special TV monitor *Low noise picture *Can be
used in wide range of lighting conditions.

Cat Y-195

AND LOOK AT THE LOW PRICE

\$79500 NZ





NEW KITS

PROTECT YOUR

LIFE & EQUIPMENT
The Core Balance Relay electronically detects earth fault currents and trips a relay which cuts the power. The relay cannot be reset until the fault is repaired. Designed to run 240V, this unit is portable and built into a tough moulded plastic case.



ONLY

\$7450

DIGITAL CLOCK/ THERMOMETER

THERMOMETER
This kit gives you all the features of a digital alarm clock as well as a thermometer. The thermometer will display in either Fahrenheit or Celsius and the clock will even turn your radio on for you. Fitted with an alarm (speaker included) and snooze button, the clock is mains powered with battery back up. No case is supplied.

Cat K-3436

UNBEATABLE VALUE Q100W



LOW DISTORTION AUDIO OSCILLATOR

The Audio Oscillator uses the characteristic low noise of a VMOS device to give an ultra-low distortion output. The kit comes in a sturdy chassis with black perpsex front panel, silkscreened with white lettering. LED power indicator also acts as distortions. dial marker Cat K-3467

ONLY \$99⁵⁰



ETI METAL LOCATOR

FIT INIETAL LOCATOR.
From Electronics Today International, this detector is the equivalent of many induction balance detectors in the hundreds-of-dollars bracket. You build it yourself-so you saved All components are supplied but the coil former and dowel for the shalt sleft up to you. Are you ready to go out and find a fortune? You could with this beauty!
Cat K-3100

ONLY \$5900



LCD MULTIMETER

SAVE \$20!

OUALITY 3.5 DIGIT 20 RANGE

We're proud to offer this superb multimeter to hobbyists, technicians and engineers. It offers exceptional performance, together with a highly legible liquid crystal display for very low power consumption. PLUS this unit has overload protection - so you won't 'cook' it by you make a few errors!

ONLY \$7500 NZ



POWER/SWR METER

the output power of a CB transmitter and the matching conditions between transmitter and read measurements Cat Q-1350

\$1995 NZ



LOW COST SIGNAL INJECTOR

> Check out both audio and RF circuits (harmonics extend to many MHz) simply and easily. Self contained, battery operated with probe and earth clips. Cat O-1270

AND ONLY \$1150 NZ

ECONOMICAL DIGITAL LCD MULTIMETER

Ideal for the hobbyist and the professional makes an ideal addition to any tool box Has 13 ranges, liquid crystal display,

bonus carrying case and probe.

\$6500 Cat Q-1445

ONLY

GIVE YOUR PROJECT A PROFESSIONAL FINISH! **ALUMINIUM KNOBS** FOR METRIC POTS

A new large knob with a diameter of 40 mm. Cat H-3846

NZ Smaller version in the same style as the above. Diameter 20mm.

Cat H-3842 \$ 7 35 NZ

Electronics


QUALITY HEADPHONES

These ultralight mylar headphones are so light, you'd hardly know you were wearing them. Earpads are soft foom that are acoustically transparent so that every sound is faithfully reproduced. They come with lead and 3.5mm stereo jack. Cat C-4106

and uses Cat Y.1030

ONLY 995 98 Carlton Gore Rd. Newmarket Auckland. Tel: (649) 50 4409 Mail Orders: PO Box 9452, Newmarket NZ WHY PAY MORE?

DSEIA245/PAI



The Australian Beginning is on line!

50 MEMBERSHIPS TO WIN



The Australian Beginning is Australia's first computer information service directly aimed at giving the average microcomputer and word processor user access to the computer data banks and massive storage of mainframe installations.

The launching of the Australian Beginning computer network is probably the most singularly important event yet to take place in the microcomputer industry in this country. For the first time, the world of huge data banks and massive computer capacity — previously only available to large corporations and government departments — can now be put in any home or office.

Through the Australian Beginning system, microcomputer users, word processor system owners and owners of 'dumb' terminals will be able to:

- 1. Have access to a wide variety of information sources and data banks, which will include such things as the news, the weather, both domestic and international airline schedules, a wide range of investment advisory services, sports and government information.
 - 2. Communicate nationwide with other Australian Beginning users.
- Have the capability to make use of the system computer's huge storage capacity to use its large program's on-line applications and put their programs on the system for disaster back up.
- 4. Have access to a myriad of computer programs that include entertainment, educational aids, programming and diagnostic tools, and a wide range and variety of financial and business applications,
- Take advantage of a 'shopping by computer' system to get the best price on many consumer and business needs.

While Initially the first installation is headquartered in Melbourne, duplicate installations will be available in Sydney, Adelaide, Perth and Brisbane by the end of the year.

To join the Australian Beginning network, the only hardware requirements will be to have an approved microcomputer system, terminal or word processing system, and an acoustic coupler. Those who join pay a once-only (lifetime) membership fee and an hourly usage charge.

RULES

This contest is open to all persons normally resident in Australia with the exception of members of the staff of The Australian Beginning Pty Ltd, Computer Country Pty Ltd, Murray Publishing, Offset Alpine, Australian Consolidated Press and/or associated companies.

Closing date for the contest is 30 June 1982. Entries received within seven days of that date will be accepted if postmarked prior to and including 30 June 1982. Winners will be advised by telegram the same day the result is declared. The names of

winners will be advised by telegram the same day the result is declared. The names of the winners, together with the winning entries, will be published in the next possible Issue of ETI.

Contestants must enter their name and address where Indicated on each entry form. Photostats or clearly written copies will be accepted but if sending copies you must cut out and include with each entry the month and page number from the bottom of the page of the contest. In other words you can send in multiple entries but you will need extra copies of the magazine so that you send an original page number with each entry.

This contest is invalid in states where local laws prohibit entries.

Entrants must sign the declaration accompanying this contest that they have read the above rules and agree to abide by their conditions.

You may enter as many times as you wish but you must use a separate entry form for each entry and include the month and page number cut from the bottom right hand portion of this page. You must put your name and address on the entry form and sign it where indicated.

Please read the contest rules carefully, especially if sending multiple entries.

Membership normally costs \$100 — but you can win a free membership by entering this contest! A total of 50 memberships, worth \$5000, are to be won!

In using the system, members are charged \$10/hour during 8 am — 6 pm during the week and \$4.50/hour 6 pm — 8 am during the week and all day during the weekends.

TO ENTER

The Australian Beginning wants to know what sort of services potential users want beyond what is already available on the system, as outlined above. Winning entries will be judged on the 50 best suggestions for any of the following:

- additional data banks
- additional electronic shopping opportunities
- additional services in general

Write your suggestions on a piece of paper — you may make two or more suggestions if you wish — fill out the coupon below, and send it to the address given before the due date.

JUDGING

The staff of Electronics Today magazine have kindly consented to judge the entries in conjunction with The Australian Beginning. The judges' decision will be final and no correspondence will be entered into.

COUPON

Fill out this coupon and sign the declaration. Send it to:

Australian Beginning Contest

ETI Magazine

15 Boundary St

Rushcutters Bay NSW 2011

Whether you cut out this coupon or copy it, you must cut out and send with it the page number below.

I have read the contest rules and agree to abide by their conditions.

Signature

Address

JIL SX-200. A RETTER SCANNING MONITOR RECEIVER.

Covers 26-88 MHZ & 108-180 MHZ & 380-514 MHZ



Monitors over 33,000 frequencies from 26 to 88 MHz. 108 to 180 MHz and 380 to 514 MHz. Bands included within this range are HF and UHF CB, 27 and 155 MHz MARINE, Australian LOW BAND, AIRCRAFT band, VHF SATELLITE band, 10 Mx, 6 Mx, 2 Mx and 70CMx AMATEUR BANDS, VHF High BAND as well as UHF two-way band.

Mechanically rugged the SX-200 uses high quality double-side Epoxy-Glass printed circuit boards throughout. Some of its other outstanding features include 3 MODE SQUELCH circuitry which allows the lockout of spurious and carrier only signals, extremely low spurious count, AM and FM detection on all bands, FINE TUNING control for off channel stations, 240 VAC on 12 Volt DC operation, Accurate QUARTZ CLOCK, Squelch operated OUTPUT for switching a tape recorder etc, 16 Memory channels, MEMORY BACKUP which lasts up to two years, high SENSITIVITY and SIGNAL-TO-NOISE ratio on all bands, CRYSTAL FILTER for excellent SELECTIVITY and easy servicability due to component layout as well as a 90 day warranty.

Its high quality and performance is testified by the fact that it is in use by a large number of State government and Federal bodies including most state and federal police departments.

Contact GFS, the Australian Distributors, or our interstate outlets for full technical specifications.

We also market a range of pocket scanning receivers and transceivers. Contact us for full details.

PRICE \$512 INCL S.T.+\$8 P&P SERVICE MANUAL \$10+\$1 P&P SCAN-X BASE ANTENNA \$48+\$8 P&P

> Interstate Dealers: WA: (09) 387 4966 NSW: (02) 211 0531 QLD: (07) 397 0808 SA: (08) 269 4744

GFS Electronic Imports

15 McKeon Road Mitcham, 3132 Vic **TLX 38053 GFS** (03) 873 3939

Simple UHF antenna

Geoff Pearson VK5ZGP

A simple, make-in-an-afternoon antenna from scrounged parts.

THE ARRIVAL of UHF translators on the Adelaide scene offered new hope for the 10% of viewers in poor locations. The translators are grouped on top of the Grenfell Centre, a 28-storey building in the city centre, and the antennas are aimed to give about 180° coverage to the foothills area. About this time we graduated from a 12" B&W to 14" colour TV - with UHF tuner, naturally - and although we have line-of-sight to the main VHF towers about 15 km away, we now had glorious colour ghosts, courtesy of a large, steel-clad factory about 600 m away. Hence the desire to try UHF. Figure 1 shows the problem!

Some careful study suggested a corner reflector would do the job, needing a reflector about 300 x 1000 mm. Alas, the nearest piece of junk was a punched metal sheet 300 x 900 mm. Reference to the RSGB UHF handbook revealed a version known as the 'trough'

the 'corner' and the 'trough'. Punched or

and away we went. Figure 2 shows the theoretical sizes of expanded metal is recommended to reduce wind loads on the antenna.

Parts List

The following was all scrounged from

- at least 600 mm of 1/2" galv. waterpipe.
- 1/2" galv. socket.

- ½" galv. flange
 ½" galv. elbow.
 ½" PVC connector PVC pipe to threaded 1/2" male.
- about 200 mm of 3/16" brazing rod.
- 300 x 900 mm of punched or expanded metal sheet.
- 75 ohm coax
- auto body filler two-part polyester.
- Superglue a few drops.
- •2 x 3/16" gutter bolts.

Reflector: The 900 x 300 mm sheet of punched metal is bent up 45°, 400 mm from each end, to form the reflector 'trough'. Cut a clearance hole, about

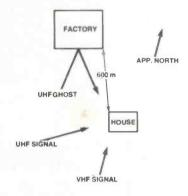


Figure 1. A nearby factory brings UHF ghosts!

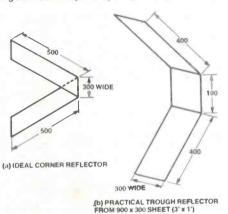


Figure 2. 'Corner' and 'trough' reflectors. Apex angle in both cases is 45°.

20 mm diameter in the centre to pass the 1/2" pipe through. Drill and bolt the reflector to the 1/2" flange.

Support: Cut a thread onto the 1/2" pipe about 120 mm long. Cut off 100 mm of the threaded pipe using a few drops of Superglue, or wrap pipe thread tape on pipe to lock the flange.

Element: Cut two pieces of brazing rod, each 95 mm long. Drill each side of the unthreaded section of the PVC fitting, and insert the dipole halves. Solder the coax feedline to the dipoles, set up so that a 10 mm gap exists at the feedpoint, and fill the PVC fitting with auto body filler and allow to set. Push the feedline through the pipe and screw the dipole into place.

Install the complete antenna on your choice of mounting - chimney, barge or whatever.

Results

The antenna has been in use since September '80, and no problems have

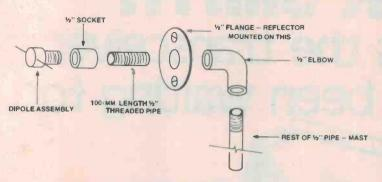


Figure 3. How the antenna support structure is made.

been evident. The actual installation is aimed at a point halfway between the commercials and the local ATV repeater, and all signals are rock solid and free of ghosts.

The range to the commercials is about 10 km, the ATV repeater is 25 km away, and the lines are 12° apart. There is a large gum tree plumb centre in the sight line to the commercials!

All dimensions are derived from ARRL and RSGB formulae, and are tailored to cover from channel 34 (ATV) to channel 52.

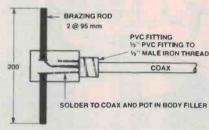



Figure 4. Construction of the dipole.

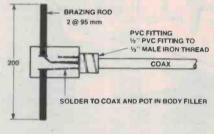


Phone 211 0816, 211 0191

Open: Mon-Fri 8am to 5,30pm

Thursday night late shopping till 8.30pm. Sat 8am to 11.45am

869 George St., Sydney, N.S.W. 2000 (Near Harris Street)



TEXAS INSTRUMENTS



TI-55-II

suggested retail \$59.95

OUR PRICE \$55.45 Including tax

\$49.29 Tax Exempt



TI-54

suggested retail \$45.00

OUR PRICE \$41.65

Including Tax

\$37.00 Tax Exempt

CALCIII ATORS

CALGOLAI	Ono	100			_
TI-1750 III	15.62	17.57	TI-35 II	22,20	24.98
TI-1760 DATACARD	20.70	23.95	TI-40	32.86	36.97
TI-1790 DATACHRON	35.23	39.95	TI-54	37.00	41.63
TI-5025	80.36	90.44	TI-55 II	49.29	55.45
TI-5100	35.00	39.38	TI-58c	107.00	120.26
BA II Executive	41.12	46.26	TI-59	224.00	254.73
MBA	64.55	72.62	PC-100C	205.00	231.60
PROGRAMMER II	61.67	69.38	COME AN	D 055 H0 N	01111
TI-30 II	17.26	19.42	COME AN	D SEE US N	iow!

Calculator Accessories and Spare Parts Plus **Educational Aids.**



MAIL ORDERS TO: MAIL ORDER DEPT E.T.

Radio Despatch Services, 869 George St., Sydney 2000 Ph: (02) 211 0191

211 0816

DICK SMITH

presents the transceiver you've all been waiting for



- ALL band it receives from 150kHz to 30MHz continuous, with resolution down to 10Hz! And the transmitter includes all the new WARC bands.
- ALL microprocessor controlled which makes operation nice and easy for you (including keeping track of the FT-ONE's 10 VFO's!)
- ALL area operation: run it from 100 120 or 200 – 240V AC in the shack, or 13.5V DC when mobile!
- ALL solid state (of coursel) with a massive complement of 659 semiconductor devices, including over 70 IC'sl
- ALL performance with better than 0.3uV sensitivity and more than 100W PEP output (SSB).

You've dreamed of owning a transceiver like this Now your dreams can come true!

No longer in the 'luxury' category, Yaesu's new FT-ONE is very affordable – especially when you compare it to other general coverage transceivers.

If you want a transceiver that commands the bands, you won't do better than the FT-ONE.

And you won't do better than buying your Yaesu from Dick Smith Electronics: Australia's leading factory-approved Yaesu agent . . after all, we're the ones who give you a full 12 month guarantee AND guarantee to match or better any genuine Yaesu price offered by other suppliers!

all this for only

\$1795

DICK SMITH Electronics

Sydney: Canberra: Melbourne: Adelaide: Perth: Brisbane: Newcastle: Wollongong

DSE/A127/LM

BUMMANIGALIONS

Law-abiding CB users?

Before the use of CB radio (with frequency modulation only) became legal in Britain on November 2 1981, it was widely anticipated that those people who had been illegally using amplitude modulation equipment in the 27 MHz band would continue to defy the law rather than buy new equipment or have their equipment

Although no official information appears to have been issued on the present use of CB in this band, it seems that the change has been quite spectacular in most (or possibly all) parts of the country. The new FM channels appear to be extensively used, yet hardly anyone is

using the (pirate) AM system.

The writer has noted that there seems to be far less interference with the weaker signals in the VHF broadcast band than was previously the case when AM equipment was used in many vehicles for CB, although many observations in

other parts of the country would be from illegal SSB operation by CB needed to draw any significant conclusion.

The Home Office report that about 90 000 licences have been sold for CB use during the first two months of their availability. They stated that FM equipment seldom causes any interference and what little interference that remains is arising from the older, illegal CB equipment.

Strangely enough, it seems that most of the interference problems in the 27 MHz CB are now coming

operators - although some of this doubtless comes from overseas sources (like the USA).

One wonders whether Britain will make it illegal to possess any form of AM SSB equipment instead of merely making it illegal to use any such equipment. However, it seems that a great improvement has already occurred and it usually takes time before further improvements can follow!

Brian Dance

8th annual eastern US VHF/UHF conference

This event, an important one on the international amateur VHF/UHF calendar, will be held over 14-16 May at the Sheraton Inn, Foxboro, Massachusetts.

Technical talks will be hosted by well-known US VHF/UHFers. There will be 'rap sessions' for the various bands, a banquet and much more - as they say.

Registration is required before 10 Pryor Rd, Natic MA 01760.

May and is a mere \$13.50 (\$US) or \$20 at the door. For info or to register — and don't miss this if you happen to be Stateside around then contact Rick Commo, K1LOG, 3

Low-cost 2 GHz receiving system

GFS Electronic Imports of Mitcham, Victoria, have just announced the availability of a low cost 2 to 2.7 GHz downconverter system.

of a 600 mm parabolic reflector, feed horn, masthead-mounted downconverter, remote mounted power supply tuning unit and associated mounting hardware, as well as interconnecting coax cables.

Also available as an option is a low-noise, mast-mounted RF amplifier, Model 2001. It provides 20 dB gain with a 2.6 dB noise figure at 2.5 GHz, according to the specifications.

The System-20's parabolic reflector and feed horn have a gain of

Known as System-20, it consists 21 dBi and a beamwidth of 13 degrees at 2.5 GHz. This, coupled with the RX-2300 downconverter's builtin low-noise preamp, provides a high overall system gain. The preamplifier exhibits a 2.4 dB noise figure with the downconverter providing an overall conversion gain of 25 dB, GFS claim.

The System-20 is continuously tunable over a frequency range of 50 MHz from the power supply tuning unit. This may be preset anywhere between 2 and 2.7 GHz.

The System-20 is expected to have application in many areas, including the monitoring of electronic news gathering systems (ENG), point-to-point links, weather satellite reception (with the 1.6 GHz version) as well as the 2.3 GHz amateur band.

Cost of the System-20 is a rather remarkable \$399, plus sales tax, while the 2001 low noise amplifier is \$199 plus tax. Further details from GFS Electronic Imports, 15 McKeon Road, Mitcham Vic. 3132. (03)873-3939.


Decoupling radials for 2 m ringo

GFS Electronic Imports of Mitcham, Victoria have just announced the availability of a set of decoupling radials to suit most types of 2 metre extended ringo antennas.

It has for some time now been widely publicised, particularly in US magazines, that an improvement in performance can be gained by introducing a set of decoupling radials below the ring matching section of gamma ring type verticals.

With this in mind GFS have made available a kit, the Model RK-2, consisting of four solid aluminium radials and a mounting ring, which can be easily installed on an existing 2 metre ringo installation.

The RK-2 is suitable for use on masts up to 27 mm diameter, and is priced at \$16 plus \$3 post and packing. It is currently only available directly from GFS Electronic Imports, 15 McKeon Road, Mitcham Vic. 3132. (03)873-3939; telex:



SERG annual convention


The South-East Radio Group Inc in Mount Gambier will be holding its 18th Annual Convention over the Queen's Birthday long weekend from 12-14 June.

Usual events such as fox-hunts. hidden transmitter hunts and scrambles will be held, plus several beam heading competitions, a night fox-hunt and various new events for both amateurs and their families. For those without DF equipment an observation sightseeing trial is planned for the Saturday afternoon, Excellent prizes will be awarded in all

Last year's convention was well attended by trade exhibitors, and plenty of trade space will also be available this year, with excellent security provided for the exhibits.

One of the main features of past conventions has been the excellent catering arrangements, and this year these are expected to live up to past glories.

Convention registration forms will be available from most VK3 and VK5 clubs, or may be obtained by sending an SAE to the Registrar, SERG, P.O. Box 1103, Mount Gambier SA 5290. Enquiries can be made by checking into the SERG net on Monday nights at 2030 CST on 3.585 MHz.





\$89.50

BLANK PC BOARD \$49 LISES 2708'st

Thousands of personal and business systems around the world use this board with complete satisfaction. Puts 16K world use his board with complete satisfies a top quality soldermasked and silk-screened PC board and first run parts and sockets. Any number of EPROM locations may be disabled to avoid any memory conflicts. Fully buffered and has WAIT STATE capabilities.

OUR 450 NS 2708'S ARE \$5 90EA WITH PURCHASE OF KIT

ASSEMBLED AND FULLY TESTED 32K S-100 EPROM CARD

NEW!



KIT USES 2716's Blank PC Board - \$59 ASSEMBLED & TESTED **ADD \$30**

SPECIAL: 2716 EPROM's (450 NS) Are \$5.90 EA. With Above Kit

- I Uses +5V only 2716 (2Kx8)

- he select to board wait state circuitry if 12. Easy and quick to assemble.
- IAL: 2718 EPMUM*B 1930 Moj.

 EATURES
 Uses +5Y only 2716 [2K/84]
 EPHOWIE
 Allows up to 32K of software on lister
 HEEE S-100 Compatible
 Addressable as two independent
 18K blocks.

* AVAILABLE AGAIN * -07 DESIGN 100

- 16K Oynamic Ram Board
 Fully Expandable to 64K
 Assemble6, tested and guaranteed
 \$100 Compatible

16K Dynamic RAM Board assembled and tested: Special S269 plus taz (4m Mg) \$299 plus taz (4mH This must be the best effer avanable on quality tested dynamic RAM boards.

32K Assampled and lested \$289 plus tor (4mfz)

48K Assembled and tested \$309 ples tax (4mitz)

\$4K Assembled and tested \$329 plus taz (4milz)

16K STATIC RAM KIT-S 100 BUSS

KIT \$179 A&T \$199



- IT FEATURES IN Our separant 48 too.

 3 FOR SEARCH IS 100 separant 48 too.

 3 FOR SEARCH BANK SELECT croudy (Come on Separating Allows up to 51 2% on two on Separating Allows up to 51 2% on the Carlo SELECTARSE WAITS STATES 5 Double sided PIC Board with softenmast in screened sepoul Gold created con was fully buffered to the Carlo Search Separating Se

inverted or true.

œ

n

П

LOW PROFILE SOCKET SET \$22

SUPPORT ICS & CAPS \$29 ASSEMBLED & TESTED-ADD \$30

OUR #1 SELLING RAM BOARD!

16K STATIC RAM SS-50 BUSS

PRICE CUT!

\$199 KIT A&T \$219

FULLY STATIC AT DYNAMIC PRICES



32K STATIC ALSO AVAILABLE

FOR SWTPC 6800 BUSS! IT FEATURES
Addressable on 18K Boundaries
Uses 2114 State Ram
Runs at Full Speed
Double sided PC Board Solder mask and
sit screened layout Gold Impers
All Parts and Sockete insuled
Low Power Under 1.8 Amps Typicel

BLANK PC BOARD - \$49 COMPLETE SOCKET SET -\$22 SUPPORT IC'S AND CAPS - \$45

FTI 660 THE \$99 COMPUTER!

FEATURES ACCLUDE:
Cotour capability oper rais from opening 8 y augapea.
Cotour capability oper rais 3 M on-board single cover construction traces as 3 M on-board single cover construction traces as a section of country of the company flats of Charles, and coulput immore to program flats of Charles, dec.
Espansion process coming us module ASCIII asyboard, sight pean games contracts. dec.
By I amp plug pasts to take 58 8 to Cotour date option \$13.50.
RAM Espansion (soot is PCB) \$186.00



ETISS 7 SLOT MOTHERBOARD WITH ACTIVE TERMINATION KII of Parts \$89,00. Assembled and tested \$118,00. Inc tax. RITRON COMPUTER GRADE POWER SUPPLY: +5V Red. 10A, ± 16V Unreg. Kit of parts \$85,90 linc tax Ast \$109.00 inc tax Writé for list of other power supplies. Tax free prices also available,

SIZE: 8% x 13% IN SAME AS AN B IN. DRIVE. REQUIRES: . 5V @ 3 AMPS 12V @ .5 AMPS.

SINGLE **BOARD COMPUTER KIT** NOW ONLY \$499 + TAX (171/2%)

Also available: Blank PCB's with Roms \$275 + Tax. Assembled & Tested \$599 + Tax.

THE FERQUION PROJECT: Three years in the works, and maybe too good to be true. A tribute to hard he no compromise, high performance. American engineering! The Big Board gives you all the most no computing leatures on one board at a very reasonable cost. The Big Board was designed from scratch or latest version of CPMT. Just imagine all the off-the-shell software that can be run on the Big Board without modifications needed Take a Big Board, add a couple of 8 bich died cityes, power supply, and an enclosure you have a total Business System for about 1/3 the cost you might expect to pay.

FEATURES: (Remember, all this on one board!)

64K RAM

Uses Industry standard 4116 RAM'S. All 64K is available to the user, our VIDEO and EPROM sections do not make holes in system RAM. Also, very special care was taken in the RAM array PC layout to eliminate potential noise and glitches.

Z-80 CPU

Running at 2.5 MHZ, Handles all 4116 RAM refresh and supports Mode 2 INTERUPTS. Fully buffered and runs 8080 software.

SERIAL I/C (OPTIONAL)

Full 2 channels using the Z80 StO and the SMC 8116 Baud Rate Generator, FULL RS232! For synchronous or asynchronous communication. In synchronous mode, the clocks can be transmitted or received by a modern. Both channels can be set up for either data-communication or data-terminals. Supports mode 2 Int. \$65 Price for all parts and connectors:

BASIC I/O

Consists of a separate parallel port (Z80 PIO) for use with an ASCII encoded keyboard for input. Output would be on the 80 x 24 Video Display

REAL TIME CLOCK (OPTIONAL)

Uses Z-80 CTC. Can be configured as a Counter on Real Time Clock, Set of all parts: \$19 paris:

FOUR PORT PARALLEL I/O (OPTIONAL)

24 x 80 CHARACTER VIDEO

With a crisp, flicker-free display that looks extremely sharp even on small

monitors. Hardware scroll and full cursor control. Composite video or split video and sync. Character set is supplied on a 2716 style ROM, making customized

fonts easy. Sync pulses can be any desired length or polarity. Video may be

FLOPPY DISC CONTROLLER

Uses WD1771 controller chip with a TTL Data Separator for enhanced reliability. IBM 3740 compatible. Supports up to four 8 inch disc drives. Directly

compatible with standard Shugart drives such as the SA800 or SA801. Drives can

be configured for remote AC off-on. Runs CP/M* 2.2.

Uses Z-80 PIO. Full 16 bits, fully buffered, bi-directional. User selectable hand shake polarity. Set of all parts and connectors for parallel I/O

PFM 3.0 2K SYSTEM MONITOR

The real power of the Big Board lies in its PFM 3.0 on board monitor. PFM commands include: Dump Memory, Boot CP/M*, Copy, Examine, Fill Memory, Test Memory, Go To Read and Write I/O Ports, Disc Read (Drive, Track, Sector), and Search. PFM occupies one of the four 2716 EPROM locations provided. It does not occupy any of the 64K of evatem RAM!

Please debit my Bankcard Bankcard No_ Expiry Date_ Name Signature_

General enquiries (03) 489-8131. Mail order enquiries (03) 481-1436. Ritronics Wholesale (03) 489-7099 (Tax Exempt Enquiries)
Prices subject to change without notice. Send 60¢ and SAE for free
Price lists. MAIL ORDERS PO BOX 235, NORTHCOTE, Vic. 3070.
Minimum pack and post \$5.00. Telex AA38897.
PLEASE WRITE OR RING FOR THE BEST POSSIBLE PRICES ON DISC DRIVES. PRINTERS AND OTHER COMPUTER COMPONENTS.

SINGL Ш 1 Ö Ř R COMPUTE 刀 ZOW W ONLY \$499

COMPUTING TODA

'Compact floppies' set to go

Matsushita Electric Industrial Co Ltd, Hitachi Ltd, and Hitachi Maxell Ltd recently announced they have standardised a new compact floppy disk' format among the three companies. The new 3-inch (76 mm) compact floppy disk is compatible with and has the same recording capacity as the 5-inch (130 mm) mini-floppy disk widely used as external memory for office and personal computers.


Each company has been conducting research on the development of the small-size floppy disk. In order to help promote wide acceptance and use of this new disk, the three companies established the new format as a standard among the companies. They will also propose the new format to disk and hardware manufacturers as a new standard for the industry.

The companies anticipate that due to the compact disk's size and ease of use it will be ideally suited for

the growing business and home computer applications.

Although similar-sized floppy disks are already on the market, there is no compatibility among companies or with the popularly used 5-inch disk.

In order for the new floppy disk to be widely accepted and used, the rotation speed, data transfer rate, recording capacity per track and other specifications are designed to be the same as the specifications of mini-floppy disk drive system. the mini-floppy disk, and therefore the new disk drive system can be



The Microprocessor Special Interest Group of the Australian Computer Society is sponsoring a conference on 'Microcomputer


Topics proposed to be covered include: operating systems, instrumentation, communications, copyright, game generation, word processing,

The conference is intended as a forum for both the hobbyist and professional. Full details are available from Peter Bramwell, MICSIG, P.O.

Software' in Canberra over 18 - 20 August, 1982.

Size of the disk case is 80 mm wide by 100 mm long by 5 mm used in place of the conventional thick, almost half that of the 5-inch system can also be made smaller.

disk. Since it is as small as pocket diary, it can easily slip into a shirt pocket. Accordingly the disk drive



Advanced 32-bit processing system

A fully integrated 32-bit VLSI processing system with mainframe- inch square and about as thick as a like performance was the subject of a paper presented by the Hewlett-Packard company at the recent International Solid-States 450 000 transistors. The system Circuit Conference in San Francisco.

Geoff Foley, Systems Engineer ually incorporate the new chip set, Instrument Group, revealed that the duce a product in about a year. system is built around the 'super chip announced by HP at last year's 32-bit processor, memory controlconference. He then described five ler, random access memory, (RAM) other custom VLSI chips, of similar real only memory (ROM), I/O proportions, that will be packaged processor and clock generator. with that processor. The system custom VLSI trends in the computer providing three to eight times the

product or products might event- processor chip, which is a quarter-

with Hewlett-Packard Australia's but HP has said that it hopes to intro-

The entire chip set consists of a

Each chip is implemented on provides a good indication of one-micron NMOS-III technology, circuit density of today's commer-Foley did not indicate what HP cially available processors. The sheet of heavy paper, contains RAM is actually the most dense with 660 000 devices.

language standards, etc.

Box E237, Canberra ACT 2600.

Foley commented that the reasons for attempting such a compact, highly integrated design relate to simple physics: the less distance an electrical signal travels, the higher the speed and system performance; and increased density means fewer chips for significantly lower system cost and improved reliability.

The innovation goes beyond the compact technology. Said Foley, "Most computers are designed by mixing and matching off-the-shelf

and custom chips to form a system. We designed this one from the ground up in the interest of better system performance. Each chip in the set is designed to complement and enhance the performance of the others

Augmenting the performance of the chip set is a 32-bit internal data buss operating at a transfer rate of 36 megabytes per second. The system design centre also allows for an advanced, built-in, self-test function.

Details on the chip set are available from Hewlett-Packard Australia, 31 - 34 Joseph St, Blackburn Vic. 3130.

Why ore? THE NEW COLOURS ON THE See how

Why waste hard earned money on a more expensive computer?
With the Dick Smith VIC-20 Colour Computer, you get the latest technology, at a price YOU CAN AFFORD!


The Commodore VIC is a real computer — typewriter style keyboard — realistic sound effects and all in colour.
You can even write your own programs!

and a great range of plug-in programs, ...

Here's just some of the great games available on cartridge, and from only \$39.95 each — Jelly Monsters — Super Alien — Draw Poker — Midnight Drive — Rat Race — Superslot We have loads of exciting educational and business programs on cassette from only \$14.00 each — Biorhythm — Space Math — Personal Finance — Loan and Mortgage — VIC Typewriter — Home Inventory — plus much more!

FEATURE	VIC 20	TANDY
Typewriter style keys Number of keys Programmable special function keys Graphics symbols on keyboard Maximum memory size ROM area as supplied Displayable characters Upper & lower characters standard Video PLUS RF output Horizontal scrolling Full Screen Editor	YES 66 YES YES 32K 20K 512 YES YES YES YES	NO 53 NO NO 32K 8/16K 256 NO NO NO
COMPUTER PRICE	\$399	\$599

they compare



Call in for our FREE brochure and see this fantastic computer in action!

DICK SMITH Electronics


See our Address Page for address details







No other freight company could publish this book.



TNT Courier, the Australian airline that flies only freight, now flies to so many places they decided to print a book about it.

The TNT Courier National Airfreight timetable. It's an easy to follow reference guide to all the places TNT Courier flies to.

And with nineteen aircraft in the air, flying a total of 40,000 kilometres a night, they've really earned the title "Australia's national freight airline".

With this timetable you can arrange to send almost anything anywhere in Australia, overnight.

TNT

Couriers to Australia.

HIGH RESOLUTION, HIGH VISIBILITY GRAPHICS

MicroBee brings you unsurpassed graphics facilities under easy to learn BASIC control. In low resolution mode (128x48 units) you can generate 'chunky' graphics and run Tandy programmes. For finer control a couple of keystrokes, switch you to high resolution graphics (512x256 units) and still let you combine them with text. Doing all this is easy for MicroBee. It shares the same intelligent VDU controller IC with IBM's new personal computer. So, like the IBM, MicroBee has a fully programmable screen display. MicroBee's standard 16 line by 64 character upper/lower case format can be updated to the professional 80x24 format to run CP/M programs. No need for expensive add ons. Simple, easy to use BASIC commands make using your MicroBee easy, even if you're just getting into computers.

UNIQUE CONTINUOUS MEMORY AND BUILT IN SOUND

Only MicroBee brings you this great facility. You can hold programs and data in continuous memory when you switch off, or move to a new location. There's no longer any need to store on cassette or floppy discs at the end of the day. A power failure doesn't mean the loss of valuable programs or data. An inbuilt battery holds everything in memory until power is restored or you switch on again.
MicroBee, your portable terminal. MicroBee's built in sound facilities bring you two octaves of music to tune up your you two octaves of music to tune up your programming skills. Again under simple to use BASIC control. Add sound to your game programs. Or maybe write your own music. The speaker is inbuilt. And it's so easy to learn. MicroBee brings you unique facilities and opens up new programming opportunities. MicroBee, the personal computer that never forgets.

SERIAL AND PARALLEL PORTS READY.

Your MicroBee is fully equipped to interface and communicate with the outside world. The programmable RS232 standard port means connecting a serial printer, modem or another computer is as simple as plugging it in. MicroBee's built in software means you're ready to run at 300 or 1200 baud. When you're ready to go further, use MicroBee's parallel port and connect up joysticks, Centronics type printers or any other peripherals needing a parallel port. Even the cassette interface has something special. It will store and load programmes at 300 or 1200 baud in either BASIC or Z80 code as well as letting you merge lines into an already existing BASIC program. MicroBee works happily with your ordinary audio cassette recorder, and gives you a good load and save every time, even at the higher (1200 baud) rate. It's as simple as plugging it in with MicroBee.

microbee does



EXPANSION POWER

If you're not sure how you'll be using your MicroBee in the future, we've thought of that too. MicroBee is designed for inexpensive future expansion. The basic MicroBee with 16K of user RAM easily converts to 32K with a changeover board. Adding ROM (Read Only Memory) up to 28K is as easy as plugging it in to the memory board. Want \$100 expansion? MicroBee goes one better. Its unique Z80 expansion bus lets your MicroBee interface with \$100 as well as all the other expansion busses.

And if you're thinking of using disc drives and want to be able to run world standard CP/M Software, MicroBee's still with you. The soon to be released memory board and factory mod convert your MicroBee to 48K RAM, running CP/M with the ability to take disc drives. So you can run the same programs as IBM, DEC, Xerox and HP do on their Micros. MicroBee, ready when you are.

POWERFUL 16K MICROWORLD BASIC

Programming has never been simpler. Novice or experienced programmer, ou'll find MicroBee's 16K BASIC in ROM a delight to use. MicroWorld gives you everything you get with other BASICs plus extra help. Like special error reporting and editing. And support of the built in sound and graphics facilities. So MicroBee's powers aren't hard to use. The BASIC also controls printers and modems. Writing programs is simpler because of the BASIC's search and replace ability. When you want to go further, MicroWorld Editor/Assembler helps you use Z80 code and write USR subroutines. It's in ROM for instant access. Or get going right away with Cassette Programs. From only \$6.95

each. Chose from games like Chase.

Target, ZTrek, Solitaire, Wumpus, Biorythm, Calender Maker or utilities

like Typing Drill, Diagnostic, Textmaster.

SOFTWARE SUPPORT

As a MicroBee owner, you'll become a member of the MicroWorld Users' group, and receive our newsletter and updates. Your kit comes on 14 day satisfaction guarantee. And there's a \$50 complete cover service coupon if you have trouble.

You can phone order MicroBee on (02) 487 3798. Use your Bankcard. Or to Mail Order your MicroBee just write to:-MicroBee, Box 311, Hornsby NSW 2077 Due to enormous demand, MicroBee deliveries have been delayed.

Complete kit Includes 16K RAM, 16K ROM BASIC, all manuals.

\$399


Software includes: Editor/Assembler (ROMs, Manual) \$49.50 Cassette software (each) \$6.95

APPLIED TECHNOLOGY

Showroom/Office 1 A Pattison Ave., Waitara Hours 9-5 Monday to Saturday. Phone (02) 487 2711 Telex APPTEC 72767

microbee





SPELLGUARD* can proofread 10,000 words in one minute

SPELLGUARD is a revolutionary new computer program that finds spelling mistakes and typographical errors in documents prepared with CP/M¹ or CDOS⁵ compatible word processors and text editors.

In less than one minute, SPELLGUARD proofreads 20 pages of text (10,000 words) and identifies all misspelled or mis-typed words based on its 20,000-word dictionary. After proofreading, SPELLGUARD first provides an alphabetised list of the words identified as potential errors. The operator judges each word as correct or incorrect. Correct words may be added to the dictionary. SPELLGUARD automatically marks incorrect words in the text with a special character. The operator can then use the word processor to easily find and correct them in the document.

Distributed by: S.I. MICROCOMPUTER PRODUCTS PTY. LTD. who can supply further details. Price: \$325 including manual (Trade discounts available)

TM

Tandon Model TM-100 Mini-Floppy Disk Drives

Heads above the rest in disk technology.

Heads

Australian Representative

ACADAPTIVE ELECTRONICS P/L

418 St. Kilda Road, Melbourne, 3004. Ph: (03) 267 6800 (4 lines). Telex: AA32565 Tandon's TM-100 family of mini-floppies offer the absolute highest storage capabilities of any 51/4" high-speed, random access disk drive available in two single head and two double head models, all double density.

Unsurpassed Storage Capacity - Up to an incredible 1000K bytes information on 160 tracks. Recording density is 5877 BPI.

Advanced Dual-Head Design - Tandom Magnetics has for years been the leading designer and supplier of read/write heads to most major disk drive manufacturers.

Increased Throughput - Tandon's TM-100 have a track-to-track access time of only 5 milliseconds (an incredible 3 milliseconds double track density.)

Proven Reliability - Designed for total reliability, as demonstrated by more than 50,000 production models in operation.

TM100 SS -48.P.I. TM100 DS -48 T.P.I. TM100 SS -96T.P.I. TM100 4 DS - 96T.P.I. TM100-3M SS - 100T.P.I. TM100-4M ds - 100T.P.I.

Printout

Club Call

The Ballarat Computer Users' Group recently informed us of their existence, and would like to hear from people interested in membership. Contact the Publicity Officer, John Preston, on (053)31-4363 for more details. The club meets on the first Thursday of each month at the Hopetoun St Community Education Centre in Ballarat, and members are mainly hobbyists, with a sprinkling of Apples, TRS80s, etc. Membership is \$5 per year, mainly to cover the cost of postage of the newsletter.

The Microcomputer Enthusiasts' Group (MEGS) of Sydney has been established for over six years, and meets on the third Monday of each month at the Wireless Institute of Australia Hall, 14 Atchison St. St Leonards NSW, at 7 pm. Beginners to experts of all ages are members, and the club provides the ideal forum for discussion on all aspects of computing, with the opportunity to develop contacts and friendships with other computer enthusiasts. Almost every known micro is represented within MEGS' membership ranks. Meetings offer discussion groups as well as quest speakers and equipment demonstrations, and attendance is typically in excess of 40 members. Visitors are welcome to attend a meeting or two in order to find out what is involved before committing themselves to a membership fee, and it is not even necessary to own a computer to join MEGS. Membership (\$15 per year) is open to all categories of enthusiasts, including professionals, hobbyists and students of all grades. The club has obtained some computer machinery over the years and recently purchased a locally designed computer kit to be assembled by members for training experience; it will subsequently be used for programming and interfacing courses. The group has limited access to disposal equipment, but has refrained from software piracy as many members would rather see a buoyant market for their program sales; however, there is a considerable amount of co-operation between individual members. For further information visit a meeting, or ring John Whitlock (MEGS President) on (02)638-1142.

The Sorcerer Users' Group of South Australia has a new meeting place — 1st Floor, Commodities Exchange Building, 123 Pirie St. Adelaide. They meet on the second Wednesday of each month, and interested people should write to the above address.

The Tasmanian Small Computer Users' Group meets at 7.30 pm on the first Tuesday of each month in the Elizabeth Matric Computer Centre, Warwick St, North Hobart. The postal address is P.O. Box 474, Sandy Bay Tas. 7005

A new computer club for the Blue Mountains area in NSW was recently started, calling itself the Blue Mountains Computer Club. Meetings are held at the Springwood Civic Centre on the first Friday of every month. Interested people are invited to attend meetings, and further details may be obtained by contacting Eric Lindsay, 6 Hill Crest Ave, Faulconbridge, (047)51-1044 bh; or Greg Baulman, (047)51-3221 after 7.30 pm, or (02)648-5542/5336 bh.

The Queensland Sorcerer Users' Group, founded in 1980, aims to fulfil the needs of as many Sorcerer owners and users in the area as possible. Since its inception members have worked on modifications to both the word processor pac and the development pac, and have prototypes for a new monitor and an EPROM burning pac. Various members have written new software for CP/M, the BASIC pac, file management, graphic movement and games, plus improving existing software. On the hardware side the QSUG has available a simple light pen, various joysticks, and an acoustic modem to provide simple automatic transmit and receive communications between Sorcerers. Anyone interested is welcome to meetings, which are held on the last Sunday of each month at the University of Queensland In Brisbane. Annual membership fee is \$10, or \$5 a half-year. For further details contact the Secretary, K. Saggers, 43 Stubbs Rd, Woodridge Qld

CUWEST is a club in Western Australia for Compucolor/Intecolor micro enthusiasts, and claims to have well over 100 members. The club meets every month, and membership is \$10 per year, which entitles members to the club newsletter and a copy of the large software library. Contact John Newman, CUWEST Convenor, 8 Hillcrest Drive, Darlington A 6070. (09)350-7384 bh.

The Sord M100 Users' Group (SMUG) has advised us of a change of address; they have now moved to 13 Stratford Square, Wantima Vic. 3152.

ETI is at present compiling a list of computer clubs throughout Australia, and would like to hear from any club which hasn't already contacted us, plus changes of address, contacts, etc., for clubs we already know about.



Line conditioner

Ferguson Transformers has designed and produced a computer line conditioner to provide a supply voltage which remains essentially constant, sinusoidal and free of transient 'spike' voltages.

When a computer is connected to and 2000 watts, a conditioner it will not lose memory due to low voltage or a momentary loss of supply, and will be protected from damaging high voltage transients which plague supply systems.

The computer line conditioners are attractive, free-standing units which will complement any office setting, Ferguson claim. They are supplied with a standard card and plug ready for connecting to a power outlet. Installation costs are eliminated.

Standard types are suitable for 240 volts supply, plus or minus 15%, 50 Hz, and retain a nominal output of 240 volts 50 Hz. Models are rated at 250 watts, 500 watts, 1000 watts

The Ferguson design uses a ferro-resonant transformer which inherently features short circuit output protection. The ferro-resonant transformer during switch-on may provide an output voltage transient up to twice normal voltage. This design incorporates a short-time delay relay which connects the transformer output to the outlets after the transient has subsided.

For futher details, contact: Ferguson Transformers Pty Ltd, 331 High St, Chatswood NSW 2067, or Ferguson Transformers Pty Ltd, 181-183 Hawke St, West Melbourne Vic. 3003.



IRVING ELECTRONICS

425 HIGH STREET, NORTHCOTE 3070, MELBOURNE, (03) 489-8131

1408 LM1458 UA1488 UA1489 MC1495 MC1496L

LM1558 LM1596 LM1380

LM2902 LM2917 8PIN

LM2917

CA3028 LM3039 CA3046

3065 LM3080 LM3089 CA3130T CA3130E

CA3140 3401 3611

LM3900

4136

M425

LM3909 LM3914N

1.50 1.50 2.20 3.50 3.50 2.20 .50 1.70 .80 .40 .90 .70

2.20

.60 .60 1.20

2.80 3.90 1.20 3.10 1.40

1.30 12.40 3.20

.90

1.80

70

LH0042 CH LH0070 LH0071 TL071 TL072 TL082 TL082 TL082 TL082 TL082 TL082 LM301-H LM301-H LM307-H LM307-H LM308-H LM308-H LM308-H LM310-H LM311-H LM312-L LM322 LM305-L LM305-L LM308-H LM308-H LM310-H LM310-H LM310-H LM310-H LM310-H LM311-H LM311-H LM311-H LM311-H LM312-L LM322-L LM325-L LM325-L LM326-L LM328-L LM338-L LM348-L LM3

LM339 LM348 LM349 LF351-N

1.00 .80 .60 1.50 1.50 1.40 1.50 .55 1.60 1.60 1.60 2.00 2.00

.95 .95 1.00

40

4078 4081 4082

4089

40097 40098 40175

74C02

74C SERIES 74C100

1.80 4.10 2.40 2.65 1.70 1.80 4.10 1.70 1.10 2.40 4.90 1.50 1.50 7.30 11.40 1.40 1.40

2.80 3.10 1.80 .90 1.70 .45 1.20 3.90 1.40 1.80 1.40 .70

.90 1.00 3.90 1.40

7451 7453 8T26

9300 9307

7483

7493

ELECTRONIC COMPONENT SUPPLIERS, DESIGNERS & MANUFACTURERS. RITRONICS WHOLESALE (03) 489-7099. MAIL ORDERS (03) 481-1436.

For heavler it freight on. Pri catalogues. M	WIRE WI 8 Pin 14 Pin 16 Pin	10 RAP 3-1 1-1 1.0 1.1	0 .90 0 1.00	2: 6: 1: 1:	900uf 800uf 0,000uf 0,000uf 0,000uf 5,000uf	40V 16V 16V 25V 40V				
SUPER S 2708 2716 2732 6800 6802 6809 8085 8080 6821 280P10	\$ 4.50 \$ 4.90 \$ 8.00 \$ 7.90 \$11.00 \$22.00 \$ 7.00 \$ 3.50 \$ 5.00	BU326 Z80S10 1771 1791 1795 4116 21.14 TA7205 100 Red Ledt BUX80 BU126		\$ 1.90 \$21.00 \$19.00 \$59.00 \$59.00 \$ 1.95 \$ 2.50 \$ 3.30 \$ 9.00 \$ 3.90 \$ 1.90	74LS40 74LS42 74LS47 74LS48 74LS49 74LS51 74LS54 74LS55 74LS58	.50 .75 .85 1.00 1.00 .40 .50 .55	81LS97 TRANSISTOR 2N301 2N657 2N930 2N1613 2N1711 2N1893 2N2219A	2.10 3S 2.20 .60 .60 1.10 .50 1.00	2N5874 2N5961 2N5963 2N6027 3N201 AC127 AC128 AC187 AC188	1.4 .3 1.1 .6 .9 .7 .7
CMOS 4000 4001A 4001B 4002 50 4000 4001B 4000 50 4000 50 4000 4000 50 4000 40010 50 40010 50 40011 400 40011 40012 50 40011 40013 80 40014 4015 50 4016 70 4017 1.50 4018 1.50 4019 60 4010 50 4020 4021 1.10 4022 1.20 4021 1.10 4023 70 4024 1.00 4025 4023 1.20 4024 1.00 4025 4023 4024 1.00 4024 1.00 4025 4027 60 4028 90 4029 1.20 4030 4031 2.20 4031 2.20 4030 4031 2.20 4031 2.20 4034 4044 7.20 4044 7.20 4044 7.20 4044 7.20 4044 7.20 4044 7.20 4044 7.20 4044 7.20 4044 7.20 4044 7.20 4044 7.20 4046 8.60 4050 4051 8.60 4060 8.60 4060 8.60 4060 8.60 4070 8.60 4071 8.60 4075 8.60 4075 8.60 4076 8.60 4077 8.60 4077 8.60 4077 8.60 4077 8.60 4077 8.60 4077 8.60 4077 8.60 4077 8.60 4077 8.60 4077 8.60 4077 8.60 4077 8.60 4077 8.60 4077 8.60 4077 8.60 4077 8.60 4077 8.60 4077 8.60 4077 8.60	74C04 .40 74C08 .40 74C10 .40 74C10 .40 74C14 .90 74C20 .40 74C32 .40 74C32 .40 74C32 .75 74C73 .75 74C73 .75 74C78 .75 74C86 .80 74C93 1.40 74C93 1.40 74C93 1.40 74C93 1.50 74C93 1.40 74C93 1.40 74C93 1.00 74C93 1.40 74C93 1.00 74C93 1.00 74C93 1.00 74C93 1.00 74C150 .90 74C160 .90 74C164 1.10 74C174 .80 74C175 1.00 74C176 1.00 74C195 1.00	LF356-AN 1.10 LF357 1.10 LM358 .70 LM358 .70 LM374 5.40 LM377 2.90 LM377 2.90 LM377 2.90 LM378 .1.10 LM378 .1.50 LM380 8PIN 1.30 LM380 8PIN 1.30 LM380 .1.50 LM318A-N 2.40 LM387 1.30 LM388 1.80 LM387 1.30 LM389 5.00 LM387 1.30 LM399 1.00 LM399	UA4558TC 1.40 MM5837 2.50 LM7555 1.80 Me10116L 95 LF1374-11 0.00 DS75452 1.40 T75491 1.40 T75491 1.40 T75491 1.40 T75492 1.40 T74500 80	7494 996 7495 45 7496 80 7497 2.50 74107 80 74116 2.20 74116 2.20 74121 4.5 74126 80 74125 80 74126 80	74LS73 74LS75 74LS76 74LS76 74LS76 74LS83 74LS86 74LS86 74LS96 74LS92 74LS93 74LS93 74LS93 74LS107 74LS107 74LS107 74LS108 74LS113 74LS112 74LS113 74LS112 74LS12 74LS12 74LS12 74LS12 74LS13 74LS15 74LS16 7	.55 .60 .60 .60 .50 .50 .50 .50 .50 .50 .50 .50 .50 .5	PN2222 PN2423 PN2222 2N2463 2N2484 2N2647 2N2694 2N2904 2N2905 2N2906 2N2906 2N2907 2N3053 2N3502 2N3502 2N3503 2N3564 2N3569 PN3566 PN	.30 .35 .65 .70 1.10 .80 .90 .40 1.20 .30 .30 .30 .30 .30 .30 .30 .30 .30 .3	AD149 AD161 AD161 BC319 BC327 BC338 BC337 BC338 BC547 BC548 BC549 BC638 BC639 BC639 BC639 BC639 BC639 BC638 BC639 BC639 BC639 BC638 BC639 BC639 BC638 BC639 BC639 BC639 BC638 BC640 BC771 BD138 BD138 BD138 BD138 BD138 BD138 BD140 BD234 BD234 BD647 BD658 BD647 BD658 BF173 BF195 BF195 BF199 BF336 BF458 BF458 BF458 BF458 BF458 BF458 BF458 BF458 BF459 BF458 BF459 BF337 BF458 BF458 BF458 BF458 BF458 BF459 BF458 BF459 BF458	2.5.1.7.1.7.1.3.3.3.3.3.3.1.1.1.1.1.2.2.2.3.3.3.3.1.1.1.1
4081 .60 4082 .60	UAA170 3.50	LM1458 .60	7444 1.20	74368 1.00 8T96 1.80		.80	2N4354	.30	FT3055	

.60 1.80 1.20 .60 .60 .60 .60 .65 1.80 .80 .60 2.60

70 55 60

9368 9370

9370 2
741:S SERIES
741:S01
741:S03
741:S03
741:S05
741:S08
741:S08
741:S08
741:S11
741:S11
741:S13
741:S14
741:S12
741:S12
741:S12
741:S12

74LS22 74LS26 74LS28

74LS30 74LS32 74LS33 74LS37

74LS38

1.70 .80 1.10 .65 1.10 1.30 .90 .90 .80 80 1.00 1.30 1.75 2.00

OIP SWITCHES SPST

SD3 SD4 SD5 SD6 SD7 SD8 SD9

	SD10	10	3.00	E	LECTRO.	40V	6.50	Price per	metre 1-9 10+
et	WIRE WE			61	900uf 900uf	16V	6.40	10 Way 12 Way	.90 .00 1.00 .90
e	8 Pin	1-9		10	0.000uf	16V 25V	9.00 9.50	16 Way	1.20 1.10
-	14 Pin 16 Pin	1.10	0 1.00		0,000uf 5,000uf		11.90 12.00	20 Way 40 Way	1.70 1.69 3.20 3.00
									8295 25.00
	74LS40 74LS42	.50	81LS97 TRANSISTOR	2.10	2N5874 2N5961	1.40	TIP32C	1.00 1.10	DM8578 3.50
	74LS47	.85	2N301	2.20	2N5963	1.10	TIP34A TIP24B	1.20	Ay-5-2376 19.56 8748A 99.00
	74LS48 74LS49	1.00	2N657 2N930	.60	2N6027 3N201	.90	TIP42B	1.10	8755A 99.00
	74LS51 74LS54	.40	2N1613 2N1711	1.10	AC127 AC128	.70	TIP110 TIP120	1.30	MCT2 .00 MCT6 3.30
	74LS55	.55	2N1893	1.00	AC128 AC187	.70	TIP2955 TIP3055	1.20	MCT275 1.50
	74LS58 74LS73 74LS74	.65	2N2219A PN2222	.60	AC188 AD149	2.50	VN 88AF	2.50	MCC671 3.00 4N28 .85
.90	74LS74 74LS75	.60	PN2222 2N2463	.30	AD161 AD162	1.70	MICRO ADCO 8	CHIPS 00 12.00	4N33 1.20 4N26 .85
.60	74LS76	.50	2N2484	.65	6C318	.30	DACO 0		MM80C95 .90
.80	74LS78 74LS83	1.00	2N2646 2N2647	1.10	BC319 BC327	.10	2102 35	0 NS 2.00	80C96 .90 MM80C97 .90
.60	74LS85 74LS86	1.00	2N2894 2N2904	.80	BC326 BC337	.30		0 NS1.40 0 NS1.40	8098 .90 OPTOCOUPLERS
.45	74LS90	.70	2N2905	.40	BC338	.30	2111	8.60	MCT2 1.00
.65	74LS92 74LS93	.90	2N2906 2N2913	1.20	BC547 BC548	.15	2114 15 NS	11.15	MCT6 3.30 MC275 1.50
.55	74LS95 74LS96	1.55	PN2907 2N3053	.30	BC549 BC549C	.15		0 NS3.90 0 NS3.50	MCC671 3.00
.80	74LS107	.60	2N3054	.90	BC557	.16	8-31	3.30	4N28 1.00 4N33 1.20
.85	74LS109 74LS112	.60	2N3055 2N3301	.90	BC558 BC559	.16	32 up 2513	3.10 14,50	4N26 1.00 VOLTAGE
.00	74LS113 74LS114	.65	2N3440 2N3502	1.10	BC637 BC638	.25	2516 2532	55.00 69.00	REGULATORS
.20	74LS122	.50	2N3503	.70	BC639	.00	2650	23.00	78L05 .40 LM341P-5 .80
.60	74LS123 74LS125	.75	2N3563 2N3564	.30	BC640 BCY70	.85	2708 2716	0.50 12.00	7805 1.00 7905 1.70
.70 .20	74LS126 74LS132	.70	2N3569 PN3565	.30	BCY71 BD115	1.50	4116 5101	5.50 9.00	LM309K 1.20
.90	74LS133	.50	PN3566	.30	BD135	.70	MM520	4 12.50	7805K 2,10 LM323-K 6,90
3.00	74LS136 74LS138	1,20	PN3567 2N3568	.30	BD136 BD137	.70 .70	MM522 MM530	7 18.00	78H05KC 8.50 LM341p-8 .80
.00	74LS139 74LS151	.85	2N3638	.30	BD138 BD139	.70 .70	MM530 MM531	9 6.50	78L12CP .40
1.50	74LS153	.60	2N3639 2N3640	.30	BD140	.70	MM536	9 2.60	79L12 .65 LM341P12 .75
.60	74LS154 74LS155	1.50	2N3641 2N3645	.30	BD235 BD234	.65	5387 MM 53 9	0.50 5 6.50	7812 1.00 7912 1.90
.85	74LS156 74LS157	1.00	PN3642 PN3643	.30	BD237 BD262	1.20	6502 6508	10.50 5,50	7812KC 2.15
.60	74LS158	.70	PN3644	.30	BD301	.75	6520	5.50	7912KC 2.60 79H12KC 8.00
.60	74LS160 74LS161	.85	2N3646 2N3692	.30	BD302 BD263	.75 1.25	6522 6523	10.00 17.00	78L15 .35 79L15 .65
.90 1.10	74LS162	1.00	2N3693 2N3702	.35	BD435 BD646	.75 1.70	6551 MC690	17.00 17.00 P 9.00	LM341P15 .80
1.10	74LS163 74LS164	1.30	PN3694	.30	BD647	1.80	MC680	13.60	7815 1.00 7915CT 1.80
.90	74LS165 74LS168	1.90	2N3704 2N3709	.30	BD675 BDV64B	4.50	MC680 6810A	4.90	7915KC 2.60 78H15KC 6.50
.90 3.75	74LS169 74LS170	1.90	2N3713	2.20	BDV65B BF115	4.50	6820 6821	5.50 6.00	78L18 .35
1.20	74LS173	.90	2N3819 2N3866	2.00	8F173	.70	6850	5.15	7818 1,40 78L24 .35
1.00	74LS174 74LS175	.90	2N3904 2N3906	.30	BF180 BF195	.70	6852 7106	6.40 12.60	79L24 .65
1.70	74LS181	2.50	2N4030	1.10	BF198	.30	7107	15.00	LM371T 2.40
1.10	74LS189 74LS190	3.80 1.30	2N4032 2N4033	.55	BF199 BF336	.80	7210 280 CP	13.20 U 14.00	LM337T 3.80 LM317K 4.50
.65	74LS191 74LS192	1.10	2N4036 2N4037	1.00	BF337 BF458	.90	Z80 P1	PU 16.00 0 13.80	LM337K 5.90
1.10	74LS193 74LS194	.05	PN4121	.30	BF494 BFX85	.40	280A P 280 CT	10 16.50	78HGKC 10.50
1.30	74LS195	.80	2N4233 2N4235	1.60	BFY50	.90	Z80A C	TC 16,50	78P05 16.50 BRIOGES
.90	74LS196 74LS197	1.25	2N4236 2N4248	2.20	BFY90 BSV17	1.30	Z80 DN Z80 S1	A 40.70 0/0 56.90	VM48 1.50
.90	74LS221	1.10	PN4249	.30	BU126	3.00	Z80 S1	0/1 56.90 0/2 56.90	W02 .60 W04 .60
.80	74LS245 74LS247	2,35	2N4258	.30	BUX80	7.90	Z80A		KHPC02 2.00 KBP602 2.50
1.00 1.00	74LS249 74LS251	1.30	2N4292 2N4354	.70		1.40	280A	63.00	KBP604 2.60
1.80	74LS253	.90	2N4355	.30	MEL12	.90	S107	63.00	KBP606 2.80 KHPC1002 2.60
1.75	74LS257 74LS258	.65	2N4398	5.00	BU326A MJ2955 MJ4032	3.40 1.00	S10/2	63.00	KBPC1004 3.20 KBPC1006 3.20
2.00	74LS259 74LS260	2.45	2N4401 2N4402	.50		7.40 3.40	8035 INS805	27.00 15.00	MDA3501 3.20
.40	74LS266	.90	2N4403	.50	MJ4035 MJ4502	6.90	INS808 P8085		MDA3504 3.40
.40	74LS273 74LS279	.65	2N4906	2.80	MJE340	1.20	8155	22.00	DISPLAYS MANZA 6.30
.40	74LS283 74LS290	1.15	PN4868 2N5088			1.70	8165 8205	5.00	MAN72A 2.20
.40	74LS293 74LS295	.65 1.15 1.10 1.15 1.60 1.00	2N5089 2N5179		MJE295 MJE8055 MJE3521		P8212 8214	4.00 0.00	MAN74A 2.20 MAN52A 3.40
.40	1741 S208	1.00	2N5303	3.30	MJ15003	4.00	8216	5.90	MAN82A 3.40
.40	74LS352 74LS353	1.30	1.06.0417	.80	MJ15003 MJ15004 QF102 MPF131	4.00	8224N 8224	5,50 7,50	MAN6740 3.60
.90	74LS365 74LS366	.50	2N5458 2N5459	.70	MPF131 MPSA05	1.40	8226	5.90 9.50	MAN8610 3.30 MAN8640 3.30
.40	74LS367	.90	2N5461 2N5484	.70	MPSA06	.60	8238	8.00	TIL306 12.00 DL704 2.20
.40	74LS368 74LS373	1.50	2N5485	.70	MPSA12 MPSA14	.60	8251	8.00 14.00	DL707 2.30
40	74LS374 74LS386	1.70	2N5486 2N5769	.70	MPSA42 MPSA56	.60	INS825	1 6.50 19.50	DL747 3.40 DL750 4.00
.40	74LS670	2.70	2N5770	.25	MPSA92	.60	8255A	8.60	FND357 1.80 FND500 1.80
	81LS95 95H90	11.50	2N5830 2N5831	.25	MRF475 TT318	4.40	8259	99.00	FND507 1.80
.50	11C90 81LS96	19.50	2N5856 2N5873	.30		1.00	8275	99.00 99.00	
.50	31030	4.10	540013	- North	111 320	, 50	0510	33.00	

12.90 23.00 23.50 23.50 23.50 21.50 20.50

25V 40V 35V 46V

16V 10V

22,000uf 22,000uf 27,000uf 33,000uf

68 000ut

MULTISTRANO

RIBBON CABLE

1.40 1.60 1.70 1.60 2.10 2.40 2.70

1.50 1.80 1.90 2.00 2.20 2.60 2.90

COMPUTER GRADE

20 Pin 22 Pin 24 Pin 28 Pin 36 Pin 40 Pin

1.60 1.70 1.90 2.30 2.40 2.50

Printout



Graphics printer package suits Apple

Datatel, agents for Micro Peripherals Inc., recently announced the availability of the first of a series of products designed to greatly enhance the present capabilities of small computer systems using the MPI series of graphic printers.

The AP-PAK (short for applications package) product line consists of hardware and software products designed specifically for each computer system.

This initial release is the Apple AP-PAK for the popular APPLE II and contains an Auto Plot printer control card, interface cable, MPI-developed software programs and instruction manuals.

The Apple AP-PAK gives the Apple owner the ability to use all the graphic capabilities of the Model 88G or 99G graphics printer. With the Apple AP-PAK you can print an unlimited number of character fonts, large headlines, intermix type

fonts on a line, do graphic dumps of HI-RES files, automatically generate individualised computer letters, and many more things that have till now been difficult or impossible with other printer systems.

In addition, the package comes with Letter Post and Font Writer software, plus a series of demonstration programs that illustrate the versatility and usefulness of graphic printing for the Apple user. The Apple AP-PAK will be available in Australia at around \$150 plus tax.

Further details may be obtained from: Datatel Pty Ltd, 3 Ragian Street, South Melbourne Vic. 3205. (03)690-4000.

New switchmode computer power supplies

Two new switchmode computer power supplies by Boschert Inc were released here recently by Amtex.

The models XL51 and XL53 feature a 3.7 kV isolation spec and have been designed to eliminate noise and interference problems.

The XL51 delivers 40 W, commonly required by dumb terminals, while the XL53 delivers 65 W, generally required by smart terminals. Both are four-output designs -+5 V, -5 V, +12 V, -12 V — and are said to be suitable for Apples (and obviously, the 'Concorde'). Each employs open-frame construction and features a new proprietary

regulation and low ripple and noise, the makers say.

The XL51 measures 197 x 108 x 57 mm, while the XL53 is 12 mm longer. Both have short circuit and input surge current protection, Input voltage range is selectable for either 90 - 132 Vac or 180 - 264 Vac. They can be used to power CRTs. micros, mini-floppy drives, cassettes and small printers.

One-off price is \$172 for the XL51 and \$210 for the XL53. They are available ex-stock from Amtex current-controlled Electronics, P.O. Box 285, Chatsfeedback network to achieve tight wood NSW 2067. (02)411-1323.

TURTLE TALK™ \$240.00 + **Tax** Speech Generation at an incredibly low price

For Plugging into the Tasman Turtle™ to give the world's first talking robot for general use, or as a stand alone board for special projects, talking keyboards, aids for disabled or linguistic experiments.

 Vocabulary expansion by simply plugging in more ROMS ● Standard 143 word vocabulary all the letters of the alphabet and all numbers ● Expandable to approx. 600 words ● Unlimited combinations of words to form phrases, sentences, etc.

THESE FEATURES ALLOW PHONEME RECONSTRUCTION

Interrupt facility to use the start of words • Mute facility to allow use of the internal parts of words • Command facility allows words to be cut short • Prefix and suffix words for combinations

All circultry on board for interfacing, ROM expansion, power supplies and audio amp.

EDUCATIONAL

ROM's with French, German, Italian and other languages can plug in also. Have many languages on the one board! Both American and European

English available. Spelling is determined by the programmer. Comprehensive Manual with applications included.

INTERFACING CIRCUITING ON BOARD

Two Interfacing methods can be used with many variations for each:

— Data Control Interfacing uses multiplexed data bus.

— Direct Control Interfacing uses parallel port control pins.

Can be used with all popular micro-computers including System 80, TRS 80,

Apple II, Superboard II, etc.
Can even be used as stand alone board with discrete circuitry or switches.

Have your message spoken to visitors at the door while you are away. Have the radio tell you what station it is on.

INDUSTRY

Suitable for process control and alarm warnings.

Uses simple POKE and PEEK instructions. One line of programming for any

ELEXIBLE YSTEMS 219 Liverpool Street, HOBART, Tasmania. 7000. Australia. Ph (002) 34 3064

TASMAN TURTLE & TURTLE TALK ARE TRADE MARKS OF FLEXIBLE SYSTEMS

PERFORMANCE: DECISION 1



Microtrix proudly presents the entire range of MORROW DESIGNS IEEE 696 S100 products. They represent an integrated set of high performance, state-of-the-art boards and systems.

Decision 1

The Decision 1 is an attractive, versatile, IEEE 696 S100 computer utilising the advanced boards from MORROW DESIGNS. Whether you're building a single or multi-user system, the Decision 1 offers you a hardware/software combination unmatched in the field. Decision 1 is not simply an improved 8-bit microcomputer: it's a breakthrough. In both computing power and price.

Central Processing Unit

The CPU card, designed to function like an IBM 370° processor, features dynamic allocation of memory in 4K increments to 1 Megabyte; supervisor control of users; sophisticated trapping mechanism; and optional floating point processor.

DMA Floppy Controller

This controller is sheer brilliance! It implements full DMA as per IEEE 696 specifications, utilising an on-board Z-80A to supervise operations. Using MORROW's channel drive concept, operation is

not unlike the channel controllers which attach to IBM 370* mainframes, enchancing system throughput. Memory and I/O mapped controllers are also available.

DMA Hard Disk Controller

Second to none in the world for speed, size, and cost, this controller also employs the channel drive concept and DMA transfers. The fast Signetics 8X300 microsequencer is used to control all drive functions.

Micronix Operating System

A multi-user, multi-tasking operating system designed to operate on the Decision 1 with hard disks. Functionally equivalent to Bell Lab's UNIX, it also provides a CP/M emulator allowing use of all CP/M programs. Up to 15 users can be supported.

And More

Other products include a 64K static memory board with bank select and extended addressing; I/O cards; floppy disc systems; and 5, 10, 20, or 26 Megabyte hard disk systems.

Information?

Please write or phone for further information and pricing on these advanced products.

Product specifications are subject to change without notice
*IBM 370 is a trademark of IBM corp.

Decision 1 and Micronix are trademarks of Morrow Designs

microtrix



75 Grand Boulevard, Montmorency, 3094 Vic. Phone (03) 439 5257 Postal: PO Box 158 Hurstbridge, Vic. 3099.

Invest in your business future with Astra 20.

Lease this small business computer installed with your major application*

for only \$88 per week (includes sales tax and stamp duty)
This includes free training for yourself and your secretary or assistant

Almost everyone is making money selling microcomputers. BUT WILL YOU BE WASTING YOURS IF YOU DON'T CHOOSE THE RIGHT ONE FOR YOUR BUSINESS? THE GREAT HANIMEX NAME. WITH OVER 30 YEARS SUCCESSFUL TRADING TO BACK YOUR CHOICE. BRINGS YOU THE ASTRA 20! Its numerous application programmes are available to help you do better what you do best! Choose

Invoicing Debtors Sales

analysis ● Inventory management ● Creditors ● General ledger ● Sales order processing ● Simple to operate ● Expandable system

Many more desirable features.

and visit the Astra 20 Users Group Conference in Fiji ..at our expense!

After you install an ASTRA 20 from Hanimex you'll have the opportunity to join the Astra 20 Users Group Conference in beautiful Fiji in July '82 and relax while you find out more about the fabulous uses and applications of the Astra 20. We pay the air fare and accommodation on this educational and informative visit to Fiji! (This offer is valid for all Astra 20 orders accepted by Hanimex up to 30.6.82.)

* Your choice of one application provided free on installation.

* Or you can lease monthly for only \$380 which also includes sales tax and stamp duty. No residual on 5 year agreement.

MEANIMEXmeans business

Contact.. SYDNEY 938-0400 ● MELBOURNE 64-1111 ● BRISBANE 262-7555 ● ADELAIDE 46-9031 ● PERTH 34-4296

"For me,
FMS-80 means
my accounting
runs as
smoothly as
my fleet"

Tony Hillman
Hallmark Couriers

Your filing system wastes time and money. Here's the solution...

FMS-80

By early last August, Tony Hillman had problems. Tony heads the fastest growing courier service in Sydney. In just over 2 years his turnover had grown over 700%. Servicing the advertising industry, he knew speed, service and efficiency were crucial. He knew time meant money and he knew he was wasting it. A manual job record and accounting system was holding the company back; he and all the staff worked back until lam to get out the month's invoices. And because he had to pay his drivers fortnightly, his cash flow situation was getting difficult. He had to invoice fortnightly. Tony needed a solution. One which could cope with 387 clients and over 15,000 transactions per month and run his invoicing and accounts. And have the flexibility for future growth.

FMS80 was the answer for Tony. The FMS80 data management system gives him total integration of his day to day transactions and his accounts. No duplication, no chance of error. Fully automatic aging of debtors, automatic credit limits and automatic generation

of invoices. No costly tracking down of errors. FMS80 finds possible errors before they cost him time and money. FMS80's advanced report generator helps Tony look ahead. If there's going to be a cash flow problem in two weeks time, he knows now.

Expandability and flexibilty are the keys to FMS80's power. For Tony this has meant that when he needs an individual driver's report, his FMS80 can provide it. Now he's looking at incorporating trial balance and creditor's reports.

Whether he wants a daily tally of jobs, a weekly or daily breakdown by car or client, he can do it.

But what can FMS80 do for my business? For you, FMS80's power and flexibility might mean being able to carry out a stock valuation which normally takes two days in just two minutes. Or being able to add those crucial supplier codes you forgot the first time. With a lesser system this can be a problem.

Or maybe tailoring reports to have just the information in them that you want, or it might be FMS80's ability to work in

with WordStar", to produce text and chart reports.

FMS80's inbuilt maths function can provide you with summaries, price extensions and line totals.

If you already have an accounting program FMS80 will very likely tap straight into your existing files. This means flexible financial forecasting with complete control of future variables. Answer all those 'what if questions straight off your existing files. No rekeying of data. So if you think you have an application, contact us right away. We will show you how FMS80 will run in your application. FMS80 Data Management System \$995

WordStar is a trademark of MicrPro International Corp San Rafael Ca 94901



Dealer enquiries to: John F. Rose Computer Services Pty Ltd 33-35 Auchison Street. St Leonards, NSW 2065 Phone (02) 439 1220 Telex AA27901

Glover & Assoc. JFR/6



Lab Notes

Improved text display for video monitors

Modify your video monitor to uncramp the lines of text. Here are the principles and practical circuitry.

Graham Wideman

REMEMBERING WHAT we were all playing with ten years ago, there is no denying that today's personal computers are marvellous pieces of equipment, and whatever your brand preference, tremendous value for money. And that sentiment is doubled for those of us who use a computer for 'serious' purposes in our work. However, the serious user will notice that most personal computers sacrifice some degree of convenience of use for particular specialised applications. This is not surprising, as the manufacturers have tried to make their products as generally appealing as possible without unnecessarily increasing their prices with luxury features.

One such area is that of text display, where many personal computers 'trade in' some text readability in order to accommodate graphics capabilities. For many users this is of little consequence, but it becomes a major headache when using the computer for word processing, or even for long hours of programming. This article describes a method whereby a video monitor can be modified to counteract one of these shortcomings, and provide a display which will save your eyes and your temper.

Cramped lines

The problem which this article solves is that of 'cramped lines', where the lines of text are too close together to allow ease of reading or scanning. As an example, the author's computer, an Exidy

NOTES AND KEY FOR DIAGRAMS

POSITIVE POWER SUPPLY

CONNECTION TO GROUND

APPROXIMATELY

APPROXIMATELY

Sorcerer, is of all the popular computers one of the most suited to text processing because it displays 30 lines of 64 characters, lower case letters, underlined characters using the programmable character set, has an extra keypad for word processor function keys, and has built-in parallel and serial ports for a printer. When teamed with an Exidy or Vista disk drive (which require no expansion interface) the result is a system which performs admirably except for the display.

Each character in the display occupies an 8-by-8 dot matrix. The matrix squares butt up against each other both horizontally and vertically,

so that pictures made using graphics characters appear to have continuous lines with no gaps where the characters touch each other. Normal capital letters use 5-by-7 dots, which leaves three dots' worth of space between adjacent characters on the same line, but only one dots' worth between characters on adjacent lines. This is not very nice, but excusable. The big problem arises when using both upper and lower case letters, such as normal text. Then characters such as 'y' and 'p', which have 'tails' (descenders) hanging below the line, use the bottom row of dots in the matrix for these tails. Now there is no space between lines, and for example a 'g'

The problem which this article solves is that of "cramped lines", where the lines of text are too close together to allow ease of reading or scanning. As an example, the author's computer, an Exidy Sorcerer, is of all the popular computers one of the most suited to text processing, because it displays 30 lines of 64 characters, lower case letters, underlined characters using the programmable character set, has an extra revenue for word-processor function keys, and has built-in PARALLEL AND SERIAL PORTS FOR A PRINTER. WHEN TEAMED WITH AN Exidy or Vista disk drive (which require no expansion INTERFACE) THE RESULT IS A SYSTEM WHICH PERFORMS ADMIRABLY... except for the display.

Each character in the display occupies an 8 by 8 dot matrix. The matrix squares but up against each other both horizontally and vertically, so that pictures made using graphics characters appear to have continuous lines with no gaps where the characters touch each other. Hormal capital letters use 5 by 7 dots, which leaves 3 dots-worth of space between adjacent characters on the same line, but only one dot-worth between characters on adjacent lines. This is not very nice, but excusable. The big problem arises when using both upper and lower case letters, such as normal text. Then characters such as

You can turn this screen display into . .

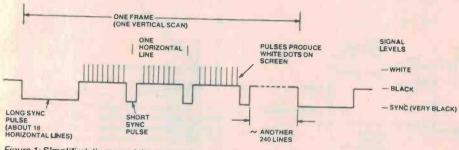


Figure 1: Simplified diagram of the composite video signal.

appearing above a "T" will touch. In addition, underlined characters are most unreadable, since they too use this bottom row of dots in the matrix. It is thus desirable to be able to introduce some more space between each row of characters.

More space

There are several methods which are potentially useful in obtaining the desired spacing. One possibility is to modify the computer so that it allows a picture scan-line (or two) in between each row of characters. This proves to be unfeasible in the case of the Sorcerer because its 30 lines of characters already occupy 240 of the approximately 256 scan lines that you might be able to squeeze onto your monitor, which doesn't provide even one spare line per row of characters. In any case, such a modification to the computer could be rather messy.

Consequently, it is logical next to look

shown was incorporated into a 'monitorised' TV set, and demonstrates the techniques involved.

Vertical sweep operation

Before proceeding to the design of the 'line uncramper' itself, it is necessary to describe the salient features of the vertical and horizontal scanning systems in

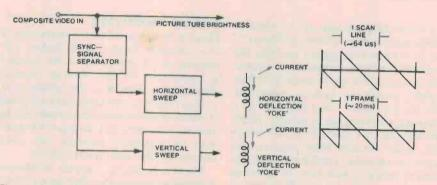


Figure 2: Conceptual picture of TV or monitor sweep sections.

at the video monitor itself to see if it could be modified to provide space between rows of characters. The answer is yes. The following description of how this is done is not a complete design for any particular monitor, but is instead intended to be adapted to whatever monitor you have. The simple circuitry

a typical monitor. The signal which is passed by your computer to the monitor is called 'composite video' and looks something like Figure 1 when displayed on an oscilloscope. The signal is 'composed' of three separate sets of information added together. They are: the actual picture information which tells where white dots are to appear on a line; the horizontal synchronising pulses which identify the beginning of a line and tell the monitor to start a new line at the left side of the screen; and the vertical synchronising pulses which tell the monitor to start a new frame at the top of the screen. What happens to these signals is shown in Figure 2.

The electron beam inside the picture tube is scanned from side to side and from top to bottom by two sets of electromagnets, called the horizontal and vertical 'yokes' respectively. An electromagnet deflects the electron beam away from the centre of the screen by a distance which is more or less proportional to the amount of current flowing through the magnet coil. Thus it is not surprising that in order to provide a smooth sweep rate over the screen followed by a rapid retrace to the starting position, the current through the coils in both horizontal and vertical cases is a sawtooth wave shape, as Figure 2 shows.

The problem which this article solves is that of "cramped lines", where the lines of text are too close together to allow ease of reading or scanning. As an example, the author's computer, an Exidy Sorcerer, is of all the popular computers one of the most suited to text processing, because it displays 30 lines of 64 characters, lower case letters, underlined characters using the programmable character set, has an extra KEYPAD FOR WORD-PROCESSOR FUNCTION KEYS, AND HAS BUILT-IN FARALLEL AND SERIAL PORTS FOR A PRINTER. WHEN TEAMED WITH AN Exidy or Vista disk drive (which require no expansion INTERFACE) THE RESULT IS A SYSTEM WHICH PERFORMS ADMIRABLY... except for the display.

Each character in the display occupies an 8 by 8 dot matrix. The matrix squares but up against each other both horizontally and vertically, so that pictures made using graphics characters appear to have continuous lines with no gaps where the characters touch each other. Normal capital letters use 5 by 7 dots, which leaves 3 dots-worth of space between adjacent characters on the same line, but only one dot-worth between characters on adjacent lines. This is not very nice, but excusable. The big problem arises when using both upper and lower case letters, such as normal text. Then characters such as

... this screen display. Letters on adjacent rows no longer touch, and a screenful of text (only a small area is shown here) becomes far more easily readable.

Lab Notes

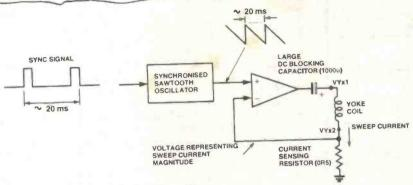


Figure 3: Simplified look at vertical sweep section.

A more detailed look at the vertical sweep section is provided by Figure 3. The synchronising signal controls the frequency of the sawtooth oscillator. The sawtooth voltage is amplified, then applied across the vertical yoke coil. The output from the amplifier is a sawtooth-like waveform which varies between, say, 1 V and 7 V. However, the yoke must conduct both positive and negative currents in order to deflect the electron beam up and down to cover top and bottom of the screen. The vertical amplifier cannot generate a waveform with both positive and negative voltages, since it is supplied with only a 'single-sided' positive power supply. Hence a large dc blocking capacitor is inserted so that the voltage applied to the yoke averages out to zero and thus must have both positive and negative parts, say -3 V to +3 V.

A small-value resistor (typically half an ohm) does little to reduce the sweep current through the yoke to ground. Instead, the small voltage generated across it is used as a measure of the yoke current, and is fed back to the negative input of the sweep amplifier. Here it is compared to the intended sawtooth, and any correction is made. The result is that a sawtooth current is supplied through the yoke, and a sawtooth voltage may be observed at the 'top' of the current-sensing resistor. However, the voltage waveform observed at the top of the yoke (output from the capacitor) is a somewhat distorted sawtooth because the yoke coil has inductance.

This is a simplified description of how the vertical sweep section works, but it points out the three components (yoke, dc blocking capacitor and current-sensing resistor) which are important to the line uncramper. If you are contemplating modifying your monitor then you must be able to locate these three components both inside the monitor and on the monitor circuit diagram.

Sweep modifying

Having recognised that the deflection of the electron beam (and hence the spacing of the scan lines on the screen) is controlled by the current flowing through the yoke, it is straightforward to conclude that we could add a little bit of extra space between the bottom of one row of characters and the top of the next row by somehow altering the yoke current at the appropriate instant.

Figure 4a shows a graph of normal vertical sweep current during a portion of a frame (about 20 lines' worth), and the relative spacing of the picture lines. It would be possible to add current in steps after each character row, as shown in Figure 4b (one character row here is shown as consisting of eight lines, as would be the case for the Sorcerer). This would provide the desired space between character rows; however, all the additional spaces would add to the total picture height, possibly making the picture too high for the screen even with the monitor's picture height adjustment set to minimum. In any case this arrangement would require readjustment of picture height when switching between graphics and text modes.

The basic solution lies in Figure 4c. Here, each set of eight lines belonging to one row of characters is vertically squeezed together. This makes the characters less tall, the skrinkage leaving the desired space between character rows. Figure 4c also shows the waveform of the basic current to be added to the normal yoke current to achieve this result.

The circuitry

Now the actual line uncramper circuitry can be discussed. The circuitry has been broken into sections so that the function of each can be clearly understood, and so that, where necessary, modifications can be made simply. Figures 5 to 11 show these circuit

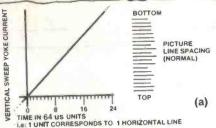


Figure 4a: Graph showing the vertical yoke current during a portion of the sweep. Beside the graph is a representation of the spacing of the scan lines with this normal (unmodified) sweep current.

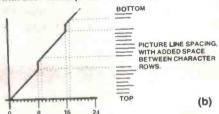


Figure 4b: Graph shows the effect of adding a step of current after each character row. Note the spaces in the scan lines.

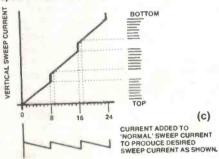


Figure 4c: In this graph the scan lines for each character row are vertically squeezed together to obtain a space between rows. The current to be added to the normal yoke current is shown beneath.

modules.

The line uncramper needs to be supplied with power. This can most readily be obtained from the monitor itself, as shown by Figure 5. Needless to say, it is assumed that the monitor or TV set in question is a transistor or IC type and has such voltages available. (Modification of valve type monitors is not recommended, both from safety and practicality viewpoints.) The 'power supply' circuitry filters the supplied voltage so that any noise on the monitor's supply line will not interfere with the line uncramper, and perhaps more importantly, vice-versa. The voltage supplied to the line uncramper can be anywhere between 9 V and 15 V; the components are not very fussy.

Horizontal and vertical signals

The line uncramper needs to be informed of the start of each horizontal line (so it can count them) and the start

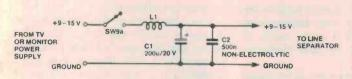


Figure 5: Schematic of 'power supply' for Line Uncramper.

of each picture frame (so it can properly register the spaces between character rows). To facilitate this, signals are taken from the horizontal and vertical sections and conditioned into nice pulses for use by the rest of the circuitry. This job is done by the circuits shown in Figures 6 and 7. In the TV set which the author modified, a 0 V to -10 V pulse was found in the horizontal sweep section. The horizontal pulse conditioner converts this first to a +10 V-to-0 V pulse (components C3, R1, D1, D2) then generates a 10 us pulse on the falling edge of the input pulse (D3, R2, C4) which is inverted and squared up by IC1a. (Note the use of Schmitt triggertype gates. These give more 'positive' switching action, which is important when attempting to change relatively slowly varying signals into digital pulses. Although the 4093 is shown, any CMOS Schmitt inverters will do).

The vertical signal used was taken from the yoke (point VYx1 on Figure 3). This signal is less 'nice' than the horizontal signal used, and its pulse conditioner consequently is fancier. The waveform is a sort of sawtooth with a pulse on top of each peak, and it measures 1 V to 7 V. This is 'floated' by C5, and the average voltage adjusted by RV1 and R3 (i.e. the signal is moved up or down) so that the signal which feeds into IC1b produces a stable and reliable pulse at IC1b's output, as shown. This pulse triggers a pulse generater (C6, D6, R6, RV2 and IC1c) whose output pulse width is 60 us ±30 us approximately. (Pulse width adjusted by RV2.)

This gives us two nice pulses indicating the start of the horizontal and vertical sweeps. It is quite likely that the signals available in your monitor or TV will differ from the ones shown here; you will have to try to find signals that you can use either by studying the monitor circuit or prodding around with an oscilloscope. The techniques shown in Figures 6 and 7 are quite generally applicable and should be useful in most cases. In any event, your input signal conditioners should provide the same kind of pulses for the subsequent circuitry to work with.

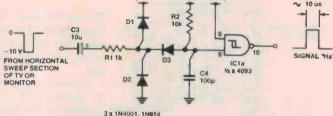
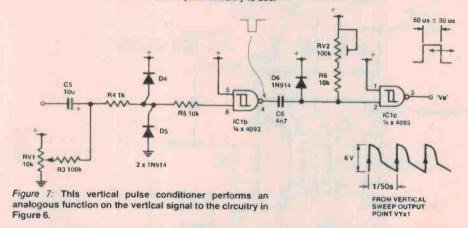



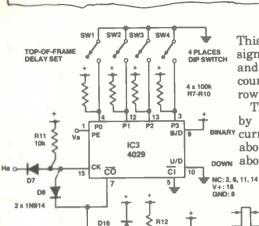
Figure 6: This circuit is the horizontal pulse conditioner, taking a signal from the monitor and producing a well-defined pulse at the beginning of a scan line for the subsequent circuitry to use.





The Line Uncramper fits neatly into a small metal box attached to the side of the TV set/monitor. The circuit board is supported by the rotary switch only. Connections to the TV set pass through a hole behind the board through the box and TV set cabinet walls.

Lab Notes



This short pulse, 'T', serves both as the signal to put a space in the display scan. and also presets IC4 again ready to count the lines in the next character

The remaining circuitry is triggered by pulse 'T' to provide the required BINARY current to the yoke. First, some words about current sources and sinks, and DOWN about how to supply current to the yoke.

20 us PULSE TO SYNCHRONIS FIRST CHARACTER ROW D16 1N914 IC1d D10 SCAN-LINES-PER-CHARACTER 4 PLACES DIP SWITCH D11 R13-R16 IC4 U/D D9 1N914

Figure 8: The timing circuitry is the real heart of the Line Uncramper. It determines where the first space will appear on the screen, and the number of scan lines between subsequent spaces.

Timing

The purpose of the section shown in Figure 8 is to generate a pulse which indicates that a space is to be made in the screen scanning. It therefore must determine where the first space must occur, and then must repeatedly signal a space after the bottom of each character row. Counter IC3 handles the first part of this task. The pulse from the vertical signal conditioner, 'Va', loads this counter with the number set on DIP switches SW1 to 4. The counter is set up to count in binary, and to count downwards, and it counts the horizontal pulses 'Ha'. When it counts down to zero its 'carry' output synchronises the second counter IC4 by presetting it (via pulse generator C7-D16-R12-IC1d, and then D10) with the value on DIP switches SW5 to 8. This value is the number of lines in a character, which for the Sorcerer is eight or 1000 binary (SW8 open, SW7 to 5 all closed). IC4 also counts downward, and each time it reaches zero its 'carry' output triggers a pulse generator (D9, R18, C8, IC2a).

Current sinks

Some current sources and sinks are shown in Figure 11. In each case the collector lead (marked 'c'), if connected to some other circuit, is able to supply (source) or draw away (sink) a predetermined amount of current, without affecting the voltage present on that other circuit (within limits). In Figure 11a, for example, the current drawn away is labelled Ic (collector current). For our approximate purposes, Ic is the same as Ie. Ie in turn is determined by Ohm's Law to be the voltage across resistor R, divided by R. The voltage across R is Vb, less the fixed baseemitter voltage of 0.6 V. Consequently, by setting Vb we can determine Ic. As a formula:

 $I_c = (V_b - 0.6)/R$

The formula for Figure 11b is the same, while those for Figures 11c and d are similar except that there are two base-emitter voltages, and hence the formula is:

Ic = (Vb - 1.2)/R

(These circuits, of course, only work

for positive values of Ic.

The advantage of the two-transistor design is simply that about 50 to 100 times less base current (Ib) is required to operate it. The limit within which these circuits must operate is that the voltage on the circuit to which the current sink or source is connected must allow at least a certain minimum voltage from collector to ground (11a and 11c) or from collector to the positive supply V+ (11b and 11d). This minimum is Vb-0.4 V approximately.

Uncramper outputs

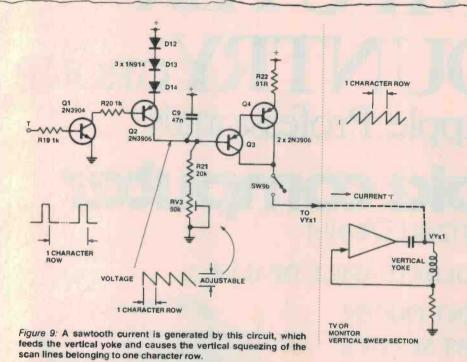
Now, looking back to Figure 3, what we are attempting to do is to add to, or subtract from, the current flowing in the yoke. Increasing the current through the yoke can be done by feeding more current into point VYx1, or drawing more current away from VYx2. In the first case a current source would be attached to VYx1, while in the second a current sink would be attached to VYx2. The second of these two is not feasible since the small voltage across the current-sensing resistor is insufficient for a current sink to operate.

To reduce the current through the yoke, a current sink may be attached to VYx1, or a current source attached to VYx2. (It may be thought that where the current added or subtracted affects the voltage across the current-sensing resistor, the negative feedback would cause the vertical amplifier to 'correct' for the difference and cancel the desired addition or subtraction. This does not happen because in fact the amount added or subtracted is relatively small, and the indicated feedback loop is not the only feedback path.)

The basic sawtooth current to be added to the yoke is generated by the circuit of Figure 9. Here, the pulse 'T' turns on Q1 and Q2 for a short time. Q2 forces the voltage across C9 to about 2 V. When Q2 turns off, C9 slowly charges via R21 and RV3. The repetition of these events results in a sawtooth waveform at the base of Q3, the height of which is adjusted by RV3. This sawtooth voltage controls a current source (Q3, Q4, R22) which supplies a sawtooth

current to the yoke.

That should finish the job. Unfortunately, the sawtooth current source is not able to force the drop in current at the end of each tooth to occur fast enough, due to the slowing effect of the yoke's inductance. The result is that the space which should occur between scan



yoke for a few microseconds.

Switch SW9a-b-c turns on the power to the uncramper, and connects the two current sources to the monitor.

Construction

Any construction method which you have found satisfactory for digital circuitry should be appropriate for the line uncramper. The author's prototype was constructed on Veroboard and mounted in a small metal box attached to the side of the TV set/monitor. Rotary switch SW9 is mounted on the front of the box, and supports the circuit board. Wires into the TV pass through a hole drilled through the box and TV walls.

Adjustment

An oscilloscope will probably already have been needed to find the necessary horizontal and vertical signals in the monitor, and will be required now for setting up the uncramper. First set all

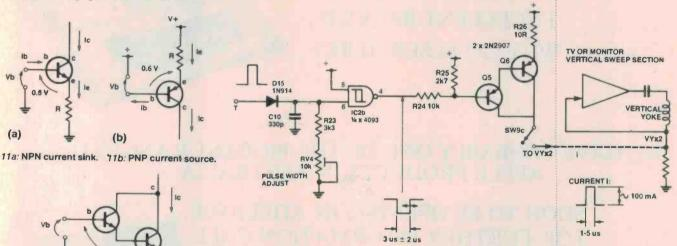


Figure 10: This circuit sends a pulse to the yoke to make the between-row step in the scan occur sharply.

(c)
11c: Two-transistor ('Darlington' arrangement)

V+

Vb

1.2V

11d: Darlington current source.

(d)

Figure 11: Circuitry for current sources and sinks.

lines (in about 5 us or less) actually takes so long (about 50 us) that the top scan line of each character row is on an angle, the left end joined to the upper row of characters, and the right end finally dropped down to join with the lower row of characters. What is needed is to give the yoke a swift kick to cause the step in the vertical sweep to occur smartly. This function is performed by the circuitry of Figure 10.

Pulse 'T' is 'stretched' by D15-C10-R23-RV4 and produces a pulse at the output of IC2b which is 3 us ±2 us long. This pulse is applied to a current source (R24, R25, Q5, Q6), which supplies a pulse of current to VYx2, sharply reducing the voltage across the

trimmer potentiometers for the middle of their ranges. Then power up the modified monitor and quickly ensure that the supply voltages on the uncramper are as supposed to be, and that nothing is getting extremely hot, etc. With your computer connected to the monitor, the horizontal and vertical pulse conditioners should be adjusted and verified for proper operation. (It is probably a good idea not to connect the two current sources to the monitor until this stage is reached and the generally satisfactory operation of the uncramper has been checked with the 'scope.)

Next, DIP switches SW5 to 8 can be set for the appropriate number of scan lines per character row. The display

THE COMPUTER COUNTRY GROUP

The Apple Professionals

Gapple computer

Authorized Dealer

WE ARE VICTORIA'S OLDEST APPLE DEALER

EXCELLENT PRICES!

EXCELLENT SERVICE!

EXCELLENT BACKUP!

WHY GO ELSEWHERE?



WE HAVE PROBABLY ONE OF THE BIGGEST RANGES OF APPLE PRODUCTS IN AUSTRALIA

SOON TO BE OPENING IN ADELAIDE. FOR FURTHER INFORMATION CALL KEY COMPUTERS (08) 276-3366

COMPUTER COUNTRY (VICTORIA) PTY LTD 338 QUEEN STREET, MELBOURNE VIC 3000.

(03) 329-7533


IN QUEENSLAND CALL COMPUTER CITY
600 OLD CLEVELAND ROAD,
CAMP HILL QLD 4152.

(07) 398-6759

Lab Notes



PARTS LIST———					
Resistors	. all 5%, 1/2 W or greater				
rtesistors	unless noted				
R1, R4, R19, R20					
R2, R5, R6, R11.	. IK				
R12,R17,R18,R24	104				
R3, R7-10, R13-16					
R21					
R22					
R25					
R26					
Trimpots	all linear, miniature,				
	multiturn units are				
	desirable but not				
	necessary.				
RV1, RV4	. 10k				
RV2					
RV3	. 50k				
Capacitors					
C1	. 200u or greater/20V				
	electrolytic				
	. 500n non-electrolytic				
	. 10u/25 V electrolytic				
C4, C8					
C6					
C7					
C9					
C-10	. 330p				
Inductor					
	1-11				
L 1	. 1 mH or greater RF choke				
Semiconductors					
D1-D16	. 1N914 or similar silicon				
	signal diode				
Q1	. 2N3904, BC107, BC547				
Q2, Q3, Q4	. 2N3906, 2N5139, 2N3250				
Q5, Q6	. 2N2907, 2N3645, 2N4143				
IC1, IC2	. 4093				
IC3, IC4	. 4029				
Switches	Contract of the Contract of th				
SW1-8	. 8-section DIP switch				
SW9	. 3-pole 2-position				



The Uncramper switch is positioned in a convenient location for operation alongside the TV set's controls. The upper box attached to the set is the monitor input circuit, allowing the TV set to use the computer video signal directly.

should be looking somewhat reasonable, with horizontal black spaces appearing in the picture. (Increase the brightness so that you can see what the scan lines are doing.) Now switches SW1 to 4 can be changed until the black lines are between rows of characters. Finally, RV3 and RV4 must be alternately adjusted to provide the desired amount of space and proper vertical stepping respectively.

The line uncramper should provide you with a video monitor which is easier to read, and a computer system which is more enjoyable to use. It is a device which may not be necessary with future generations of computers, but in the meantime you can save your eyes ... and perhaps some enterprising company would like to pick up the idea and provide uncramper kits for the more popular monitors?

Ph 398 6759 398 6571

QUEENSLANDS FASTEST GROWING
MICRO APPLE DEALER

COMPUTER

See us for our ever growing range

CITY

APPLE NEC PEACH OHIO CEC-500 CASIO ATARI

PRINTERS:— EPSON PAPER TIGER MICROLINE SILENT TYPE STAR QUME TI 810 AND MANY OTHERS

PERIPHERALS:— C.C.S. MOUNTAIN HARDWARE MICROSOFT. ETC.
GREAT RANGE OF SOFTWARE — TOO MANY TO LIST. CALL US
COMPUTER CITY 600 OLD CLEVELAND ROAD, CAMP HILL, 4152, BRISBANE.





and look at this great new software!

GALAXY INVASION

Real time graphics and

sound, the idea is to des-

troy the invaders and save

Earth, but beware of the

KILLER BEETLES

Pit your skills against the killer beetles. You dig traps and when the beetle falls in you bury him. Problem, they don't stay buried! Cassette based, req. 16K. Cat. X-3598 \$19.95

GHOST HUNTER

The aim is to eat the energy dots in the maze before the ghost can get you. Random 'power pills' will assist you in chasing

Cassette based, reg. 16K \$19,95 Cat. X-3597

SUPERMAZE

Flagships!

Cat. X-3693

The maze game to end all maze games. It can gen-100 elements find the way out!

Cassette based, req. 16K. Cat. X-3672

erate mazes up to 100 x take you many hours to

\$17.95

RAIN ANALYZER

A most useful program for the man on the land, the geography student, etc. By keying rain patterns for your area in the past (these figures normally available at your local post office. etc.) you can predict rain fall patterns, volumes, etc. Cat. X-3767 \$19.95

DEPTH CHARGE

The latest version of the arcade favourite. Your mission is to destroy the enemy submarine pack. Good graphics and includes sound.

Cassette based, req. 16K. Cat. X-3686 \$14.95

TREK 78

The classic computer game based on the ever popular TV series 'Star Trek'. This game utilises good graphics and provides continuous 'status' reports. Your aim is to destroy the enemy and save the Galaxy. Cassette based. Cat: X-3644 \$12.95

New! A high resolution Monitor at a low price!

With this monitor added to your computer system, you'll be able to use it for almost limitless applications: for accounts, statistics, education, medical, amusement and for any purpose data and video display. The anti-glare screen with its jitter and ghost free image makes viewing much easier and sharper and allows 80 characters with 24 lines. A must for the serious computer hobbyist or professional. Cat. X-1200



Still cheapest per byte!

These superb disk drives cost so much less than the Tandy disk drives and they incorporate a high-quality MPI B51 drive mechanism together with matching inbuilt 240V power supply! Each drive has high storage

capacity - 40 tracks and is suitable for both single and double density recording. With double

> store more than 180K bytes per diskette! The disk drives are suitable for use with most computers and disk controllers using the standard 34-way connection bus - such as the System 80 and TRS-80 (Don't pay their prices for disk storagel)

density recording, you can

Drive 0 Cat. X-4060 Drive 1 Cat. X-4061

Have you got your copy of our 1982 Catalogue yet? It's crammed full of new products and includes 33 pages of data information. ONLY 75¢

DICK SMITH ELECTRONICS

See our Address Page for address details

DSE/A230/LM





become eligible to win this superb DATSUN STANZA GL four door sedan.

When you purchase a VIC-20, System 80 or Sorcerer computer from Dick Smith Electronics you

So hurry in for your fabulous System 80 NOW!

HURRY where this contest may contravene state laws.

Permit No. TC82/278

Issued under the Lotteries and Art Unions Act.

The SBC-800 is a S100 Z80 Single Board Computer with dual serial ports, Real time clock, on board Ram & Eprom, for use as the main CPU card in a Microcomputer.

The SBC-800, a very powerful Single Board Computer, provides all of the necessary facilities needed for a standalone processor.

The heart of the board is a Z-80 Microprocessor. Running at 4 Mhz, the processor communicates with all of the SME Systems range of boards. The board includes a CTC counter timer, for generating the baud rates for the 2 serial ports on board, as well as 2 vector interrupt driven channels for off board interrupt processing, or on board timing functions. Serial I/O consists of a


DART which provides 2 serial

ports which may be modems, terminals or printers. Each one of these serial ports operates

independently of the other. Parallel I/O consists of a pair of 8255, Programmable Perip-heral Interfaces. The first of these devices provides all the I/O lines necessary to talk with the Centronics Port, as well as the on board Real Time Clock. The second device, provides up to 22 general purpose I/O lines which can be programmed in a number of different modes of operation.

The board also provides four 24 pin sockets for installing up to 16 Kbytes of Eprom, using 2732 devices, or 8 Kbytes of Eprom, using 2716 devices. The sockets have provision for installing 2 Kbytes of ram in up to 3 sockets, to provide 6 Kbytes of Static Ram in lieu of Eprom.

An on board, rechargeable battery, provides power for the Real Time Clock, as well as the CMOS static memory which has been fitted to the board.



- S100 Bus Compatible (IEEE 696)
- **Z-80** Microprocessor running at 4 Mhz.
- Two Serial RS232 Communication Ports.
- Software programmable Baud rate generator. Parallel Centronics
- Printer Port.

BOARD COMPUTE

- 22 Programmable, General Purpose I/O Lines.
- Real Time Clock, Battery backed.
- 2 K CMOS ram standard, 6K option.
- Provision for up to 12K EPROM on board.
- Standby Rechargeable Battery on card.

- Fail detect.
- Power on Jump to Monitor/Bios.
- On board memory disable.

The SBC-400 is a low cost CPU card for use in a system where the power of the SME Systems SBC-800 Single Board Computer is not required.

S. M. ELECTRONICS



SBC-400 price reduced from \$465 to \$395.

22 Oueen Street.

Mitcham, Australia, 3132. Phone: (03) 874 3666 Telex: AA 37213

LET THE

AUSTRALIAN BEGINNING

BRING MAINFRAME POWER INTO YOUR HOME OR OFFICE



THE AUSTRALIAN BEGINNING PTY. LTD.

The Australian Beginning Pty. Ltd. is an Australian company, with Australian based computer facilities, using the Australian Telecommunications network to offer Australian clients Australian information services and software.

WE ARE PROUD TO ANNOUNCE THE LAUNCHING OF AUSTRALIA'S FIRST MICROCOMPUTER INFORMATION UTILITY

The AUSTRALIAN BEGINNING is Australia's lirst microcomputer information utility, aimed at giving the average microcomputer user access to the computer data banks and also massive storage space previously only available to large Mainframe installations. The era of home computers has now officially begun in Australia, now that the AUSTRALIAN BEGINNING is here; as now, any small businessman or student can have on his desk for an extremely small cost, a system that has the level of storage power and access to data banks for which only a few years ago, government departments and large private users were paying millions of dollars.

The AUSTRALIAN BEGINNING can be accessed through a number of 'approved' personal computers, and terminals, by use of an accoustic coupler or modem.

Users will receive a number of benefits which will include:

INFORMATION SERVICES

Members will have access to a number of information sources which will include the latest news, sports results, financial reports, and farm information

NATIONWIDE COMMUNICATION

Members will be able, also, to communicate nationwide with other AUSTRALIAN BEGINNING members through our system.

THE AUSTRALIAN BEGINNING RECOMMENDS 3M DISKETTES

SOFTWARE BANK

Users will have access to a myriad of computer programs that will include entertainment, educational aids, programming and diagnostic tools, and financial applications.

MAINFRAME POWER

Users will have the capability to make use of the Mainframe's huge storage capacity by using any of our large programs, or storing your large programs on our system.

SHOP AT HOME

You can take advantage of our 'shopping by computer' system to get the best prices on a number of popular consumer items.

EXTREMELY EASY TO USE

You do not have to be a computer programmer to make use of the AUSTRALIAN BEGINNING. All of the instructions are in everyday English, so that even the younger members of your family will be able to operate the system.

LOW COST

While services like these used to cost tens of thousands of dollars to the government departments and large corporations who used them, they are now available to you for less than the cost of a packet of cigarettes a day for the 'average' user.

You can join the AUSTRALIAN BEGINNING by paying a one-time joining fee of \$100, and a small hourly user charge of \$10 an hour 8 a.m. - 6 p.m. and \$4.50 an hour 6 p.m. - 8 a.m.

TO JOIN THE AUSTRALIAN BEGINNING FAMILY, AND TAKE ADVANTAGE OF THE EXCITING SERVICES WE WILL BE OFFERING, PLEASE COMPLETE THE COUPON BELOW:

MEMBERSHIP REQUEST
Yes, I think the idea of the AUSTRALIAN BEGINNING is great! I enclose \$100 so please send me my user manual and password.
I have a computer, Brand
Model,
Please send me information on low cost equipment packages I can use to take advantage of the AUSTRALIAN BEGINNING'S services.
NAME:
ADDRESS:
CITY:
STATE: POSTCODE
PHONE
THE AUSTRALIAN BEGINNING (SALES) PTY.LTD.,
364 LaTrobe Street.
Melbourne, Victoria, 3000.
Tel: (03)329.7998
I am Interested, but I need more information.

DEALER INQUIRIES INVITED

SERIES 5000

As designed by ETI



SERIES 5000 PREAMPLIFIER — SPECIFICATIONS

Frequency response:

High-level input: 15Hz-130 kHz, +0, -1 db Low-level input - conforms

to RIAA equalisation, ±0.2 dB

1kHz < 0.003% on all inputs (limit of resolution on measuring equipment

due to noise limitation).

Distortion: S/N noise:

High-level input, master full, with respect to 300 mV input signal at full

output (1.2V): >92 dB flat > 100 dB A-weighted.

MM input, master full, with respect to full output (1.2V) at 5 mV input, 50 ohm source resistance connected: >86 dB flat >92 dB A-weighted. MC input, master full, with respect to full output (1.2V) and 200 μV input signal: >71 dB flat >75 dB A-weighted.



N.B. Picture is only of original heatsink supplied with this project. Our one is tapped from the rear so that no screw heads are visible. New picture next month.

Please note that the "Superby qualty" Heatsink for the power amp was designed and developed by Rod Irving Electronics and is being supplied to other kit suppliers. This product cost \$1,200 to develop so that your amplifier kit would have a professional finish as well as sound. We also have a new range of rack mounting boxes which will be released soon.

SERIES 5000 POWER AMPLIFIER — SPECIFICATIONS

Power output:

Frequency response:

100W RMS into 8 ohms (± 55 V supply).

8 Hz to 20 kHz, +0-0.4 dB 2.8 Hz to 65 kHz, +0-3 dB. NOTE: These

figures are determined solely by passive filters.

Input sensitivity:

Hum:

100dB below full output (flat)

1V RMS for 100W output.

Noise: 2nd harmonic distortion: -116 dB below full output (flat, 20 kHz bandwidth).

<0.001% at 1 kHz (0.0007% on prototypes) at 100 W output using a \pm 56

V supply rated at 4 A continuous. < 0.003% at 10 kHz and 100 W. < 0.0003% for all frequencies less than 10 kHz and all powers below

clipping.

3rd harmonic distortion: Total harmonic distortion:

Determined by 2nd harmonic distortion (see above). < 0.003% at 100 W. (50 Hz and 7 kHz mixed 4:1).

Intermodulation distortion: Stability:

Unconditional

EXTRA FEATURES OF OUR KITS POWER AMPLIFIER

- RIT PRICE \$279.00 P & P \$8.00

 1% Metal Film Resistors are used where possible
 Prewound Coils are standing The Metal Him Messions' are used where possible Previound Colls are supplied Aluminium case as per the original article All components are to go quality Over 200 Kits now sold We have built this unit and so know what needs to go into settle. Kit

- every kit

 SUPER FINISH Front panel supplied with every kit at no
- extra cost to you

 We are so confident of this kit that we can now offer it
- assembled and lested so that people who do not have the time can appreciate the sound that this applifier puts out. This is done on a per order basis delivery approx.

The price is sely \$399.00
*All parts available separately for both kits.

PREAMPLIFER

P & P \$8.00 KIT PRICE \$239.00

- 1% Metal Film Resistors are supplied
 14 metres of Low Capacitance Shielded are supplied
- (a bit extra in case of mislakes)

 English "Lorlin" Switches are supplied no substitutes as

- English "Lorlin" Switteres are available their supply
 We have built and tested this unit and so know what needs to go into every kit
 Specially imported black anodised aluminium knobs
 Again as with the power amp we are offering this kit
 A T at a price which we do not believe there is a commercial unit available that sounds as good. Same
 the P.A.
 - delivery as the P.A. All the above for only \$399.00

SERIES 4000 SPEAKERS FROM ETI

SERIES 4000/14-WAY SPEAKERS

A no comprise, top-line system designed by David Tilbrook and described in the February 1980 ETI. Those who own them or have heard them universally praise them for clarity of sound, superb stereo immaging and smoothness of response. Employing Philips' latest range of low distortion drivers and a specially-designed crossover network (another Tilbrook masterpiece) these speakers are the equal of other systems costing up to three times the price. The 4000/1 will handle 100 W continuous, up to 400 W peak. PLEASE CHECK PRICES AND AVAILABILITY



VING ELECT

425 HIGH STREET NORTHCOTE 3070 MELBOURNE (03) 489-8131

Low-cost microcomputer keyboard



Figure 2. The completed project, showing keyboard layout.

Ron Koenig

THE MOST common method of communicating with a microcomputer is via an alphanumeric keyboard. As its name suggests, an alphanumeric keyboard contains the 26 letters of the alphabet and the numerals 0 to 9, plus several punctuation and mathematical symbols. For the computer to interpret which character is being transmitted the keyboard must generate different binary codes. Several standard key codes exist, but the most popular format is the American Standard Code for Information Interchange, or ASCII. This is a 7-bit code which provides for 128 different combinations. These 128 codes are predefined, 96 being for alphanumerics and symbols and 32 for special 'control' purposes (refer to Figure 1).

This keyboard has been designed to provide the student or computer hobbyist with a low-cost, full-featured ASCII keyboard. Although the keyboard has been designed for use with the ETI-685 2650 Single Board Computer (Dec. 1981 ETI), it is a general purpose ASCII keyboard and can be used with any computer or video terminal which uses 7-bit parallel data and a positive strobe.

The design features an automatic repeat at approximately 10 characters per second for any key held operated for more than one second, and an 'Alpha Shift Lock'. This shift lock places only the 26 alphabetic keys into upper case, and lock condition is indicated by a LED.

The major components for this keyboard are provided in a 'basic' kit This keyboard, whilst designed to team with the ETI-685 2650 S100 computer board, can be used with any computer with a suitable input. The keyboard has 59 keys and the encoder provides standard ASCII output.

HE	х		MSD									
					0	1	2	3	4	5	6	7
		BITS		b6	0	0		0	1	1	1	1
				b5	0	0	1	1	0	0	1	1
LSD	b 3	b2	b1	60	0	1	0	1	0	1	0	1
0	0	0	0	0	NUL	DLE	SP	0	@	P	9	P
1	0	0	0	1	SOH	DC1	1	1	A	Q	a	q
2	0	0	1	0	STX	DC2	**	2	В	R	b	r
3	0	0	1.	1	ETX	DC3	.#	3	C	S	С	8
4	0	1	0	0	EOT	DC4	\$	4	D	T	d	1
5	0	1	0	1	ENQ	NAK	%	5	Ε	U		u
6	0	1	1	0	ACK	SYN	&	6	F	٧	1	V
7	0	1	1	1	BEL	ETB	,	7	G	W	g	w
8	1	0	0	0	BS	CAN	(8	Н	X	h	×
9	1	0	0	1	HT	EM)	9	1	Y	i	У
A	1	0	1	0	LF	SUB		:	J	Z	1	z
В	-1	0	1	1	VT	ESC	+	;	K	1	k	{
C	1	1	0	0	FF	FS	,	<	L	1	1	1
D	1	1	0	1	CR	GS	-	=	M	1	m	3
E	1	1	1	0	SO	RS		>	N	^	n	~
F	1	1	1	1	SI	US	1	?	0		0	DEI

	CONTROL	HARA	CTERS		
NUL	Nutt	FF	Form Feed	CAN	Cencel
SOH	Start of Heading	CR	Carriage Return		End of Medium
STX	Start of Text	so	Shift Out		Substitute
ETX	End of Text	SI	Shift in		Escape
EOT	End of Transmission	DLE			File Separator
ENQ	Enquiry	DC1	Device Control 1	GS	Group Separator
ACK	Acknowledge		Device Control 2	-	Record Separator
BEL	Bell (audible or attention signal)		Device Control 3	US	Unit Separator
BS	Backspace		Device Control 4 (Stop)		
HT	Horizontal Tabulation (punched card skip)		Negative Acknowledge	DEL	Delete
LF	Line feed		Synchronous Idle		
VT	Vertical Tabulation		End of Transmission Bi	ock	

Figure 1. ASCII code assignments.

Project 670

distributed by Amtex Electronics and available through some component suppliers. A few extra components and our pc board will have to be purchased to complete this design, although some kit suppliers have indicated they will provide the kit complete (see 'Shoparound').

The basic kit consists of a preassembled 'QWERTY' keyboard, the AY-5-2376 keyboard encoder IC, a few TTL ICs and a couple of resistors, capacitors and IC sockets. The assembled keyboard consists of 49 double-shot moulded character keys, a space bar in grey colour and nine function keys in blue, all mounted on a sturdy black steel frame. A double-sided plated-through pc board connects the keys in a matrix to match the keyboard encoder IC, and terminates at a 22-pin connector and four solder positions on the top of the pc board.

The keyboard encoder circuit consists of six ICs and a 16-pin DIP connector, which are assembled on a small double-sided printed circuit board. The printed circuit board supplied in the 'basic' kit is not used.

Construction

The construction of the ASCII keyboard has been greatly simplified by the preassembly of the keyboard unit (from Amtex or your kit supplier — see 'Shoparound'). However, an error has




Figure 3. Modifications required to the rear of the keyboard pc board.

been located on the keyboard module and, to correct this, one track must be cut and two links wired on the back of the keyboard printed circuit board. This is detailed in the photograph, Figure 3.

The encoder pc board supplied with the keyboard module is discarded, but a number of components are used — indicated in the parts list by an asterisk. Identify these and set them aside. Our encoder is built on a small double-sided board. The front or component side of this board is marked 'ETI 670 f. Note that it is the side with the least number of tracks. Examine both sides of the board to make sure there are no broken tracks or short circuits — particularly where tracks run between IC pins.

If all is well, all the feedthrough links may be soldered in. These are marked with a • on the component overlay. Check carefully when you are finished to see that you have them all in place. Note

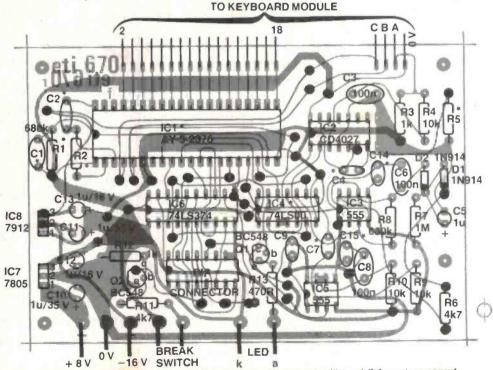
also that component leads that need to be soldered on both sides of the board are similarly marked.

All the resistors should be mounted and soldered in place next. Remember to solder those leads specially indicated on both sides of the board for R1, R3, R5, R6 and R10.

We recommend two IC sockets to be used and these should be soldered in place next. Use a 40-pin socket for the encoder chip (IC1) and a 16-pin socket for the output (marked 'DIP CONNECTOR' on the overlay). Follow by soldering ICs 2 to 6 in place. Note that pin 7 of IC2 needs to be soldered both sides of the board, as do pin 1 of IC3 and pin 11 of IC6.

The capacitors may be soldered in place now, but take care with the polarity of the tantalum capacitors. Last of all, solder the two three-terminal regulators in place. Watch how you orient


PARTS LIST - ETI-670 Resistors all 1/2W. 5% 680k 120k R3, R12 1k10k R4, 9, 10 12k R6. 11 4k7 R7 R8 R13 470B Capacitors C1, C7 ... 0.022u* (22n) 50p C3. C6 100n ceramic C4. 9. 14. 15 0.04u* (39n) 1u/10 V tant. C5 0.1u* (100n) C8 1u/35 V tant C10, 11 1u/16 V tant C12, 13 Semiconductors AY-5-2376° IC1 4027 IC2 IC3, IC5 555 74LS00 IC4 741 5374 IC6 IC7 7805 IC8 7912 Q1, Q2 BC5481N914 D1, D2TIL220R red LED D3 Miscellaneous ETI-670 pc board; Keyboard module*; SPST push switch; IC sockets 1 x 16-pin, 1 x 40-pin; wire, etc. Denotes components supplied with key-



Printed circuit board component overlay. NOTE: ● — by itself means a feedthrough link; on a component lead it means solder the lead both sides of the board.

board module

ASCII keyboard



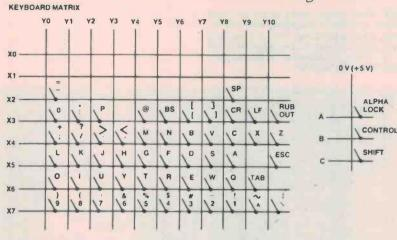


Figure 4 AY-5-2376 code assignment chart

Figure 5. Keyboard matrix.

them. Their metal tabs face towards the outside of the board. Note that pins 2 and 3 of IC8 (7912) need to be soldered on both sides of the board.

Having completed this stage of the assembly, make a thorough visual check of both sides of the board to ensure that all components are in place and

COMPONENT PINOUTS

VOLTAGE REGULATOR

correctly oriented. Also look for solder 'bridges', particularly between IC pins and where tracks run between IC pins.

Connection to the keyboard module is made via ribbon cable. We used the 22-pin plug supplied with the keyboard module for the X and Y line connections which run from pin 2 to pin 18 on the connector. The other four connections (A, B, C and 0 V) were made by soldering ribbon cable directly between the keyboard module and the pc board.

The BREAK switch and ALPHA LOCK indicator LED may be mounted anywhere convenient and wired direct to the pc board. We'll leave the mounting details to you as individual require-

To test it

You are now ready to connect the +8 V and -16 V power supplies and check the output of the voltage regulators. Don't forget the 0 V line. Both outputs should be within plus and minus 10% of their rated values.

After checking your wiring you are now ready to insert IC1 and test the operation of the complete keyboard.


You don't have to have a computer to test the project. We first used our ETI-630 Hex Display module (Dec. '76) to verify operation of the completed unit. If you use this module, connect its strobe input to 0 V so that it operates in transparent mode.

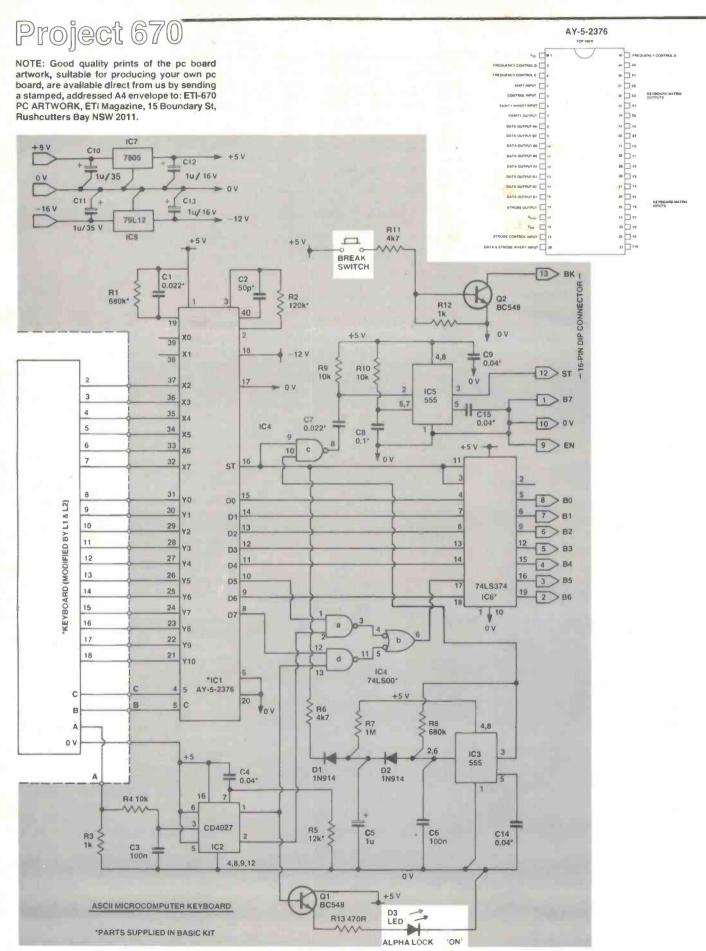
Figure 4 has been drawn up to assist in identifying all the ASCII codes that are generated by the keyboard in the Normal, Shifted and Control Modes.

Figure 5 illustrates which matrix positions are occupied by keys. This diagram may be used by those everirrepressible hobbyists who may wish to wire up their own keyboard module, or add additional keys to the matrix (e.g. a hex or cursor keypad).

Testing the unit with a computer was pretty obvious. Just plug the output from the 16-pin DIP connector into your computer's keyboard port and see what happens when you press the keys! Uh you should get sensible results if your computer is working correctly.

Now all you need to do is ... learn to type! (Here's a hint — there are two basic typing methods: known as the 'French lover's method' - use both hands! - and the 'Biblical method' seek and thou shalt find! The French one is favoured by journalists and secretaries, the latter by editors and computer hacks. Then again, ETI recently had a lady typesetter who favoured the Biblical method and was so fast she'd put a court reporter to shame!)





HOW IT WORKS — ETI-670

The main job of scanning and encoding the 59 keys of the keyboard is provided by the AY-5-2376 Keyboard Encoder IC. This device contains a 2376-bit ROM, 8-stage and 11-stage ring counters, an 11-bit comparator, an oscillator circuit, a delay network and data output buffers. The ROM is arranged into three groups of 88 nine-bit words. The appropriate group is selected by the shift and control keys.

The 8-stage and 11-stage counters scan the keyboard in a X-Y matrix. When a key is depressed a single path is completed between the output of the 8-stage counter and the input of the 11-bit comparator. After a number of clock cycles a match will occur between the comparator and the 11-stage counter. The comparator generates a signal to stop the clock and, following a delay, the strobe output. The data and strobe outputs remain stable until the key is released.

KEYBOARD MODES

The keyboard has three modes of operation, selected by the shift and control keys. When both are released the keyboard is in the unshifted or 'normal' mode, where the bottom row of numbers and symbols is scanned and the alphabetic characters are encoded in 'lower case'. The operation of the shift key places the keyboard into the 'shift mode' where the upper row of symbols is generated and the alpha characters are encoded in 'upper case'. When the control key is operated the keyboard is in the 'control' mode and special ASCII characters are generated by alpha keys. Some of these characters are printed as an 'upper row' on the alpha keys on the keyboard.

SHIFT LOCK

An 'Alphabetic Shift Lock' has been included in the circuit to provide a 'continuous' upper case mode for the alpha characters without affecting the encoding of the numeral and symbol keys. This feature is required to simplify keying in data, such as monitor commands and hexadecimal numbers, as single key entries. On power-up, the keyboard is placed into the alpha shift mode and the LED D3 is illuminated. With each alternate operation of the 'Shift Lock' key the keyboard will be returned to the normal mode and the LED extinguished. The LED should be mounted in a suitable location on the keyboard enclosure.

The alpha lock function is provided by IC2 and part of IC4. IC2 is a CMOS J-K flip-flop which is set and reset on each alternate operation of the shift lock key, and R5 and C4 produce the power-up 'set' condition. The 'set' and 'reset' outputs are used to operate IC4 as a single-pole data switch to select either D5 or D7 from the keyboard encoder as the key code bit 5. As only seven of the eight key data bits from the keyboard encoder are used at any Instant, the generated parity bit is invalid and is ignored. IC6, the 74LS374, is used as a latchbuffer for the seven-bit ASCII key code generated by the encoder circuit. The data is latched in by the rising edge of the keyboard encoder (IC1) strobe output from pin 16. A keyboard 'data-valid' strobe is generated by the monostable 555 timer, IC5, by the rising edge of the strobe output signal. This data strobe is a positive pulse of approximately 1 ms, determined by the values of R10 and C8.

AUTO REPEAT

The auto-repeat function is provided by the

555 timer IC3 and a delay network comorising R6, R7 and C5. While a key is held operated the strobe output of IC1 remains high and can be used as a 'key down' signal. When all keys are released, the strobe output is low, and C5 and C6 are held discharged via D1 and D2. While any key is held operated, the strobe output of IC1 remains high and can be used as a 'key down' signal. For the first half-second after the strobe has gone high, C5 charges via R7 to provide a delay before IC3 starts oscillating. IC3 will continue to oscillate until the key is released and each cycle retriggers IC5 to produce additional data strobes. The repeat rate is approximately ten characters per second, as determined by R8 and C6. The auto repeat function can be disabled by shorting C5 with a suitable switch.

BREAK KEY

A keyboard break function has been included in this design. As the keyboard used does not contain an uncommitted key, a separate switch will have to be used and mounted in a suitable location on the keyboard enclosure. On the SBC-2650 the break signal is periodically tested by the CPU sense pin and is used to terminate (or 'break') the operation of certain programs.


POWER SUPPLY

Two three-terminal voltage regulators are used to generate the +5 V and -12 V supplies required by the circuit. In an S100 computer system the unregulated +8 V and -16 V inputs required can be obtained from the buss power supply. Alternatively, a sultable 12 V and 5 Vac transformer, bridge rectifiers and filter capacitors could be mounted in the keyboard enclosure.

16 AND 8 BIT PROCESSING ON THE ONE CARD THE BODBOUL 8085/88 DUAL PROCESSOR

* SWITCH SELECT 2 OR 5 MH OPERATION

* SOFTWARE SWAPPING OF CONTROLS



- 8088 CPU FOR 16 BIT OPERATION ON THE 8 BIT DATABUS - CP/M86 AVAILABLE

- 8085 CPU FOR 8 BIT OPERATION - CP/M 80 AVAILABLE

- IEE S100 STANDARD INTERFACE

THE CPU CARD FOR NEXT YEARS COMPUTER

AVAILABLE TODAY FROM AUSTRALIA'S LARGEST \$100 SUPPLIER



MICROCOMPUTER PRODUCTS


130 MILITARY ROAD, GUILDFORD 2161. NSW. TEL: (02) 681-4966 TLX: AA70664. OPEN 9-6 MON TO SAT.

MPI Hi-D Mini Drives

taking care of business

Just when you were convinced that only massive 8-inch drives could handle the big jobs, along comes MPI Hi-D, with up to 1 Megabyte capacity, 5 millisecond track-totrack, pushbutton media eject and head load for longer media and head life, all neatly squared away with the elegance and power efficiency of a 51/4-inch drive.

Need less storage? . . . MPI builds 40-, 77- and 80-track, single or double head 51/4- inch drives with the same classic 8-inch features.



Authorised Dealers:



Sydney: (02) E&M Electronics 51 5880, Applied Technology 487 2711, QT Computers 29 5599, Micro Repair 747 1061, Computer Components 868 3614. Wollongong: (042) Macelec 29 1455. Brisbane: (07) Baltec 36 5183, A.C.T.: (062) Ortex 80 5283. Boulevard 48 5411. Perth: (09) Micro Controls 325 2444, Electronic Systems 335 7313. Adelaide: (08) Rogers Electronics 42 6666, Micro'80 211 7244. Melbourne: (03) Stewart Electronics 543 3733, Ellistronics 602 3282, Eltronics 488 8131, Pennywise Peripherals 82 2389, De Forrest Software 877 6946. Tasmania: Coastal Computers (004) 31 3259.

daneva australia pty ltd.

66 Bay Road, Sandringham, Vic., 3191. Ph: 598-5622. Telex: AA34439

SN 781

E.S.D. Sales

P.O. BOX 144, TULLAMARINE, 3043 Phone: 338 8033

** NI-CAD CELLS

AA size 500 mah with solder tab or without. \$1.85 ea

C size 1.8 ah with solder tab or without. \$4.36 ea

D size 4.0 ah with solder tab \$4.36 ea with button top \$4.73 ea

G.E. SEMICONDUCTORS

C220D 400 10A SCR	2.50
C122D 400V 8A SCR	1.00
C103Y 30V .8A SCR	0.49
2N6028 40V P.U.T.	0.45
SC151D 400V 15A TRIAC	1.49
4N33 OPTO ISOLATOR	0.75
IN5061 600V 1A DIODE	0.20
IN5062 800V 1A DIODE	0.21
V275LA20A G.E. MOV	1.50
SC141D 400V 6A TRIAC	0.64

DIODES

1N914 SIGNAL DIODE	0.04
1N4148 SIGNAL DIODE	0.04
1N4004 1A 400V	0.05
1N4005 1A 600V	0.06
1N4007 1A 1000V	0.08

*** SPECIALS ***
A14U 1A 25V DIODE 2.00/100

LARGE RANGE OF CAPACITORS.
ALSO RESISTORS IN STOCK, ASK
FOR OUR FREE PRICE LIST.

Prices plus tax if applicable.
Please include \$2.00 Post & Package

Other Products available on request.

PLEASE CALL OR WRITE

COMPUTING TODAY

CPU CANTEEN

RPN—the number crunching demon!...part the second

Most micros can just about manage addition and subtraction — try anything else and you're in real trouble! Mike James shows you the way out.

MICROS ARE awful at arithmetic! They can just about manage addition and subtraction, but division and multiplication are usually beyond them. It's obvious that if we are going to evaluate arithmetic expressions, something has to be done about this situation. The usual solution is to write machine code subroutines to carry out each of the four simple operations of arithmetic. This set of routines is often referred to as a 'maths package', and there may be one available for your microprocessor already. If there is, then the best thing to do is to buy it! Otherwise you've got a lot of work to do in writing one.

Maths packages usually come in two sorts:

1. Floating Point

2. Integer

Floating point packages carry out arithmetic on so-called 'real numbers'. A real number is anything like 3.256, i.e. it can have a fractional part. An integer, however, cannot have a fractional part. For example 3, 10, -1, 0 are all integers but 3.5, .2, -0.02, 4.0 are all real numbers. Notice that the last example of a real number, 4.0, could be considered to be an integer, i.e. 4. The point is that you can represent an integer as a floating point number simply by writing .000 after it, but you cannot represent a floating point number as an integer.

For the rest of this article we will assume that all the arithmetic is done by a 16-bit integer package. The reason for this will become clear as we go on. Briefly, the principles are the same for floating point as for integer and a 16-bit package is easy to write for most micros. With a 16-bit integer the maximum number that we can handle is 32767 and the minimum is -32678, so things are still usefully large.

Compilers and subroutines

The purpose of a compiler is to take high-level language statements and translate them into machine code. There are a number of ways in which this can be done. For example, if we are interested in compiling the statement:

 $A = B^{*}3$

we could use subroutines from the maths package we discussed above and simply generate a subroutine call to multiply B by 3. Some people would say that this is not a true compilation! A true compiler shouldn't avoid the problem of how to do multiplication but should generate the necessary code rather than jumping to a subroutine. Personally I think this argument is silly when applied to a microprocessor. It takes a lot of instructions to do multiplication and to generate them each time is wasteful. From now on the sort of compiler that we will be considering will try to compile high-level language into a sequence of subroutine calls. This is sometimes referred to as a 'threaded code' compiler.

If we are going to be generating a sequence of subroutine calls there is another simplification we can make to our compiler. Instead of translating to machine code we can make use of assembly language. If our compiler produces assembly language we can leave a lot of boring jobs to the standard assembler which is available for every micro. The sort of jobs I'm thinking of are converting decimal constants to binary and looking after the absolute addresses of everything. This may seem a messy way to write a compiler because you need another program, i.e. the assembler, before you get the final code. The

procedure is to run the compiler which outputs assembly language and then use this as the input to an assembler. This approach has a few advantages, though; the assembly language output can be altered and added to, using a text editor, and the incorporation of other programs, such as the very necessary maths package, can be done by simply appending the two text files. The criticism that this method is slow is true, but it should be remembered that most compilers have to read through the text of the program a number of times, and by using an assembler we can make do with one, or at most two, passes.

Evaluating Reverse Polish

Generating machine code or assembly language for an arithmetic expression is a matter of following the rules that we gave last month for evaluating Reverse Polish.

'Scan the expression from left to right until you meet an operator. When this happens the operator is applied to the two variables to the left. The result is left in the expression, replacing all the variables and symbols used to produce it.'

Only, instead of carrying out the arithmetic when we find an operator, we produce instructions that will carry out the arithmetic. For example, consider AB*C+. The first thing we hit is A, then B — neither of which we are interested in at the moment. Then we hit *, which means do a multiplication on the last two variables we passed over, i.e. A and B. So our compiler must output "JSR MULTIPLY". We suppose that the subroutine MULTIPLY can find the last two variables automatically and output its result in such a way that it becomes the last variable passed over. At this point I hope the words LIFO stack are flashing somewhere in the back of your mind! If we stack each variable as we meet it the last two variables are easy to find. They are simply the last two items! So if all our arithmetic subroutines work on the top two items on the stack and place their results back on the stack, everything looks after itself.

Using a stack and a set of stackorientated arithmetic subroutines the evaluation of AB*C+ generates the following code:

STACK A
STACK 8
JSR MULTIPLY
(This multiplies A and B and puts result back on the stack)
STACK C
JSR ADD
(This adds C to the result of A*B)

Of course, the result is left on the stack but can easily be printed out using another subroutine, 'PRINT', which prints and removes the top item on the stack. The instructions STACK A, etc, have to be written in whatever assembly language you're using, i.e: 6502, Z80. etc.

There are other ways of evaluating an arithmetic expression. Some result in faster code and a lower memory use—using a stack results in some unnecessary pushing and pulling and extra copies of data. However, the stack method has the advantage of being simple to implement, easy to understand and, in a lot of cases, not too bad in terms of speed and memory use. Some computer manufacturers have taken this liking of the stack method to its logical conclusion by building computers with no other memory than a stack (or sometimes two).

The code generator

If we look at the program for generating 6502 code, it looks very complicated, but the first half from 5000 to 5420 is simply a version of the Reverse Polish converter which was described last month. The only real addition to the original program is the insertion of a blank in front of every constant, i.e. string of digits. This is done by keeping a count of the number of digits since the last non-digit character (lines 5245-5250 and 5066). The really new section is the subroutine in lines 5500 to 5685. This is the code generator subroutine. The program begins by asking for an arithmetic expression to work on, in line 2. It then calls subroutine 5000 which, using the algorithm discussed last month, converts the string in A\$ into Reverse Polish in C\$. For interest (and to check that the program is working!) A\$ and C\$ are printed at line 4. A call on

subroutine 5500 generates the 6502 assembly language for the expression. Each instruction is printed as it is generated. A 'real' version of this program would save the instructions on disk or tape for later use by an assembler, but that's something for you to do. If the character is a letter, it is assumed to be a variable. (Notice that we can only handle single letter names.) The names of all the variables are changed to VAR followed by one letter. This is so that other assembly language routines know which names to avoid using. So, lines 5540-5560 generate code to push the variable onto the stack. In the case of the 6502 this has to be done in two attempts because each variable is 16 bits and the 6502 can only move eight bits at a time. For example, if the variable X is found in an expression,

> LDA VARX PHA LDA VARX+1

is generated. For this to work, it is necessary for some other part of the code generator program to produce

VARX FDB 0

to reserve space for the variable. To do this you can either keep a list of all the variables used, or have FDB statements for variables A-Z (all 26 of them). As this latter option uses only 52 bytes, it is obviously the one to use for now.

If the character is a digit, then a constant must be stacked. First we must somehow create the constant. As we are using an assembler, this is easy. Suppose the constant 415 was in the expression, all we have to do is generate something like:

C2 FDB 415

The assembler would take care of the conversion to binary later! The only trouble is that we have to keep count of how many constants we are using and give them all different names, i.e: C1, C2, ... Cn. This is what goes on in line 5572. The constant itself is created in lines 5574 to 5619. In this case it's not good enough to print out the code at once because data storage areas are normally separate from the program. The solution is to use an array, C\$, and store the FDB instruction for constant N in C\$(N) and print out C\$ at the end of the code generation. This is what subroutine 5700 does. After creating the constant all that's left is to stack it and this is done exactly as for variables, in line 5573, only the name used is C1, C2. ... etc.

Finally, if the item isn't a letter or a

digit it must be an operator. Lines 5625 or 5680 check which operator and generate the correct subroutine jump.

The run time package

The assembly language produced by the code generator has to be added to the maths package and the data area declaring the variables (i.e. 26 FDB instructions). In a complete compiler the code that has to be added to that generated by the compiler is often called the run time package. Although our run time package is small, real packages can be very large — about 12K to 16K — and if you want to go on to produce a compiler in BASIC then be prepared to spend as much time on the run time package.

Conclusion

If you've followed so far you should be capable of going on to write an entire compiler in BASIC. The machine you write it for is up to you — all you need to do is change the run time package and the way subroutines are called and items stacked. (For example, on the 6809 the stacking can be done by LDX OARA; PHSS X, and for the Z80 subroutine calls are done by CALL ADD.) Even the language you write it for is up to you, but there is a very surprising advantage in writing a BASIC compiler in BASIC. Once you've finished your compiler you can (if you've finished it well enough) run the BASIC program that is the compiler through the compiler! The result is a machine code BASIC compiler that runs fast! Another advantage in sticking to BASIC is that one of the most difficult parts of writing a compiler is finding and dealing with errors in programs that you are trying to compile. For example, our code generator would pass things like A(+C without any sign that anything was wrong. It would even generate code for it! If we stick to BASIC then we can forget about trying to track down errors and suppose that all the programs that are to be compiled are error-free. The way this can be achieved is to run and debug all of them using the BASIC interpreter that the compiler is run under.

As you make progress with your BASIC compiler the LIFO stack will crop up time and time again. After a while you'll wonder how you ever managed without it. When you come to implement FOR... NEXT loops, for example, each FOR instruction can stack the index variable and the value that it must reach to terminate the loop, and each NEXT instruction simply increments the value on the top of the stack and compares it to the limit. This method of implementation takes into

COMPUTING TODAY

account the normal 'nesting' rules for FOR loops automatically.

The evaluation of arithmetic expressions also proves to be of general use. The simple arithmetic operators can be extended to include logical operators, such as AND and OR, operating on Boolean variables. (A Boolean variable is often implemented as an integer that has two special values, e.g. 0 and -1, usually referred to as 'true' and 'false'.) Your only problem in using the Reverse Polish stack method is in deciding the priorities to be assigned to the operators. In IF statements, the relational tests (=, <,,, <), etc.) can also be treated as binary operators and

DIM Z(25), W(5), C\$(10)

INPUT A\$: I=1

5350 C\$=C\$+B\$

similarly evaluated. Their action is to compare the top two items on the stack and place a Boolean variable on the top, indicating whether the relationship is true or false.

After all this it may come as no surprise to discover that it is possible, although not practical, to convert, in its entirety, any BASIC program to Reverse Polish and evaluate it using the techniques described in these two articles.

$$F(T) = \int_{0}^{T} p(x)dx = \int_{0}^{T} Ae^{-Ax}dx = 1 - e^{Ax}$$

5360

I = I + 1



Program Listing

```
GOSUB 5000
      PRINT A$,C$
     GOSUB 5500
      GOSUB 5900
   6
      U$="-+*/()"
5000
      Z$="":C$="":X=1:0=1
5010
      W(1)=1:W(2)=1:W(3)=2:W(4)=2:
5020
      W(5) = \emptyset
      FOR J=1 TO 25:Z(J)=0:NEXT J
5030
5040
      IF LEN(A$) <I THEN 5470
      B$=MID$(A$,I,1)
IF B$="[SPC]" THEN I=I+1:GOTO 5050
5050
5060
5070
      K = \emptyset
5080
      FOR J=1 TO 6
5090
      IF B$=MID$(U$,J,1) THEN K=J
      NEXT J
5100
5110
      IF K=0 THEN 5260
5120
      D = \emptyset
5130
      IF K=6 THEN 5380
5140
      S=W (K)
5150
      IF S=0 THEN 5230
5160
      IF S=1 THEN 5420
5170 0=1
5180 IF X=1 THEN 5230
5190
      IF Z(X-1) <S THEN 5230
      C$=C$+LEFT$ (Z$,1)
5200
      X=X-1:Z\$=RIGHT\$(Z\$, LEN(Z\$)-1)
5210
5220
      GOTO 5180
5230
      Z(X) = S
      Z$=B$+Z$:X=X+1:I=I+1
5240
5250
      GOTO 5040
5260
      0=0
      IF B$<"A" THEN 5310
5270
      IF B$>"Z" THEN 5310
5280
5290
      C$=C$+B$
      I = I + 1
5300
     IF B$>"9" THEN 5040
5310
      IF B$<"0" THEN 5040
5320
5330
      D=D+1
      IF D=1 THEN B$= "[SPC] "+B$
5340
```

```
5370
      GOTO 5040
5380
     IF LEN(Z$) = 0 THEN I=I+1:GOTO 5040
5390
      B\$=LEFT\$(Z\$,1):Z\$=RIGHT\$(Z\$,LEN(Z\$)-1):
5400
      IF B$="(" THEN I=I+1:GOTO 5040
5410
      C$=C$+B$:GOTO 5380
5420
      IF 0=0 THEN 5170
5430
      S=6
      IF B$="-" THEN B$="!"
5440
     IF B$="+" THEN B$="?"
5450
5460
      GOTO 5170
5470
      C$=C$+Z$
5480
      RETURN
5490
      J=1
5500
      IF J>LEN(C$) THEN RETURN
      B$=MID$(C$,J,1)
5510
5520
      PRINT
      IF B$<"A" THEN 5600
5530
5540
      IF B$>"Z" THEN 5600
      PRINT " LDA VAR"; B$
5550
      PRINT " PHA"
5560
      PRINT " LDA VAR"; B$; "+1"
5570
      PRINT " PHA"
5580
      J=J+1:GOTO 5500
5590
      IF B$<"0" THEN 5730
5600
      IF B$>"9" THEN 5730
5610
5620
      N=N+1
      PRINT " LDA C"; N: PRINT "PHA ":
5630
      PRINT " LDA C";N;"+1":PRINT " PHA"
      C$(N) = "C"+STR$(N)+" FDB "
5640
      IF B$<"0" THEN 5730
5650
      IF B$>"9" THEN 5730
5660
5670
      C$ (N) =C$ (N) +B$
      J=J+1:IF J>LEN(C$) THEN RETURN
5680
5690
      B\$=MID\$(C\$,J,1)
      IF B$>"9" THEN 5520
5700
      IF B$<"0" THEN 5520
5710
5720
      GOTO 5670
5730
      PRINT
      IF B$="+" THEN PRINT " JSR ADD"
5740
      IF B$="-" THEN PRINT "
                               JSR SUB"
5750
      IF B$="*" THEN PRINT
                               JSR MUL"
5760
      IF B$="/" THEN PRINT " JSR DIV"
5770
      IF B$="!" THEN PRINT "
                               JSR NEG"
5780
      PRINT:J=J+1:GOTO 5500
5790
      FOR I=1 TO N
5900
5910
      PRINT C$(I)
5920
      NEXT I
5930
      RETURN
```

This is the Reverse Polish generator from last month with the extra

routines necessary to write 6502 code.



COMPUTER





283 Clarence Street Sydney NSW 2000 Telephone 29 2402 -Associated with QT Inc - USA

PERIPHERALS +

We have fantastic specials on printers, terminals plotters and disk drives. Call or write for details and pricing. Here are some examples
YD-174 8" DS/DD Drives...... @ \$625.00 \$1200.00 VIEWPIONT Terminal 80x24 detachable \$995 00 keyboard.

Hazeltine Esprit 80 x 24

Green Screen, Emulates other terminals. Optional Graphics, Best value \$975.00 WATANABE 6 colour plotter \$1295.00 TEAC and MPI mini drives, 40 or 80 track

Single or double sided. Our prices are too low to advertise!! We carry a complete range of cabinets and power supplies for 5 1/4" and 8" drives for

single and dual drives. ITOH DAISYWHEEL 25 cps (parallel)..\$1500.00 Serial or 40 cps optional

ITOH M8510 Graphics Printer

Parallel version (serial optional) \$ 795 00

LIMITED

256K S-100 Dynamic Ram STOCKS LIMITED STOCKS!!

64K Static RAM of Full IEEE 696
Interinx AAM of Static RAM of Assembled and tested, with 64K or 256K
ON LOWER CR256-64 S795.00
KIT NO RAM S140 CR256-256 S995.00

PLACE YOUR BANCKARD ORDERS BY PHONE! WE DELIVER OVERNIGHT ANY WHERE IN AUST. FOR \$3.50 up to 4kg. Or \$10 up to 10kg.

WE HAVE A COMPLETE RANGE OF \$100 BOARDS AND MICROCOMPUTER PRODUCTS IF THE PRODUCT YOU REQUIRE IS NOT ADVERTISED DUE TO LACK OF SPACE PLEASE CALL OR WRITE

> **OUR 1982 CATALOGUE IS NOW** AVAILABLE. SEND S.A.E. FOR FREE COPY!!

DISK CONTROLLER

CCS2422A features ROM bootstrap loader and monitor • CP/M 2.2 with ducumentation included • Accepts 5 1/4" and 8" disk drives • Double sided/single sided select • Read, write IBM 3740 or system 34 single or double density • Fast seek available for voice coil operation Automatic disk density determination • ROM bootstrap phantom

CCS2422A A & T Incl.	CP/M 2.2	\$399.95
JADE DD Bare Board		\$ 85.00
OTFDC II A&T Incl. 01	DOS	\$379.00
Disk Drive cables made	to order	P.O.A.
Disk Drive cables made	o order	P.O.A.

BENCHTEST

SBC2/4 Z80 S100 SINGLE BOARD COMPUTER

The QT Computer SBC2/4 Processor Board is a versatile and powerful Z80 based design which is compatible with the proposed IEEE S-100 bus standard. Although the SBC2/4 may be used as the host CPU of a large system, it has all the necessary leatures to be used as a stand-alone computer system

Unlike old designs it will work reliably with dynamic RAM boards and more importantly with soft sectored disk controllers, and hence standard versions of CP/M. This will give you access to the largest software base for microcomputers.

Z80A 8 bit CPU 2 or 4 Mhz Switch selectable

- 1K RAM (which can be located at any 1K houndary
- Full 64K use of RAM allowed in shadow
- DMA compatability allows MWRT signal generation on CPU board or elsewhere in system under DMA logic or front panel control
- TWO programmable timers available for use by programs run with the SBC+2/4 (timer output and controls available for use on CPU board)

Shipping weight: 2lbs

QTCSBC24B Bare Board \$ 66,00 QTCSBC24K Kit \$199.00 Assembled and Tested \$269.00 QTCSBC24A

MF + MD MAINFRAME



The MD+MD Mainframe offers the same quality as the MF+. It accepts two 5 1/4" disk drives with remaining space for either a 6, 8, or 12 slot Silence Plus Motherboard.

QTCMFMD without Motherboard QTCMFMD6 with 6 Slot Motherboard \$480.00 \$500.00 QTCMFMD8 with 8 Slot Motherboard \$500.00
QTCMFMD12 with 12 Slot Motherboard \$540,00 QTCMFMDB bare metal work

\$175.00 Also available without cutouts on front panel

SYSTEM + II (2MB +)

Computer system with 8" Dual Sided Drives luses Y. E DATA YD174 Disk Drives) Term inal not included.

A&T (6 Slot) \$3883.00 A&T (8 slot) \$4083.00

MINI-SYSTEM + (1/2MB ·)

Computer System with 5 1/4" Single Sided Drives (uses TEAC FD-50A Disk Drives)
Terminal not included. \$3048.00 A&T IR slott \$3073.00

QT Systems are designed for both businessmen and engineers in accordance with the latest IEEE standards. Among other functions, they can be used for accounting and word processing as well as a variety of scientific applications. The systems are available with MP/M or QT DOS operating systems to allow multi-user, multi-tasking

operations. OT also offers a full line of business and applications software, ranging from a liusiness package to word processing.

Technical specifications: 4 MHz Z-80 CPU • Dbl-sided, dbl-den 5 1/4" or 8" floppy controller (handles both drives simultaneously) • CP/M 2.2 included • 64K RAM, expandable per your requirements. Comes complete in single mainframe. RS232C serial port. Parallel port. Hard disk compatible. Moritor program & disk

routines included on EPROM • Power-on/reset jump to monitor program • Documentation included . Extensive software available

SOFTWARE +

Word processing • System utilities and diagnostics • Games • CP/M users group disk-ettes \$10.00 each, catalogue \$6.00 • Pascall, Forth, Tarbell Basic, Fortran and most other compilers and utilities are available • Complete range of business software • Custom programming can be arranged on a fixed price or hourly basis

the lowest cost CPM based system - now even cheaper!



OUR BETTER BUYING

ZAP 80

Cat X-3625

FORTH

Cat X-3629 .

COPYFILE

instructions Zilog never talk about

DUMB TERMINAL vs. 3

POSITION MEANS WE CAN

PASS ON THE SAVINGS TO YOU!!

The Incredible Sorcerer

For the serious personal computer user, it offers a truly outstanding performance - plus the ability to run the industry-standard CP/M operating system at lower cost than any other computer. The Exidy Sorcerer MkII — the most powerful, flexible and businesslike machine in its class.

Look at the features

- Built in serial and parallel ports
- 2 cassette control ports
- Powerful graphics capabilities
- Expandable to 48K on board
- Uniquely versatile ROMPACS™ instant change to dedicated processor, and back again!
- Built-in 4K ROM resident monitor
- Economic disk storage now available (optional) with Exidy's FDS - floppy disk subsystem (does not need expansion interface)
- 8K Microsoft BASIC

Cat X-3002

was \$1398

NOW

EDOS

Adds disk operating commands and many enhancements to ROMPAC® BASIC. Requires X-3205 Disk System.

Cat X-3602

S49.00

EXTENDED BASIC FOR FDS

Features include double precision variables, constants, maths, full, line editing and all normal disk facilities and commands.

DSKCITOH/PRINT (FDS)

\$399.00

\$129.00

SAVE

NEARL

user. Automatically loads itself onto your disk

& MANY MORE

GREAT NEW

SOFTWARE ON TAPE

Secret Code Disassembler - It will display all those unknown

orth is a new language for your Sorcerer using postfix notation

Enables your Sorcerer to be used as a low cost, user configured communications terminal.

A disk to file transfer program essential for the single drive CP/M

The FDS Disk Drive comes with CP/M as standard. It has a storage capacity of 308K Bytes and has its own controller system and logic to run itself and up to two other drives! Add it to your Sorcerer and you have the lowest cost CP/M available in Australia and it's only 111111111111111

SAVE \$100's

FDS Disk Drive

doesn't need an

expansion unit!

OF COMPUTER

DICK SMITH ELECTRONIC

\$24.95

\$9.95

See our address page for full address details





DSE/A236/PAI

Sorcerer graphics

Get the best from your Sorcerer's user-defined graphics facility.

Terry Poole

WRITING ABOUT Sorcerer graphics looks easy enough at first sight, but one has to approach the matter carefully. There are no less than 18 446 744 073 709 550 000 different graphics shapes that the Sorcerer can be made to produce, and defining them all would take up a lot of pages which might otherwise be put to better purposes!

On the other hand, the shapes could be defined quite briefly by saying that they are based on an 8 x 8 matrix, with any point in the matrix set to black or white. But that would be rather inadequate. Those not familiar with the system would want to know how it was done.

So, as a start, it seems best to explain the underlying mechanics of the system. We must begin by looking at the Sorcerer memory map.

The memory map

With a full complement of chips, the Sorcerer RAM extends from address 0 to address BFFF hex. Above that come the ROM areas, first the 8K plug-in ROMPAC (which can be replaced by a further 8K of RAM, making 56K in all) and then the 4K monitor. This accounts for 60K of store, and the remaining 4K belong — with minor but significant exceptions — to the display system.

The screen RAM occupies the F000-F7FF hex address range, and the F800-FFFF hex segment is devoted to character definition. This means establishing the bit pattern of each character or graphic, eight bytes being required for each definition. The first 128 characters — the standard alphanumeric set — are defined in ROM, the remaining 128 characters can be held in RAM, which is the key point of the whole scheme. Each of these RAM-defined characters is user-definable, bit by hit

Defining 128 characters for each program might prove rather a chore, so the lower half of the graphics range is set up to a series of standard shapes at switch-on and whenever Clear Screen is called, but these can be changed at will in other circumstances.

The screen RAM provides one location for every character position on the 30 x 64 screen, the location being set to the ASCII code for the character or graphic to be displayed. The ASCII code forms part of the address used to access the character-defining ROM or RAM, the remainder of the address being defined by the three least significant digits of the scan line number. This accesses a data byte which is passed to a shift register to generate the data part of the video signal.

Since there are 1920 character positions on the screen, and 2048 locations in the screen RAM chips, there are 128 spare RAM locations, but these need to be used with care, for reasons which will emerge later. The locations F000/1 hex serve the important purpose of defining the pivot address of the monitor stack and workspace, and other locations are used by certain programs, but the area otherwise tends to be quietly forgotten.

The display counters

During normal display action, the screen RAM addresses are provided by the line and frame counters, each of these being a pair of four-bit synchronous counters. The crystal-controlled master clock, running at 12.638 MHz, is used directly to control the output of dot elements to the screen; it is divided by two to generate the 6.319 MHz line scan counter drive; it is also divided by six to generate the 2.106 MHz CPU clock.

The line scan counter carry drives a bistable, the output of which is fed back

to set the count alternatively to 256 and 149. Data is passed to the screen during the count of 256, and the 149 count corresponds to the flyback period. The line sync pulse is generated between the 11th and 43rd counts of the 149 count phase. At every fourth count during the data output phase a pulse is generated to read out another byte to the video shift register.

Frame scan timing is similarly controlled, but the process is complicated by facilities for selecting either a 50 Hz or 60 Hz frame scan by operating a DIL switch. The count is always 240 during the data phase, but the count for the flyback phase is 73 for 50 Hz and 21 for 60 Hz. During this phase, the frame sync pulse is output, there being just enough room for it in the 60 Hz case.

The relatively high dot frequency makes the use of a proper video display desirable, and the standard Sorcerer does not incorporate a TV modulator. A fairly satisfactory display can be obtained on a television screen, but precise tuning is needed and drift is often apparent.

Screen RAM addressing

Since screen RAM addresses run from F080 to F7FF hex, the Fxxx content can be taken for granted. The next six bits, reading downwards, are supplied by the frame scan counter, the three least significant bits of that counter being used as part of the address of the character-defining store, and the six lowest bits of the screen RAM address come from the line scan counter.

Work through it gently, and it may become clearer. It is very obvious that someone put a lot of thought into the design, and it would be ambitious to expect to understand how it works at a glance.

The addresses for the definition store

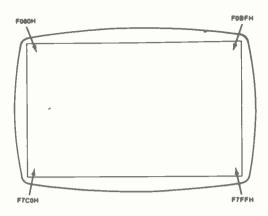


Figure 1. These are the four corner addresses of the screen. Format is 30 lines of 64 characters, so there are 1920 available locations.




Figure 2. The user-defined graphics set is located from ASCII 192 to 255 and can be directly accessed from the keyboard by using the shifted GRAPHIC key. The hex number at the top of the key is the starting address of the character in RAM.

are generated in the same sort of way. The top five bits are all 1; the next eight come from the ASCII code read from the screen RAM; the last three come from the least significant bits of the frame scan count, to indicate which of the eight rows of the character area is being scanned.

Some of the address bits are in fact generated by a special ROM with the endearing name of 'Bruce', which simplifies matters a good deal in hardware terms.

Screen store access

When the processor calls an address in the Fxxx area, Bruce switches the display system address and data lines to the main computer buss, and read and write action occurs as with any other area of store. While this is happening, normal service on the video output is suspended, which produces a short black line on the screen. This also happens when any of the spare screen RAM locations in the F000-F07F hex area are accessed, and that is why this region must be used with caution.

And hereby hangs a minor mystery. According to Victor Tolomei, in his 'Software Internals Manual for the Sorcerer', the monitor routine at E1A2 hex ensures that reference to the pivot address held in F000-1 hex can only occur during 'vertical retrace', which is what we would call frame flyback. This is certainly what ought to happen. The routine does check an output of the scan counters, waiting about 50 us thereafter before accessing F000-1 hex. But the signal checked is generated by the line scan counter, in fact by the bistable which selects the alternate 256 and 149 counts. The access to F000-1 hex is held off until the line flyback period, not the frame flyback period. Did somebody pick the wrong signal?

The point isn't too important, though it means that there is only time for a brief access before the screen comes alive again, whereas the frame flyback blanking lasts for a much longer period. This means that there is rather more screen flicker, the VIDEO routine also being timed by E1A2 hex, but the effect is rarely annoying. Indeed, the minor flicker that can be seen during tape loading is quite useful when the FILES facility is in use, as disappearance of the flicker announces that the end of a file has been reached.

Graphics creation

Suppose a reverse video 'a' is wanted. The coding for a normal 'a' is 00,00 for the two blank lines at the top, then 38, 04, 3C, 44, 3C for the character, and a final 00 blank line at the bottom. Writing out these hex numbers in binary gives:

00000000 00000000 00111000 00000100 00111100	OR	XXX XXX XXXX
01000100 00111100 00000000		-XX XXXX

Complement each byte, to give FF, FF, C7, FB, C3, BB, C3, FF, and the black and white areas change places. This can be done most simply by using the original 'a' coding (stored in ROM) as a basis, when the following BASIC program will set up the reversed character on the key which normally produces lower case 'a':

- 10 FOR X=1 TO 8
- 20 A=255-PEEK (X-1273)
- 30 POKE (X-817),A
- 40 NEXT X

The eight locations, starting at -1272, are read, inverted, and set in the eight locations starting at -816. The first location is determined by multiplying the ASCII codes for the required character by eight and then subtracting 2048. The second is listed in the Sorcerer BASIC Manual.

Press the 'A' key with the shift lock off, and 'a' will appear normally. Now press the graphics key as well, and the reversed form will appear. However, a Clear Screen will cause the character to revert to a quarter circle in the upper left-hand corner of the character space. Run the program with this character showing on the screen, and you will see it change, line by line, to a reversed 'a'.

As noted at the start, each graphics character can be set to an astronomical number of forms, and it would be pointless to try to describe the possibilities, which are only limited in practice by the ingenuity of the user. Since adjacent character areas touch, both vertically and horizontally, a number of characters can be combined to form a single shape. For that matter, a whole area covered by 128 characters can be defined dot by dot.

Before leaving the subject of 'created' graphics, it is worth mentioning that an approximation to the six-pixel graphics of the Tandy type can be obtained by the following sort of pattern:

COMPUTING TODAY

XXXX
XXXX
XXXX
XXXX
XXXX
XXXX


Standard graphic forms

The 64 standard graphic forms set up in the lower half of the graphics RAM area at switch-on and after Clear Screen are listed against the appropriate codes in the major table (including the ones not normally seen), as the video routine does not put ASCII characters of value less that 20 hex on the screen. They can be brought out by direct screen access, however, a facility which allows any section of code to be moved into screen RAM. One thoroughly unfair use of this is to explore 'Adventure' programs for character strings which might give useful hints! Every character other than space shows up in one form or another.

If the Sorcerer graphics system has a disadvantage, it is the amount of time we are tempted to spend in exploring its boundless possibilities! It does not attempt to compete with true high resolution systems, which may be so complex that they need processors of their own, or with colour, which would probably waste even more of our time without necessarily producing results of greater practical value. It does, however, provide a valuable addition to the Sorcerer's other capabilities.

CODE	SYM- BOL														
0		32		64	0	96	`	128		160		192		224	
1	Г	33		65	À	97	а	129		161		193	11.4	225	
2		34	ů.	66	В	98	Ь	130		162		194		226	
3		35	#	67	C	99	C	131		163	•	195		227	
4	4,	36	\$	68	D	100	d	132	•	164	4	196		228	
5	N	37	%	69	DE	101	e	133		165		197		229	
6	1	38	2.	70	F	102	f	134		166	F	198		230	
7	0	39	1	71	G	103	9	135		167		199		231	
8	R	40	(72	Н	104	h	136	0	168	h'1	200		232	
9	>	41)	73	I	105	i	137	-	169		201		233	
10	Ē	42	*	74	J	106	j	138	_	170		202		234	
11	W	43	+	75	K	107	k	139	_	171	17	203		235	
12	*	44	,	76	L	108	ï	140		172	1	204		236	
13	É	45		77	M	109	m	141	TY	173	+	205		237	
14	8	46		78	N	110	П	142	X	174		206		238	
15	Õ	47	1	79	0	111	0	143	1	175		207		239	
16	B	48	0	80	P	112	P	144	1	176		208		240	
17	9	49	Ī	81	Q	113	q	145	IF	177	***	209		241	
18	Ğ	50	2	82	R	114	r	146		178	XXX	210		242	
19	Õ	51	3	83	S	115	5	147		179		211		243	
20	ē	52	4	84	Ť	116	t	148		180	1	212	1	244	100
21	1	53	5	85	Ù	117	u	149		181	*	213		245	1
22	n	54	6	86	V	118	V	150		182	l i	214		246	
23	1	55	17	87	W	119	W	151		183		215	- EUG	247	
24	Z	56	8	88	X	120	X	152	•	184	5000	216		248	
25	1 +	57	9	89	Y	121	y	153		185	1	217		249	
26	0	58	1	90	Ż	122	Ž	154	1	186		218		250	
27	ė	59	j	91	Ē	123	1	155	1	187	-	219		251	
28	ě	60	1	92	1	124		156		188	1	220		252	
29	10	61	=	93	1	125	1 }	157		189	7	221		253	
30		62	>	94	_	126	~	158		190	L	222		254	1
31	9	63	12	95	_	127	*	159	17	191	1	223		255	

For most Navy Engineer lie beneat



There are a million and one things that could go wrong with this ship. Many of them lie beneath the surface of the water in the form of highly sophisticated machinery.

On board HMAS Perth, there is everything from 35000 shaft horsepower steam turbine driven engines to the latest computerised combat data systems.

What the Navy needs is Engineers to make sure all that gear doesn't go wrong. But, of course, before you can do that, you need a degree.

WE PAY OUR ENGINEERS WHILE THEY'RE STILL STUDYING TO BE ENGINEERS.

When you join the RAN College as a student you become a Midshipman. With a


salary. However, most of your time will be spent at the University of NSW. There you can take a degree in mechanical, or electrical engineering.

When you graduate as a Sub-Lieutenant you will have more than merely an engineering degree. You will also have the Navy's training in management and other executive skills.

The result is that by the time you're about 23, you'll be much further advanced than your civilian counterparts. Not only because of your technical expertise, but also your capacity to accept responsibility.

To enter the Navy as a Midshipman you must be an Australian Citizen under 20 on January 1st of your year of entry and meet our selection requirements. You must be matriculated or be doing matriculation this year.

neers the attractions of the surface.



However, if you're not doing your matriculation until next year you may be eligible for a Navy scholarship to help you through it.

Either way, ring any Navy Careers Adviser or fill out the coupon — and we'll send you more information.

MELBOURNE	(03) 61 3731
SYDNEY	(02) 212 1011
CANBERRA	(062) 82 2333
PERTH	(09) 325 6222
ADELAIDE	(08) 212 1455
HOBART	(002) 347077
BRISBANE	(07) 226 2626

You'll be surprised. The Navy is one hell of a way to get a degree.

Application forms are available now.
Send to: Navy Careers Office, GPO Box
XYZ, in your State Capital

I would like more information on:

- ☐ The Royal Australian Naval College
- ☐ The RAN College Scholarship

Name

Address

..... Postcode

Birthdate ...

Naval Engineer Officer.

Authorised by the Director General of Recruiting. Department of Defence

NEM3.DPS.111

OVER 1600 SOLD Are you fed

up with 'built up' projects? Why not build this very high quality kit computer and save over 50% on equivalent built up units!

FULL SIZE COMPUTER KIT

You are supplied with a full board including power-on EPROM monitor, 16K of RAM, cassette interface (relay activated) for universal control of any tape recorder, TV modulator and direct video output PLUS full size professional keyboard not a 'feel less' toy.

ALL THIS FOR ONLY

Cat. K-3600

OPTIONAL EXTRAS

Transformer (M-2325)		\$23.00
BASIC Interpreter (tape) (K-3602)	\$12.50
IC Socket Set (K-3603)		\$12.50

Yes, this would make the fully assembled computer with above options

ONLY \$387.50!

OUR MOST POPULAR KIT EVER!

> THE **FANTASTIC**

SUPER 80

Construction details and a full copy of the EA article is supplied with each kit. We also have available two very comprehensive manuals to assist in construction and programming:

Any extra parts shown in illustration

are sold as separate, chargeable items.

machine language routines, text editing, string operations. Also contains 25 error codes to assist you in programming.

- SYDNEY 290 3377

- TIGHES HILL 61 1896
 WOLLONGONG 2B 3800
 BURANDA 391 6233
- MELBOURNE 67 9834 ADELAIDE 212 1962



\ \ \\Z	72 57
A A A A A A A A A A A A A A A A A A A	WW
A NATI ABLE:	0.00
ADVANCED OF ORTION IN	\$49.50
	\$19.50
BASIC III LA TIDIT (K-3600)	\$39.50
S-100 Expansion Old	-12 N
S-100 Expansion Metal Case (H-3200)	Wh

DSE/A163M/LM

'660 Software

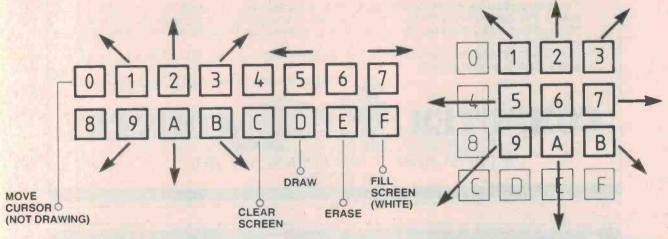
VIDEO DRAWING

This program comes from Frank Rees of Boort in Victorla, and is great for investigating graphic patterns on your screen. It's also handy as a 'video billboard' — and we'll leave the use of that to your imagination! The original version of this program was by Udo Pernisz, written for the 1802, but with a different monitor. The two diagrams show which keys do what on the keyboard — both for the 'standard' '660 keyboard and common hex keyboards.

You can draw white over the background ('normal'), or by pressing key 'F', you can draw in 'reverse'. There are 3072 pixels available on the whole screen, both in normal and reverse drawing modes. You have 64 pixels across and 48 pixels down. You can design shapes on a piece of squared graph paper ruled accordingly and then step your cursor (not drawing) around the screen to commence drawing, counting pixel moves as you go. It's easier doing it than writing about it! Don't try to draw

too fast as the processor has to have time to scan the keyboard and it's possible for key presses to be missed.

Contributions of programs (original or rewritten — but please quote original source if the latter) are always welcome, along with any hints or tips (Ed.).



The 'standard' '660 keyboard showing the functions of each key. The heavy arrows indicate which way the cursor moves when you press that key. One press moves the cursor one pixel position.

If you're using a hex keyboard like this, the heavy arrows indicate cursor movement for the relevant key. Keys 0, C, D, E and F have the same functions as the 'standard' keyboard.

Program Listing

0600	00 FF	DO NOTHING		16 22	GOTO 0622		36 00	SKP V6 = 00		A6 51	SET I = 0651
	A6 62	SET I = 0662		70 02	VO = VO + 02		16 56	00TO 0656		FO 55	VO: VO = M(I)
	F4 65	VO:V4 = M(I)	0630	16 A6	GO TO 06A6		16 08	ФОТО 0608		16,02	GO TO 0602
	6E 00	VE = 00		78 01	V8 = V8 + 01		68 00	V8 = 00		60 FF	SET VO = FF
	A6 67	SET I = 0667		A6 70	SET I = 0670	0660	16 34	GO TO 0634		61 80	SET V1 = 80
	PO 65	VO: VO = M(I)		FO 65	VO:VO = N(I)		80 00	VO = 00		A4 80	POINT I TO START OF SCREEN
	40 00	SKF V0 ≠ 00		EO A1	SKF VO # KEY PRESSED		00 03	CALL 0003 SUBROUTINE			
	16 5E	GOTO 065E		8E 00	VE = VO		01 01	CALL 0101 SUBROUTINE	0690	FO 55	M(I) = VO:VO, STORE VO
0610	EO 9E	SKF VO = KEY PRESSED		30 00	SKF VO = 00		02 03	CALL 0203 SUBROUTINE		71 01	V1 = V1 + 1
	16 QA	GO TO 060A		16 36	COTO 0636		05 07	CALL 0507 SUBROUTINE		31 00	SKF V1 = 00
	48 00	SKF V8 ≠ 00	0640	3E OC	SKF VE = OC		09 OA	CALL 090A SUBROUTINE		16 90	STORE VO @ 0690
	16 1E	GOTO 061E		4E OF	SKF VE # OF		OB 00	CALL OBOO SUBROUTINE		61 00	RESET VI TO OO
	38 06	SKF V8 = 06		16 76	GO TO 0676	0670	OC OF	CALL OCOF SUBROUTINE		AS 00	POINT I TO 0500
	16 32	GO TO 0632		A6 62	SET I = 0662		OD OE	CALL ODOE SUBROUTINE		PO 55	M(1) = VO:VO, STORE VO
	78 FF	V8 = V8 + FF		D1 21	SHDW 1 @ V1, V2		00 00	RETURN TO MONITOR		71 01	V1 = V1 + 1
	70 FF	VO = VO + FF		3E 00	SKF VE = 00		3E OC	SKF VE = OC	06A0	31 00	SKF VI = 00
0620	67 FF	V7 = FF		3F 00	SKF VF = 00		26 8A	DO ROUTINE AT 068A	0010		
	80 35	VO = VO - V3		D1 21	SHOW 1 @ V1,V2		3E OF	SKF VE = OF		16 9C	STORE VO @ 069C
	3F 01	SKF VF = 01	0650	4E OE	SKF VE # OE		00 E0	CLEAR SCREEN		OO RE	RETURN TO 067A
	16 2E	GO TO 062E		D1 21	SIDW 1 @ V1, V2		60 OE	SET VO = OE			
	77 01	V7 = V7 + 01		P4 15	TIMER = V4	0680	3E o₫	SKF VE = OC			
	70 FF	VO = VO + PF		P6 07	V6 = TEMER		60 OD	SET VO = OP			

FREE TRIP TO MELBOURNE THE HITACHI "PEACH"

One of the most powerful new microcomputers on the market which uses 6809 microprocessor. Comes with excellent super high resolution graphic - 640 x 200 dots and has a 40/80 character x 25 lines user programmable screens configuration.

ONE OF THE BEST COLOUR COMPUTERS ON THE MARKET

Computer Country is now proud to announce its "FREE TRIP TO MELBOURNE" plan. This plan applies only to interstate purchasers (non-Victorian) of an Hitachi Peach Computer Package.

(Note - Plan applies only to those systems having a minimum configuration value of \$4,000 retail without sales tax.)

This is the perfect opportunity to purchase one of the best computers systems of the microcomputer market. You can just buy hardware or add on any one of a number of software packages available which include word processing, general accounting, statistics, entertainment and educational.

This choice will give you a great price, a great computer system, a free trip to Melbourne and a special training session as well.

All in all - a great deal from Computer Country.

COMPUTER

COUNTRY

338 QUEEN STREET. MELBOURNE. VIC.. 3000 Tel. (03) 329 7533

Computer Country has done it again!

THE OSBORNE 1 HAS ARRIVED

For \$2,200 incls sales tax, you get the following, all in one package.

Hardware

- 1. Z80A CPU with 64K RAM.
- 2. Dual floppy disk drives
- 3. 5" CRT.
- 4. Business keyboard with numeric keypad and cursor keys.
- 5. RS-232C Interface.
- 6. IEEE 488 Interface.
- 7. Weatherproof, portable housing

Software

- 1. CP/M Operating System.
- WORDSTAR word processing with MAILMERGE.
- SUPERCALC electronic spreadsheet.
- 4. C-BASIC.
- 5. M-BASIC.

An unbelievable value.

Come lo COMPUTER

COUNTRY

338 QUEEN STREET. MELBOURNE. VIC.. 3000 Tel. (03) 329 7533

Sony unveils flat pocket TV with 50 mm screen

Sony Corporation has developed a flat pocket TV which employs a newly developed cathode ray tube only 16.5 mm thick with a 50 mm (diagonal) screen.

Called the 'FD Tube' (Flat Display Tube), the new ultrathin picture tube is shaped like a miniature paddle and allows the flat TV to be only 33 mm thick. The FD-200 was expected to be available in Japan from late February this year, costing 54 800 yen.

The FD-200 has a futuristic feel and can be enjoyed in a manner like the Walkman, Sony say.

Considerable work has been done on the development of flat display devices, and a number of prototypes have been announced, but up to now none have been commercialised because of the difficulty of mass production and other technical problems.

Unlike conventional picture tubes, the electron gun of this tube is positioned parallel to the phosphor screen. The electron beam from the electron gun is deflected by deflection plates to the phosphor screen (similar to the Sinclair — see Oct. 81 ETI, p.14).

In order to obtain a low-distortion picture, an electrostatic deflection system with a small deflection angle is employed for vertical deflection, and an electromagnetic deflection system with a larger deflection angle is employed for horizontal deflection. The deflection yoke is relatively thin because it incorporates only the horizontal-deflection coil assembly. Two ferrite initial deflection plates are employed in order to reduce the power required for horizontal deflection and to minimise the length of the deflection assembly.

In order to obtain a uniformly focused picture, automatic focusing is performed in the vertical direction. By connecting the deflection plate on the screen panel to the transparent electrode and connecting the opposite deflection plate to the high-voltage electrode on the electron gun, the thickness of the electronic lens is automatically adjusted for accurate vertical focusing.


The screen panel is plate glass, and phosphor is screened onto the flat screen. A new glass manufacturing process allows the funnel to be formed with high precision. These three factors make mass production of the new flat picture tube a reasonable proposition.

The FD-200's reduction in size and thickness has been made possible by the following innovations: a miniaturised flyback transformer (a high-voltage circuit which occupies considerable space in a conventional TV); a very thin deflection yoke; extensive use of ICs in the power supply circuit and deflection compensation circuit; and generous use of chip components throughout.

By means of the TV/Sound switch, the TV sound can be enjoyed by itself, while the screen is turned off to save battery power. Electronic tuning covers the VHF and UHF TV bands. External jacks are provided for household power and car battery power sources.

We do not know when, or if, the FD-200 will be available in Australia.





YOU'VE NEVER SEEN A CASSETTE DECK CLEANER

The ALLSOP 3 not only restores fidelity to the head. but cleans the two major troublespots, the capstan and the pinch roller, at the same time. Dirt build-up on the pinch roller and capstan are the leading causes of 'tape-eating' and slippage, ALLSOP 3 efficiently does the lot with a new patented, totally non-abrasive scrubbing and wiping action, not by scraping with abrasive tape. It's surprisingly simple and very effective.

You really have to see it for yourself. And you can at all leading record, hi-fi and department stores.

Sole Australian distributor: Communications Power Inc. (Aust.) Pty.Ltd. PO Box 246, Double Bay, NSW 2028, Ph (02) 357-2022 Telex AA23381

ARE YOU SEEING STRIPES INSTEAD OF STARS?

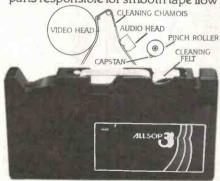


Youre watching your favorite superstars on your video cassette recorder. Whammo! Stripes across the screen ... distortion ... noise. Now, in addition to the hundreds of dollars you paid for this premium piece of equipment, you also face a hefty repair bill.

Not necessarily. Chances are you can stop distortion problems in 5 seconds flat with the revolutionary new VCR cleaner called ALLSOP 3.

ALLSOP 3 VCR CLEANER thoroughly removes oxides and other pollutants from your VCR's audio and video

heads, capstan and pinch roller—the parts responsible for smooth tape flow



and top performance.

Simply moisten the ALLSOP 3 cleaning cassette with special formula ALLSOP 3 VCR cleaning solution. Insert into your deck as you would a regular video tape. Press the "play" button and a non-abrasive felt pad and ultra-soft chamois go to work, one cleaning the capstan and pinch roller, the other cleaning the heads. The entire ALLSOP 3 cleaning cycle takes just five seconds, then shuts off automatically.

Now turn on the stars and see your money's worth.

AVAILABLE IN VHS & BETA

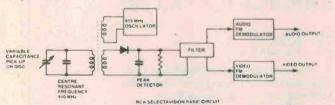
LOOK FOR ALLSOP 3 WHEREVER VIDEO PRODUCTS ARE SOLD.



Communications Power Inc. (AUST) Pty. Ltd. P.O. Box 246 Double Bay N.S.W. 2028 (02) 357-2022. Telex: 23381 "COMPOW"

Selectavision principles

RCA have released some information on the basic principles used in the replaying of their SelectaVision videodiscs (see also ETI, May '81, p.129).



As the disc rotates, the information stored on it produces capacitance variations in a special capacitance pickup system, which is incorporated in the type of circuit shown. The pickup and its associated components resonate at a centre frequency of 910 MHz. Both modulator circuits. The video bandthe video and the audio information are picked up in this circuit.

inductively coupled to the pickup circuit so that the oscillator signal is mixed with that from the pickup circuit to produce an amplitude modulated signal. The latter is fed to

a simple peak detector to form an FM signal corresponding to the signal recorded on the disc.

The FM signal is separated into its components by a suitable filter and the separated audio and video signals are then detected by FM dewidth is about 3 MHz. In the NTSC version of the circuit, the chroma A very stable 915 MHz oscillator is signal is present on a 1.53 MHz subcarrier and the luminance and chrominance components of this signal are separated by a filter.

Brian Dance

Peterson 'Model 6' speakers

Peterson's 'Model 6' monitor speakers have been well-known since their introduction in January 1978. They have recently been updated, the new version providing extended dynamic range, good transient response and reduced intermodulation distortion, according to Peterson.

790 mm high by 390 mm wide by 390 mm deep, giving a capacity of 82 litres. The box is heavily braced internally and constructed of 19 mm chipboard. The finish is woodgrain and black vinyl.

According to Peterson, the new Model 6 has a frequency response that is within ±3 dB from 50 Hz to 17 kHz, and a smooth impedance curve showing a nominal average of 9 ohms, with the lowest impedance point being 7 ohms.

The new Model 6 is a three-way system employing a 310 mm (12") bass unit featuring a 'curvalinear' cone and aluminium voice coil. The

Overall size of the units is 150 mm (6") mid-range driver is enclosed in its own spun metal chamber, and a modified horn tweeter, as used on the Peterson 'Andromeda' range, is employed. The system is a tuned reflex type with two twin ports. Suggested amplifier power is given as 10 watts to 100 watts, the speakers being rated at 120 W RMS.

Recommended retail price is under \$800. The new Model 6 loudspeakers are available from most hi-fi outlets nationally.

Further details from Peterson Speakers Laboratories, 7 Alex Ave, Moorabbin Vic. 3189.

Videodisc can record too?

The Sharp Corporation of Osaka, Japan, has developed a videodisc system which can be used for user-recording as well as replaying.

simple one, requiring a silicon laser in addition to a 127 mm (5 inch) terbium-dysprosium-iron based disc (somewhat similar to a floppy disc) which can store up to 200 Mbytes of information using a thermomagnetic effect.

The technological development is currently being transferred from the laboratory to the manufacturing section of Sharp's organisation in

Unfortunately the system is not a Nara, Japan. It is expected that it could become available within the next two years, but applications will initially be confined to the business office field.

> Later it is hoped that the cost can be greatly reduced so that the read, write and erase system will eventually find its way onto the consumer market.

> > **Brian Dance**

Not Just Speaker Wire THE HIGH DEFINITION SPEAKER WIRE

Conventional speaker wire limits the performance of your sound system by decreasing power output, restricting dynamic range, and reducing clarity and definition. You can significantly improve the performance of your audio system by switching from your present speaker wire to Monster Cable.

Constructed of over 500 strands of high purity copper in a unique configuration. Monster Cable is specifically engineered for low resistance, low capacitance, and low inductance. The Results?

Deeper, tighter bass. Maximum power transfer. Increased clarity and definition. Wider dynamic range.

Even low-powered systems show a remarkable improvement. Recommended by leading audio manufacturers, Monster Cable is safe to use with all amplifiers and receivers, regardless of design.

Don't be deceived by imitations. If it doesn't say Monster Cable you're not getting all the performance you paid for.

DISTRIBUTED BY CONVOY SYDNEY (02) 358 2088

Gale loudspeakers

Now you can afford to have the best-for less.

The remarkable British made Gale loudspeakers have earned a reputation for outstanding craftsmanship and performance.

The GS-410A in striking black and chrome finish or the GS-401C concave design in conventional American walnut both offer exceptional value for money.

Gale performance is outstanding by even the most critical standards. Hi-Fi studio magazine said; "This loudspeaker is certainly among the five best loudspeakers

Australian Hi-Fi magazine — "The Gale GS-401 A is one of the finest sounding dynamic loudspeakers that we have heard" And, "This is not a cheap speaker — until you look at it on a price/performance basis. Then it starts to look like a bargain"

Gale

Now Arena Distributors have just received a new shipment of Gales at a reduced price. Together with an unparalleled 7 year warranty, these fine loudspeakers represent excellent value for money — so buy now and have the best for less.



Available at leading hi-fi retailers Sole Australian agents



Australasia Ptv. Limited

1st Floor, 642 Albany Highway, Victoria Park, Western Australia 6100. Postal address: P.O. Box 178, East Victoria Park, Western Australia 6101. Telephone 361 5422 Telex/Arena 93299

Allsop disc cleaner

Allsop, well-known for their audio and video cassette recorder cleaning products, have produced a disc cleaning device featuring a unique action.

The device consists of a large weighted pad which rotates about a pivot that fits in the spindle hole of the record, as shown in the accompanying picture.

The record is placed on a nonstatic-inducing rubber mat and the cleaning device fitted after spraying the pad with the cleaning fluid supplied. The pad is then rotated around the tracks, removing the dirt. A brush is supplied to remove particles from the pad.

The Allsop record cleaner comes in an attractive and functional case and is due for release through record and hi-fi stores this month. More details from the importers, Communications Power Inc. P.O. Box 246, Double Bay NSW 2028.



Allsop's Orbitrac cleaner.

By the way, Allsop now have a Beta VCR cleaner to complement their VHS type.

The closest thing to perfection . . .

The latest release in the cartridge range from Audio Technica has created minor traffic jams at the exhibits in the Audio Fairs of Europe and USA since its introduction late last year.

general market, but after listening to the Audio Technica AT 1000 E through its matching transformer the audiences ceased talking of the price and spoke only of its incredible clarity and realism, according to Maurice Chapman, AT's local agent.

Only sixty of the AT 1000 E were manufactured, each one handcrafted in the research division of the company.

The most radical change from previous designs was the alldiamond cantilever. Gem mounting and polishing techniques were employed to achieve angle and finish, and laser-type measuring gauges were used for physical measurements.

The AT 1000, however, was only

It was the most expensive cart- half the story. The transformer, ridge yet to be released in the weighing an almost unbelievable seven kilos, was a piece of laboratory precision in itself, designed to parameters where distortion was totally unmeasurable on the most sophisticated instruments available, Maurice says.

> To those audiophiles who had seen only ruby cantilevers the end result was a sound that few could describe. Of the sixty produced, ten were reserved for Australia. The price is high: \$1195 for the AT 1000 and \$1190 for the 1000 T transformer. But Maurice says it is a once-in-a-lifetime chance to own the closest thing to perfection".

> More details from The Maurice Chapman Group Pty Ltd, 44 Dickson Ave, Artarmon NSW 2064. (02)438-3111.

Where do you get it? . . .

We've been a little tardy in telling people where to get goodies we've reviewed or featured in stories recently.

The KEF 105 Speakers: Arrow Electronics of 342 Kent St, Sydney, have them on show — and for sale, naturally — so give tham a bell on (02)29-6731 for an appointment. While you're there, make sure you see and hear the new Shure cartridge, already receiving rave reviews in the overseas

The Nakamichi turntable: We thought everybody knew that Convoy International Pty Ltd, of 4 Dowling St, Woolloomooloo 2011 were the Nakamichi agents. If you need more info on the TX-1000, or wish to arrange an audition (but call your bank manager/stockbroker first) then call them on (02)358-2088.



DAVID REID ELECTRONICS

IF YOU'RE INTO **ELECTRONICS** COME IN AND SEE US!

WE'RE A POSITIVE FORCE IN SYDNEY AND THE LARGEST ELECTRONICS DISTRIBUTOR IN NEW ZEALAND - WITH THOUSANDS OF ELECTRONIC PRODUCTS, COMPONENTS AND **ACCESSORIES**

YOU'LL SEE THE SIGN

DAVID REID ELECTRONICS LIMITED

Takapuna • Auckland City • Te Papapa • Hamilton Paimerston North • Petone • Wellington Christchurch • Dunedin • Sydney

Norrie 1439

DMM SALE!

Yes! We have slashed the price of the popular SOAR Digital Multimeter

- 3½ DIGIT L.C.D. DISPLAY
- 1% ACCURACY
- D.C. 1000V
- A.C. 600V
- RUGGED ABS CASE
- 0-2 MEG OHM
- AUTORANGING!

Now you can have a high accuracy Digital Multimeter for a fraction of

the normal cost. Grab either the ME533

(illustrated) or the ME532 (with continuity tester) NOW!

ME533 \$45.00 SAVE \$4.95 ME 532 \$54.95 SAVE \$5.00



20 AMP SHUNT TO SUIT BOTH METERS



ONLY \$8.50

Extends current range on meter to 20

Direct Amp reading on meter.

Javcar


125 York St., Sydney 2000 Ph: 264 6688

top Hi-Fi

400 Poweramp



3300 Preamp



1000 Noise Reduction Unit

Phase Linear U.S.A.

Get your running shoes on. If you're quick, now you can own the magic name in high-power pro Hi-Fi – for peanut prices! You'll save up to \$731 on recommended retail, and still get our guarantee, FREE metro delivery and installation. Call in for a mind-blowing demo, but make it soon!

7000 Cassette Deck: The King. Microscan; memory; quartz-PLL drive control; Dolby. Wow & flutter under 0.03%1 \$1,590. Now \$999

5400 Tuner: Digital synthesised tuning. Totally drift-free, AM/FM autoscan & memory. PLL MPX decoder, \$790, Now \$499

1100 Parametric Equalizer: \$890. Now \$399

1000 Auto Correlator: Possibly the single most dramatic sonic

Improvement you can make to your system. Will remove 10dB noise, lift dynamic range by 7.5dB+. \$490.

Now \$279

1300 Auto Correlator: \$330. Now \$179

3300 Preamp: Ingenious. Innovative. Almost immeasurable distortion. \$690. Now \$299

3300 Preamp/400 Power Amp Combo: Not just impressive, but absolutely staggering performance. 210W per channell \$1880. Now\$1199

3300 Preamp/300 Power Amp Combo: A little less, (120W) \$1530.

ONLY WHILE STOCKS LAST!
Mail Order Accepted

Len Walls


Bankcard accepted
& finance arranged for approved applicants

Company of applicants

when you're serious about Hi-Fi

50 Burns Bay Rd, Lane Cove. Open Thursday night and all day Saturday Phone 427 1204, 427 1205





The versatile Sharp-Optonica RT-9100 cassette electronic tape processor.

Modern tape recorder technology

Part 2

This article concludes Brian Dance's look at the technology and techniques employed in modern analogue tape and cassette recorders.

Brian Dance

Practical amplifiers

The frequency response required for a tape playback amplifier or for a recording amplifier is most easily obtained using a feedback network. A very simple playback amplifier is shown in Figure 9, where the components R2C2 and R3C3 form circuits with time constants to provide the required response.

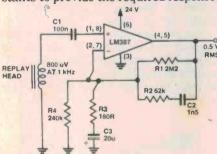


Figure 9. A simple playback amplifier with equalisation (National Semiconductor).

In a practical circuit the design would be far more complex, partly because of the required switching and logic circuitry and partly because many manufacturers employ discrete transistors rather than monolithic devices.

The recording equalisation amplifier of the Teac 35-2B open-reel tape deck contains the circuit of Figure 10 for the

adjustment of the equalisation at high frequencies. When the slider of VR1 is set to the far left position in Figure 10, the circuit becomes equivalent to that of Figure 11; so the FET Tr1 remains off.

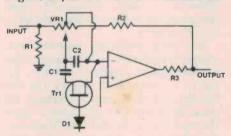


Figure 10. Part of the equalisation circuit of the Teac 35-2B recorder.

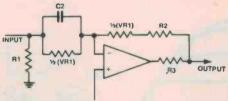


Figure 11. Equivalent circuit of Figure 10 when VR1 slider is on the left (Teac).

High frequency signals can now pass through C2, which bypasses the left hand half of VR1 so that the level of these signals at the input of the amplifier is increased and the high frequency gain is raised.

When the slider of VR1 is set as far to the right in Figure 10 as possible, this provides the minimum high frequency gain. The circuit is now equivalent to that of Figure 12, with C2 in the negative feedback loop so that feedback is a maximum, and the gain a minimum, at high frequencies.

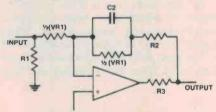


Figure 12. Equivalent circuit of Figure 10 when VR1 slider is on the right (Teac).

At the centre position of VR1, C2 is shorted out and the amplifier has a level response. If the tape speed switch is set to the 'low' position, Tr1 is turned on so that C1 is placed in parallel with C2 to optimise the time constant. The circuit provides a maximum equalisation of about ±8 dB at 10 kHz and eliminates the need for adjusting the recording equalisation circuit manually each time the tape speed selector is changed.

Dyneq

Tandberg employ a dynamic equalisation system known as 'Dyneq'. The conventional recording amplifier has a steadily rising gain at high frequencies in order to obtain a flat frequency response over the audio range. However, this rising gain equalisation can have a bad effect at high recording levels in loud passages where a low distortion is more important than a level characteristic.

In a Dyneq recording amplifier, the gain at high frequencies is automatically adjusted so that tape overload is prevented. If the output is low at high frequencies, no alteration in the equalisation curve (the -30 dB curve of Figure 13) is required. However, as the

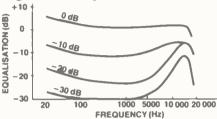


Figure 13. Equalisation frequency response of the Tandberg Dyneg system.

high frequency signal level increases, the high frequency gain is reduced until no boost at all is provided (0 dB curve of Figure 13). It is claimed that this reduces the high frequency distortion from over 60% to under 10% and the high frequency signal-to-noise ratio (where signal-to-noise ratio is most vital) by up to 15 dB. As the Dyneq system operates only in the recording chain and not in the replay amplifier, tapes recorded using it are fully compatible with other systems. Without the Dyneq system, the 0 dB curve of Figure 13 would have the same shape as the -30 dB curve, and the 20 kHz peak would be at a level of just over +20 dB.

All tape users know of the excessive distortion which arises when the tape is overloaded, but what is not often appreciated is that the saturation level of the tape falls with increasing signal frequency. Teac have pointed out that

most manufacturers quote the frequency response at each tape speed of their equipment, but few manufacturers quote the level at which the response was measured; usually this level is some 10 to 20 dB below the operating reference level (0 dB or 0 VU on the signal level meter). As shown in Figure 14, the response at the 0 dB level may be considerably inferior to the quoted response, but this will not usually matter in practice, since the level of high frequency signals in music is usually considerably lower than the level of the lower frequencies.

The bias oscillator

The bias oscillator should operate at a frequency far above the maximum signal frequency to be recorded, or unwanted 'beats' may be generated with the signal. In addition, the bias noise becomes smaller as the frequency is increased, although there is little to be gained by the use of a frequency above about 120 kHz. The use of an unnecessarily high frequency results in greater power losses, so the bias oscillator must operate at a high level.

It is important that the bias oscillator should produce a low distortion waveform without any direct current component which would produce asymmetrical magnetisation of the tape and hence noise. The presence of unwanted harmonics in the bias signal increases the chance of unwanted beats being produced. Similarly, the oscillator frequency should be stable so that its frequency does not wander into regions where it causes beat notes. In addition, if the bias frequency changes, the rejection provided by the bias trap (see later) will be impaired.

The bias oscillator operates only when the equipment is being used in the record mode. It supplies a 100 kHz signal to the erase head (Figure 15). The oscillator current passing through the erase head must be adequate to cause the tape to be saturated for efficient erasure, but as the tape moves away from

the head it is taken through hysteresis cycles of smaller and smaller amplitude until the amplitude becomes zero and virtually no magnetism remains on the tape. The erasing efficiency rises very rapidly indeed with the current passing through the erase head (Figure 16).




Figure 16. Erasure obtained with various values of the erase head current (JVC).

The output of the bias oscillator is also coupled through a capacitor or an RC network to the record head. The input signal from the recording amplifier is also applied to the record head, as shown in Figure 15. The bias trap, L1C1, resonates at the bias frequency and prevents any appreciable amount of bias current from flowing into the recording amplifier, where it could cause distortion, beat with the signal or produce an incorrect signal level indication. An additional series tuned circuit, L2C2, may be used (shown dotted in Figure 15) to provide further bias rejection.

Why bias?

If the ac input signal is applied to the recording head without the use of any high frequency bias, a signal can be recorded on the tape, but (as shown in Figure 17) it is severely distorted. When the instantaneous value of the input signal is very small, it produces no permanent magnetisation of the tape and this results in a very bad crossover distortion effect on the tape. Additional distortion is added by the non-linearity of the hysteresis curve.

It is possible to record by using a permanent magnet to bias the tape to saturation, but this results in much inferior results as regards distortion and signal-to-noise ratio than when high frequency

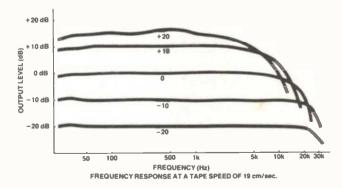


Figure 14. Frequency response falls at high signal levels (Teac).

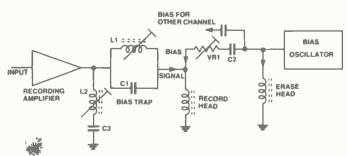


Figure 15. A basic bias oscillator circuit connected to the erase and record heads.

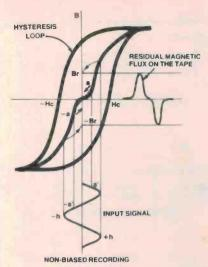


Figure 17. Recording without bias produces severe distortion (Teac).




Figure 18. The addition of HF bias to the signal produces a composite wave (Teac).

bias is used. In the circuit of Figure 15 the signal current and bias currents combine to produce a composite modulated waveform, as shown in Figure 18. The recording head receives the composite waveform, and the non-linear portions of the initial magnetisation curve are masked by the bias current so that the composite signal effectively uses only the linear portions (Figure 19).

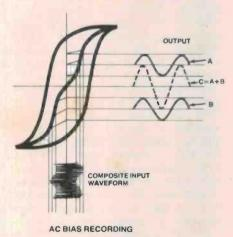



Figure 19. Recording the signal plus blas can produce low distortion (Teac).

It is important that the bias current is near to the optimum value. As the bias current is increased, the distortion level falls and the signal amplitude recorded on the tape rises, reaching a maximum before falling again at high values of the bias current, as shown in Figure 20 for a typical system. The bias characteristics



A view of the Revox B77 open-reel deck with the top cover removed to show the tape heads, etc.

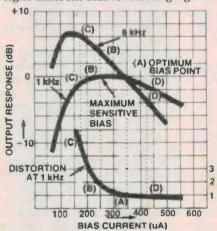
are affected by the head and by the tape used, so the bias current should be adjusted to its optimum value for each type of tape used. The bias level affects the frequency response. In Figure 16 the bias level is adjusted by VR1.

B.E.S.T. System

JVC have introduced a computer system for automatically adjusting the equipment circuit parameters (bias, equalisation and sensitivity) to meet the exact needs of each type of tape employed. Known as the B.E.S.T. (Bias, Equalisation, Sensitivity of Tape) tuning system, it performs tests for about 25 seconds in order to set the parameters to their optimum value, no matter whether conventional gamma-ironoxide, chrome, ferrichrome or metal tape is being used. Each of these four categories of tape can vary widely in characteristics and the B.E.S.T. system 'tunes' the equipment for optimum performance, not just for the category of tape (as would be the case with a fourposition switch), but to optimise the parameters for the measured characteristics of the tape used.

When the start button is operated, a LED flashes and the tape runs for about 1.6 seconds to take up the leader tape, after which it operates in the recording mode for 2.8 seconds with no signal ap-

plied whilst working conditions are attained. Marker signals of 60 ms duration are then recorded, followed by eight sets of 1 kHz and 7 kHz test signals at eight different bias levels ranging from

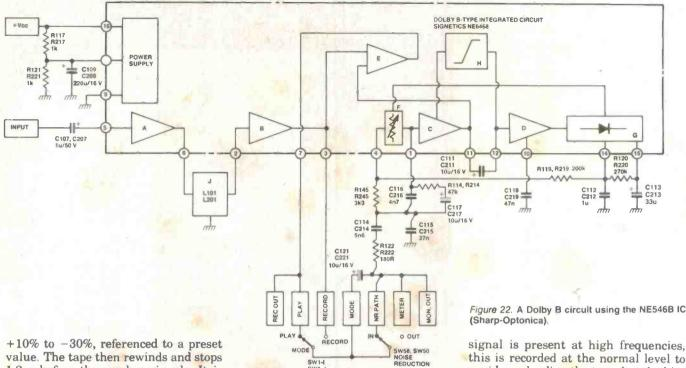


BIAS CURRENT VS. RELATIVE OUTPUT LEVEL/DISTORTION

DISTORTION (%)

	SENS	DISTOR	
POINT	1 kHz	8 kHz	-TION
(A)OPTIMUM	OPTIMUM	OPTIMUM	GOOD
(B)	HIGHER	HIGHER	POOR
(C)	LOWER	HIGHER	POOR
(D)	LOWER	LOWER	GOOD

Figure 20. Effect of bias current on distortion and recording level (JVC).



+10% to -30%, referenced to a preset value. The tape then rewinds and stops 1.2 s before the marker signals. It is automatically played back while the output levels of the paired 1 kHz and 7 kHz signals are compared until two with matched outputs are found, so that the bias level can be selected.

The recording mode then follows, with no signals applied for the first 2.8 s, after which two markers and a 1 kHz reference signal are recorded. A 12.5 kHz signal is recorded every 60 ms with the equaliser peaking frequency sweeping in eight steps from the lowest to the highest so that the best equalising setting can be chosen. This is then repeated for the left channel.

A 1 kHz signal is then recorded in eight amplitude steps from the lowest to the highest every 60 ms, so that the sensitivity can be automatically set. The deck then rewinds the tape, stopping 1.2 seconds ahead of the second markers, and automatically plays it back. The 1 kHz and 12.5 kHz output signals from the right channel are compared and matched with levels stored in the memory, followed by the left channel signals. The memorised 1 kHz reference level is subsequently compared by computer with the eight 1 kHz signals recorded for sensitivity adjustment, and the matched signal is then memorised. Finally the tape is rewound ready for use with all settings at their optimum value!

A microcomputer chip has been especially developed for this application — a 4-bit, 42-pin device containing 2K of ROM. Figure 21 shows frequency response curves obtained before and after equipment parameter setting with the B.E.S.T. computer system.

100 10 000 500 2000 200 1000 5000 20 000 FREQUENCY (Hz)

SW1-J

Figure 21. Improvement claimed by setting the parameters using JVC's B.E.S.T. system.

Noise reduction

One of the main problems in designing hi-fi tape recorders for operation at relatively low tape speeds is that of ensuring that high frequency noise (hiss) is unobtrusive, even during quiet passages. Various noise reduction systems have been employed to combat this problem, the best known being from Dolby Laboratories, but as these have often been described in detail, only a general review will be included here.

The Dolby A system is employed in top-quality recording systems. It is complex; the whole audio spectrum is divided into four frequency bands, each of which is separately processed. The Dolby B system is much simplier and is extensively used in cassette and other recorders. When the signal level at frequencies above 1 kHz is relatively low, the gain of the recording amplifier is increased so that the low-level signal is recorded at a higher level than normal. On playback the signal is attenuated at high frequencies to bring the level back to normal, and in doing so the high frequency tape hiss is also attenuated so that it is not obtrusive. If a high-level

signal is present at high frequencies, this is recorded at the normal level to avoid overloading the tape, but the hiss does not cause a problem in the presence of such high-level signals.

It should be noted that the Dolby system involves both the recording and the replay processes, although there have been proposals for the radio broadcasting of Dolby companded signals. Dolby B offers up to 10 dB reduction in noise.

The Dolby B system can employ a fairly simple circuit using the specially produced Signetics integrated circuit NE546B. The circuit shown in Figure 22 is that employed in the Sharp-Optonica RT-1616 series of cassette recorders. Two normal amplifier stages are marked A and B, whilst the Dolby summing amlifier E inverts the polarity and has a gain of -1. A high speed Dolby side chain limiter F, C, D and G operates on the high or medium frequency signals. The output signal from the Dolby side chain amplifier is added to the ordinary signal from B in the record mode to provide the amplitude compression, whilst in the replay mode they are subtracted from each other to provide the expander characteristics.

Pioneer, amongst a number of manufacturers, has selected the fairly new Dolby C circuit for their latest cassette decks. Like the Dolby B system, Dolby C compands only the mid and high frequencies, but produces a noise reduction of some 20 dB. Dolby C offers a dynamic range as wide as 90 dB. The antisaturation and spectral skewing circuits in Dolby C systems prevent saturationinduced clipping of the audio waveforms and increase the MOL (Maximum Output Level) at high frequencies.

A number of other noise-reducing systems compete with Dolby circuits. JVC have developed their ANRS Automatic Noise Reduction System and their 'Super ANRS', ANRS operates on low-level, high frequency input signals in much the same way as Dolby circuitry, but Super ANRS also operates on high-level, high frequency signals. An identical response can be obtained from ANRS and Dolby, but not from Super ANRS and Dolby. The Super ANRS system records high-level, high frequency signals at a level on the tape which is below its saturation level, whereas they are reciprocally compensated during playback. Super ANRS produces a response like ANRS and Dolby circuitry when the signal level is low

JVC state that these systems can improve the signal-to-noise ratio by 5 dB at 1 kHz and by 10 dB at 5 kHz and above. The Super ANRS system has now been miniaturised by the use of a special integrated circuit.

Perhaps it should be made quite clear that the noise reduction systems discussed can reduce only the noise added between the recording part of the noise reduction system and the replay part of this system. They are not likely to affect hum, clicks or other such forms of noise.

Signal meters

A tape recorder requires some form of indicator to show the level at which the recording is taking place, since if the level is too high tape overloading and severe distortion on playback will occur, whereas if the level is too low the tape noise will be much higher than it need be. It may be noted that tape overloading occurs well before amplifier overloading.

One type of meter is the VU or 'volume unit' meter. This provides an indication of the mean signal level being applied to the tape, ignoring any very short, high value peak transient voltages in the signal since the mechanical inertia of the meter prevents the needle from moving very rapidly to accommodate short transients. However, such a meter should provide a response fast enough to provide an indication of about 99% of the signal level within about ¼ second, and similarly the meter indication should return fairly rapidly to zero when the signal is removed.

A VU meter scale may be calibrated from about -20 dB up to the 0 VU mark, which is the normal recording level, and the part of the scale on the right hand side of this 0 VU mark is often in red.

Another type of meter circuit indicates the peak signal level even though the peaks may be of very short duration. The rise time of the meter indication is



The JVC type KD-A11 stereo cassette deck.

very short (a few ms), but the decay time of the indication is much longer (somewhat less that 1 s) so that the user has time to read the peak indication given.

Transport systems

Electronic techniques are now becoming far more widely used for the control of tape transport systems. For example, the Sharp-Optonica RT-1616 series employs a phase-locked loop circuit to ensure that the running of the tape is always kept as steady as possible during operation. The quartz crystal reference signal is divided down in frequency and the resulting high stability is signal compared in phase with a signal produced by a tacho-generator on the servo motor, the frequency of this latter signal

being proportional to the motor speed. A feedback system locks the speed of the motor rotation to the reference signal from the quartz oscillator so that variations of the supply voltage are minimised.

The quartz crystal (marked HC-18U in Figure 23) generates a 10.24 MHz signal which IC2 divides to 2.5 kHz. The latter is applied to pin 6 of the M51728L phase locked loop (IC1). Any phase difference between the motor tacho and reference signals is converted into an error voltage, which appears at pin 1 of IC1. This passes through a low-pass filter and is smoothed by an integrating circuit before being passed to the motor control Darlington transistor, Q1, which provides the motor current.

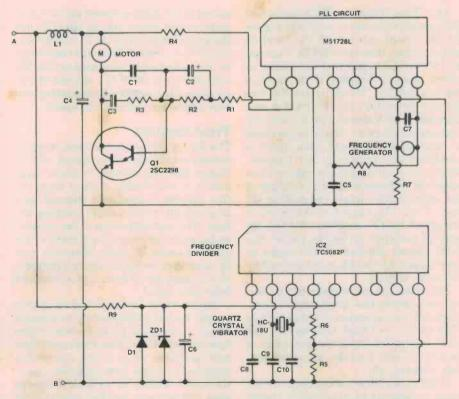


Figure 23. A quartz-stabilised phase-locked loop for motor speed control (Sharp-Optonica).

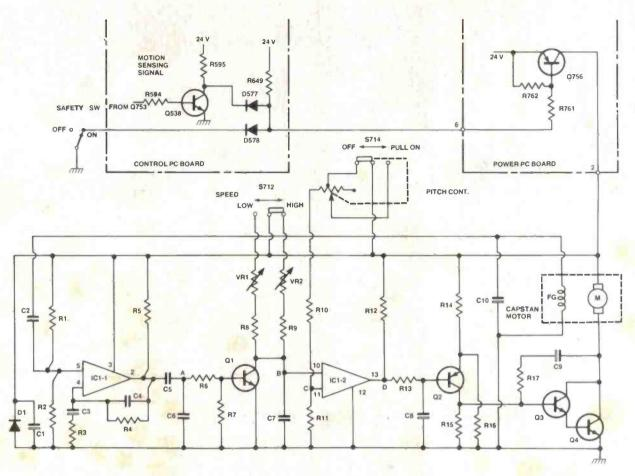


Figure 24. The servo speed control circuit used in the Tascam 35-2B deck.

The Teac Tascam 35-2B open-reel deck employs the servo circuit of Figure 24 for speed control of the capstan motor. When transistor Q756 is turned on by current to pin 6 of the power pc board, power is supplied to the capstan servo amplifier. The dc motor has frequency generator coils (FG) which produce a sinewave signal with a frequency and amplitude proportional to the speed of rotation of the motor. This signal is amplified and shaped by IC1-1 to produce a constant amplitude square wave which is differentiated and coupled to the monostable circuit comprising Q1 and IC1-2. The output of the latter is smoothed by C8, amplified by Q2, Q3 and Q4 and then drives the motor. The motor speed depends on the mean dolevel at point D, which is determined by the pulse width T.

Therefore the motor speed can be varied by altering the charging time constant of C7 by selection of either VR1 or VR2 for low and high tape speeds. The pitch control changes the potential of point C so as to provide tape speed control of about $\pm 6\%$.

If the motor load is increased, the frequency generated by the coil FG tends to decrease, resulting in an increased

period of the differentiated waveform at point A and hence also at point D, but the pulse width at point D is kept constant. The mean dc level at D decreases as the pulse period increases so that the collector currents of Q2, Q3 and Q4 all increase so as to increase the motor current and hence maintain its speed.

Triac control

The Revox B77 open-reel deck employs motors which can be supplied with a higher starting current to move large and relatively heavy reels of tape, but this current is gradually reduced by a triac circuit to the normal running voltage. The circumference of the capstan motor rotor contains a set of teeth which create a series of pulses; these are read by a tachometer head and their frequency is compared with that of a standard reference signal.

Tape motion in the B77 deck is constantly sensed automatically by a circuit using a magnetic pickup sensor. This tape motion sensor prevents tape transport problems even if the recorder is switched from fast forward to play, since the logic circuitry of the deck stores the play instruction until the tape has virtually ceased moving before carrying it

out. This is especially important in a recorder designed to carry 267 mm (10½") reels, which have considerable angular momentum on fast wind.

Apart from speed control of the tape system, tape recorders often employ brushless Hall effect motors, which avoid the noise generated by sparking at the brushes of conventional motors and which provide greatly improved reliability, since motor brushes wear down more quickly than most other components of tape recorders. However, Hall effect motors require transistor switching circuitry for their operation and this adds to the circuit complexity of the recorder.

The new Pioneer series of CT decks employs three brushless Hall effect motors which are controlled by special drive and control ICs. In the top CT-9R model speed is controlled by reference to a quartz-stabilised oscillator by a servo system. It is claimed that the Hall effect motors driving the reels exert a very constant amount of tension on the tape, which allows the most intimate contact between the tape and the heads, and that this results in fewer dropouts, reduced output level variation and less modulation noise.

Search systems

Many modern recorders quickly find the required part of a tape without replaying a large portion of it. Sharp-Optonica employ an APSS (Auto Programme Search System) on some of their cassette recorder models. This enables the tape to be scanned at high speed until a blank section without a signal is located between sections of the programme. The tape then stops or automatically starts to play back, with a facility for the skipping or repetition of the succeeding part of the tape. This APSS system is actuated by electronically controlled solenoids.


JVC have developed a Music Scan System to provide direct access to any part of a tape in much the same way as one has direct access to any part of a disc recording. In the single music scan system, the model KD-A55 uses a third monophonic head in addition to the normal record/play and erase heads to sense the blanks between musical selections. This third head detects blanks of half a second or more and sends an output to a transistor amplifier and a highgain dual op-amp IC, which in turn triggers the playback function. It can be used to find the beginning of the next section or the beginning of the previous section automatically. JVC also employ their Multiple Music Scan system in decks such as the KD-A22, in which the record/play head doubles as a scan head.

Some JVC decks also employ their 'Search and Look' system, which searches out the maximum input level and locks it around the +3 VU mark as the peak level so that one can record with minimum distortion over the entire audio range. Unlike the automatic gain and automatic level control used by some manufacturers the search and look system does not alter the input/

output response.

The Pioneer CT-R decks all include 'CAC' (Computer Aided Convenience), in which microprocessor control enables the user to press a blank search button to automatically set fast forward or reverse wind to seek out the blanks between the recorded items of a duration of over 8 s; rewinding to the point where there is a 4 s space between the last recorded portion and the point where the recording will begin again is automatic. In addition, a scanning system enables about the first 7 s of each section on the tape to be replayed one after the other, skipping the remainder of each section unless the play button is operated. This facility is available in forward or rewind directions. The system also allows one to return to the beginning of a section at the touch of a button, to repeat a section as many times as one wishes or to move rapidly to the next section.

ELECTROCRAFT



SALE SALE

STOCKTAKING SALE

	Log Periodic	N/PRICE	S/P
Hills TL3)	10 Elements	\$74.14	\$47
Hills TL2)	7 Elements	\$63.00	\$39
HI-Q FM	5 Elements		\$20
Matchmaster	82C8	\$94.18	\$59
Matchmaster	82C7	\$89.16	\$53
Matchmaster	82C1	\$32.00	\$24
Austenna A1	080 8E1	\$37.12	\$30
Belling Lee	Helical Whip		
with Jead plus	g & base		\$20

Wide Band-Amplifiers

ı	Mast	Make	Gain	Input	Mhz
п	Head			Output (ohm)	
п	MH26	Ecraft	26dB	75-75	40-860
ı	MHU26	Ecraft	22dB	75-75	400-860
ı	MH20	Kingray	20dB	75/300-75/300	40-250
ı	MHU20	Kingray	18dB	75/300-75/300	40-860
ı	MH4	Hills	25dB	75/300-75/300	40-250

Distribution Amplifiers Ecraft

	Output	Gain	Input	Mhz
			Output	
16-100	100M/v	16dB	75-75 ohm	40-860
27-100	100M/v	27dB	75-75 ohm	40-860
16-500	500M/v	16dB	75-75 ohm	40-860
27-500	500M/v	27dB	75-75 ohm	40-860

All above amplifiers are available with diplexer separate VHF-UHF inputs Our Highest Gain Amplifier

40-500 500M/v 40dB gain with High-Low band gains controls 40-860Mhz 10-1200 1.2 volts output 10dB gain power amplifier, can be used in series with 27-500 40-860Mhz will really push VHF-UHF Signal down the lines without cross modulation. Total of 37dB gain or if used with 40-500 50dB gain

Cables-Cables

Double screened 75 ohm (Aluminium braid & Aluminium Foil) insertion loss
3.59 at 216 Mhz 6.68dB at 692 Mhz per
100ft. \$44.00 for 152.4 metre roll

Splitter Amplifiers
8 models 4 at 16dB gain — 4 at 25dB gain. Very good for household or small unit installations.
'SPECIAL WHILST STOCKS LAST'
British LabGear distribution amplifiers
40-860Mhz 20dB gain \$55.00
FREE VERBAL ADVICE GIVEN. WE

CANNOT ENTER INTO
CORRESPONDENCE.
INTERSTATE ORDERS — BANK
CHEQUE OR MONEY ORDER ONLY.

ELECTROCRAFT

68 Whiting Street, Artarmon, NSW 2064. PO Box 398. Phone (02) 438-4308 ext 6. Hours: Mon-Fri. 8am to 5pm.

RISTON 3000

Sensitized P.C.B. Material "TO GO"

Inches	Single	Double
24 x 18	\$22.50	\$30.00
18 x 12	\$12.50	\$16.00
12 x 12	\$8.00	\$10.75
12 x 6	\$4.50	\$5.85
12 x 3	\$2.50	\$3.25

DISCOUNTS

\$100 Less 10% \$250 Less 121/2% \$1000 Less 15% Plus Sales Tax If Applicable

COMPONENTS, ACCESSORIES
"WITH THE LOT"
SPECIALIST SCHOOL

SUPPLY SERVICE
"SUNNY SIDE UP"

3M Brand Scotchcal and Image 'N Transfer



101 Burgundy St, Heidelberg 3084 (03) 458 2976 Telex AA 37678 MELTON (03) 743 1011

ELECTRONIC COMPONENTS
& ACCESSORIES

COMPUTER GAMES GENIUS

Do you have the ability to write exciting arcade-type games programs for colour computers like the VIC 20 or Apple? Would you like to earn fantastic money, putting this skill to work for us, either full or part time?

If you have good experience in developing assembly-language programs for the 6502 processor, and your answer to both these questions is YES, we'd like to hear from you – fast. Please write to me at the address below, giving full details of your background and the programs you have produced.

Write to:

Jim Rowe, Technical Director Dick Smith Electronics Pty Ltd. P.O. Box 321,

NORTH RYDE, NSW. 2113.

Complete Disco System



for only \$2950

including

- LENTIK PDM 1000 MIXER
- TWO TECHNICS SLB 202 **TURNTABLES**
- LENTIK 150W RMS POWER AMP
- TWO LENTIK 112 HT 3 WAY **ENCLOSURES** (rated at 150W
- MICROPHONE HEADPHONES AND ALL NECESSARY LEADS
- MUSICOLOR IV
- FOUR PAR 38 LIGHT BOXES (four globes in box)
- ONE YEAR PARTS AND LABOUR WARRANTY

LENTIK PA 4200

- 150W RMS
- 4 CHANNEL
- BUILT IN REVERB
- BASS AND TREBLE CONTROL ON EACH CHANNEL
- MASTER VOLUME AND MASTER REVERB

\$565

Without

\$515

\$299



LENTIK SLAVE AMPS

)	75W	MONO	

- 75 + 75 STEREO \$390 • 150W MONO \$350
- 150 + 150W STEREO \$495

 350W MONO \$450

MANUFACTURED IN QUEENSLAND BY:

UNITED SOUND SYSTEMS

Corner Ann and Warner Streets, Fortitude Valley 4006. Phone 52 2899, 52 7538 SERVING QUEENSLAND AND NORTHERN NEW SOUTH WALES

UNITED SOUND SYSTEMS OLD. AGENT FOR ETONE

Models available ex stock

611 12" 300 mm 30W RMS \$34.90 616 12" 300 mm Twin Cone \$42.60 511 12" 300 mm 40W RMS \$45.10 300 mm Twin Cone \$60.20 231 12" 300 mm 60W RMS \$66.20 236 12" 300 mm Twin Cone \$79.20 241 12" 300 mm 80W RMS \$82.95 246 12" 300 mm Twin Cone \$88.20 451 12" 380 mm 100W RMS \$140.50 484 12" 380 mm 200W RMS \$220.40 801 15" 380 mm 200W RMS \$242.20



805 15" 380 mm 250W RMS \$247.30

BACKGROUND MUSIC TOO EXPENSIVE NOT WITH A LENTIK AM/FM AUTO REV

CASSETTE RADIO

-AM/FM Radio -Auto Reverse Cassette Deck -Built in 20 watt Amplifler -Ine out socket

Only requires speakers

\$399

All prices include freight to Qld. Coastal Cities. Trade inquiries welcomed

THE 30 CM CONVERTIBLE: MONITOR AND T.V. SET



\$139.50


If you need a monitor for your computer, consider this dual purpose set. A fully-fledged B/W TV set with RCA input for your computer. Alternatively, you could use the set in conjunction with a video camera as a closed circuit TV system. A simple switch allows easy change-over from TV to monitor. Available only

PHILIPS

See us at Northpoint HI-Fi for the new range of Philips loudspeakers and crossover networks. We have the ETI 4000 series speakers on display as well as other Philips kits. You can buy sets with or without boxes, any way you like. Come in for an audition, or write for further information.



northpoint hi-fi 100 Miller St, North Sydney. Ph 922-7780.



SYNERGISTICS ... Universal Loudspeakers

After two years of design research, Synergistics— one of the most Innovative speaker manufacturers— have solved the speaker problem for those who want accurate sound reproduction, regardless of the type of music. These Synergistics universal speakers incorporate completely redesigned components, many created solely for the new line. With innovative engineering, state-of-the-art components, and realistic reproduction of all music regardless of style, Synergistics has scored a break-through and an engineering triumph. Each speaker offers uncompromised accuracy and high performance perfectly suited for all types of music and listening environments.


SEE THE SYNERGISTICS RANGE AT

EMERSON RADIO AUSTRALIA PTY. LTD.

106 Belmore Road, Riverwood NSW 2210 Ph: (02) 534 5266 95 Argus Street, Cheltenham, VIC 3192

man grant review

NAD 6150C cassette deck — almost the best!



The NAD 6150C cassette deck has been designed as a high-quality product at a competitive price, and Louis Challis found that its performance was certainly above average.

NAD 6150C CASSETTE DECK

Dimensions: 420 mm wide x 112 mm high

x 263 mm deep Weight: 5.5 kg Price: \$439 rrp

Manufactured: In Japan by NAD

Distributor: Falk Electrosound, 28 King St,

Rockdale NSW 2216. (02)597-1111.

NAD is a relatively new name in Australia, and this is only the second of their products to have reached us for review. The avowed aim of the NAD Corporation has been to produce equipment in the upper quarter of the possible quality range, with US prices that generally lie well below their competitors' prices. One obvious question is whether that philosophy has been carried through to the Australian market as well.



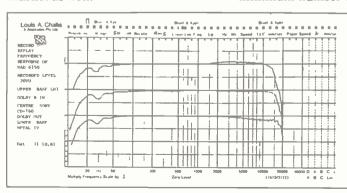
The NAD 6150C is a good example of how a progressive design philosphy can produce a competitive product with above average performance. This is one of the first of the Dolby C decks released by NAD and as such its performance can be directly compared with a number of other decks incorporating Dolby C that we have reviewed over the last six months. The design philosophy on the 6150C deck has been to provide the minimum number of essential controls

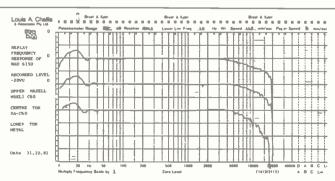
Louis Challis

commensurate with achieving an adequate user flexibility, good ergonomic design and good performance.

The deck

The deck has its controls and display functions grouped into three main sections. On the left hand side, adjacent to the cassette well, is a rectangular eject button, a similarly shaped power on/off switch and immediately below a tipring-and-sleeve headphone socket. The





activation of the power socket brings on a white illuminated light behind the cassette well together with two of the LEDs in the recording level display at the right hand end of the deck.

The cassette well itself is a trifle unusual, in that activation of the eject button brings into play a mechanical, geared flywheel and associated cord and spring assembly. This slows down what would otherwise be a rather violent movement as the lid tips forward. This system contrasts with some of the pneumatic and alternative types of dashpot dampers that we have seen recently, and in my opinion it does not provide as smooth a performance as those other possible options. Nevertheless it performs its function reasonably well, and is in keeping with the designers' philosophy of putting the high-performance functional components where they are most needed. The cassette drive mechanism features a two-head configuration and, as we will see later, the machine does not markedly suffer from this choice.

At the top centre of the deck are six elongated controls laid out in two rows of three, one above the other. The top row incorporates the servo control buttons for Rewind, Play and Fast Forward in a logical manner, while the bottom row has Stop, Record and Pause buttons. The Record button is supplemented by a red LED and the Pause button by a green one. The control switches are all interlocked and it is possible to transpose directly from almost any given function. Any such action is coped with simply and straightforwardly, without fuss or bother. The Record switch is interlocked with the Play switch in the conventional manner and presents no problems in use because the designers have sensibly placed the Record button immediately below the Play button.

Below these primary controls are a three-digit tape counter with reset, a memory on/off switch, which allows you to rewind directly back to the 000 position, a multiplex filter which allows you to record off FM and reject all frequencies above 17 kHz (specifically the pilot tone carrier of the transmission), a tape selector switch for normal gamma ferric oxide, special or any chrome equivalent tapes with a 70 microsecond equalisation, and the new metal tape formulations. The Dolby noise reduction switch provides an off position and Dolby B as well as Dolby C for the widest possible noise reduction. The unit also incorporates a timer switch, so that by using an external switching timer unit the cassette recorder will automatically start recording from line or microphone or playing back a prerecorded tape, as selected by the switch.

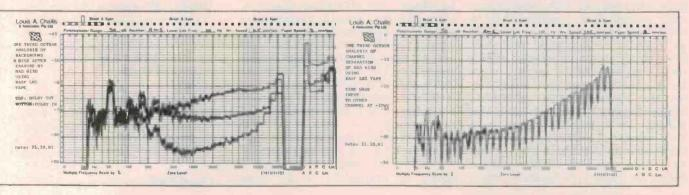
At the top right hand side of the deck is the LED peak reading level display, which shows that the power is on as well as processing direct peak reading indication from -18 dB to 0 dB using green LEDs, and from +2 to +4 dB using red LEDs. This is flanked on the left hand side by a simple escutcheon with three LEDs to indicate that the memory function has been selected or that Dolby B or Dolby C modes have been selected. Immediately below is a sensible playback recording level control and dual concentric left and right channel record level controls. At the extreme right hand side of the deck are two standard 6 mm tip-and-sleeve sockets to accept unbalanced inputs from either dynamic or electret microphones.

The front panel on this particular unit is in brushed satin aluminium with stencilled lettering; black-fronted units are also available. The cabinet is in black painted steel rather than the more usual (and cheaper) plastic, with white

silk-screened printing on the back panel.

The rear panel incorporates the normal coaxial line input and line output sockets, supplemented by a DIN recording and playback socket. Immediately above this is a potentiometer bias level control to allow the user to optimise the linearity of the recorder on either special tapes or to suit a particular brand, should you know the correct setting. The manufacturers do not, however, provide additional information on what the correct setting ought to be for various types or even for the popular brands of tape. The only other control on the rear panel is a remote control socket to enable the unit to be connected with the manufacturer's own remote control unit, which would increase the overall flexibility. The mains flex is a two-cord lead with a two-pin plug to meet Australian requirements. The chassis is of all-steel construction, thereby minimising spurious hum pick-up which could otherwise be a problem in many situations.

The inside of the unit has a delightfully simple layout featuring one large, inverted motherboard with all the components on the right hand side of the deck. A small supplementary board to provide the boosting or attenuation of the bias signal is located immediately behind the rear panel to provide the fine bias capability. At the front of the deck are two small boards, one of which is placed immediately behind the LED display and incorporates its own pair of large-scale integrated circuits for demodulating the signal, whilst a separate switching board is located behind the control buttons to provide electrical connection through to the servo-control system.



m Julium review

The deck drive in this particular unit is rather large compared with most other units we have recently seen, and is based on a sensible combination of a rugged steel chassis, together with a mix of steel and plastic moulded components to provide what appears to be a well-designed mechanism. The flywheel used is unusually large and is intended to minimise the wow and flutter problems which plague many other medium and low-priced decks. The servo control also increases the size of the drive and is an obvious reason for using a steel-framed drive mechanism.

Immediately behind the cassette drive is a small printed circuit board, on which is mounted the small microprocessor, integrated circuits and transistors which provide the automated functions, as well as the timer and remote control capability. The unit features one large servo motor and an array of solenoids to automate the control function. The mains transformer, which is located at the left rear of the deck, is regrettably relatively close to the drive mechanism, and although it features external screening it is none the less obviously placed in what is possibly the worst location within the limited space available. Whilst the design does feature a series of radially disposed holes to select the position for the lowest possible level of mains pickup, it is clear that even this range of hole settings cannot positively obviate unwanted magnetic flux leakage.

We received no pre-release information on the unit, and the handbook provided only one minor reference to electrical performance, suggesting that the wow and flutter would be typically 0.04% weighted RMS. As a consequence I had an open mind as to what I might

Performance

The replay frequency response of the NAD 6150C is amongst the flattest I have seen from any deck, being almost ruler straight from basically 30 Hz to 3000 Hz and then rolling over smoothly as a result of the slight difference between the azimuth alignment on this particular deck and the azimuth alignment of our reference tapes. Were it not for the manufacturer's unfortunate choice of azimuth alignment tapes, this machine most probably would have been capable of producing a ruler flat response from 30 Hz to 15 kHz. Be that as it may, even at the bottom end the frequency response is basically within



MEASURED PERFORMANCE OF NAD MODEL 7150C S.N. 109057

RECORD TO REPLAY FREQUENCY RESPONSE AT -20VU:

Таре	Dolby	Lower - 3dB Point	Max. Point and Frequency	Upper - 3dB Point
BASF LH1	1N	18Hz	1dB 3kHz	15kHz
SONY CD- 60	OUT	19Hz	-	18kHz
BASF METAL IV	OUT	17Hz	-	18kHz

SPEED ACCURACY: +0.35%

WOW AND FLUTTER:

WOW:	Average	0.25% PP
FLUTTER:	Unweighted	0.3% RMS
	Weighted	0.05% RMS

±3 dB from 10 Hz through to 10 kHz on replay and only 6 dB down at 17 kHz on two of the three reference tapes. As if to underscore the point, the record-to-replay frequency response extends from 18 Hz to approximately 15 kHz on Type 1 gamma ferric oxide tape, from 19 Hz to 17 kHz on Sony GAB chromium equivalent tape and from 17 Hz to 18 kHz on BASF metal tape.

The performance on all three of **these** tapes was fully in keeping with our measurements of the replay response, is almost ruler flat and is a credit to the designers. This performance would be the envy of many reel-to-reel recorder manufacturers, very few of which can even approach this performance.

The speed accuracy of the unit is +0.35% (high) whilst the wow and flutter features a wow component of 0.25% peak-to-peak, an unweighted flutter of 0.3% RMS and a weighted flutter of 0.05%, which is only a shade higher than the figure quoted in the handbook. The distortion characteristics of the deck are quite commendable at 0 VU, being typically 2.5% at 100 Hz, 0.85% at 1 kHz and 1.4% at 6.3 kHz. At -6 VU these figures have dropped down to 0.84% at 100 Hz, 0.3% at 1 kHz and 0.65% at 6.3 kHz. The maximum input level for 3% third harmonic distortion at 1 kHz is +3 VU, indicating that the manufacturers have adjusted their VU meter correctly so that +4 VU is in fact the upper limit of acceptable recording.

The dynamic range of the unit is shown up graphically in the third

octave band signal-to-noise analysis, with Dolby out, Dolby B and Dolby C systems activated. From this is can be clearly seen that the primary factor stopping the unit from achieving the ultimate in dynamic range figures is the level of third harmonic mains frequency with both Dolby out and with Dolby B selected. In the Dolby C mode, however, it is the second harmonic and fundamental of the mains at 50 Hz. It is clear that by using Dolby C the designers have achieved a basic midband signalto-noise improvement of as much as 13 decibels, and this only becomes insignificant at frequencies of 10 kHz and above. At frequencies above 15 kHz in the Dolby C mode, the level of the background noise actually increases, compared with both Dolby B and Dolby out modes. Even so, the effective range of improvement provided by the Dolby C compared with Dolby B or no Dolby extends from approximately 150 Hz all the way through to 15 kHz.

Surprisingly, the erasure ratio of this unit is better with metal tapes than it is with gamma ferric oxide tapes, the actual measured figures being 81 dB erasure on BASF metal 4 tape and 69 dB on BASF LH1 tape.

To use

In normal home use this deck is delightfully easy to use. The sensible provision of servo-controlled microswitches and the minimum number of other control options necessary to achieve reasonable performance is a very desirable one.

On straight replay it provides ex-



HARMONIC DISTORTION:

Tape: BASF LHI

		100Hz	lkHz	6.3kHz
OVU:	2n d	48.8		46.3dB
	3rd	-32.2	-41.1	-37.8dB
	4th	-61.6		- dB
	5th	-64.6		- dB
	T.H.D.	2.5%	0.85%	1.4 %
-6 VU:	2nd	-48.5	-0.	- dB
	3rd	42.5	-50.2	-44.2dB
	4th		-	- dB
	5th		i e	- dB
	T.H.D	0.84%	0.30%	0.6%

MAXIMUM INPUT LEVEL:

(for 3% third harmonic distortion at lkHz)

Tape:	BASF L	.HI		+3VU
-------	--------	-----	--	------

DYNAMIC RANGE:

Tape: BASF LHI

Dolby Out	52dB(Lin)	54.5dB(A)
Dolby B In	56dB(Lin)	62dB(A)
Dolby C In	57dB(Lin)	65dB(A)

ERASURE RATIO:

(for lkHz signal recorded at OVU)

Tape:	BASF LHI	-69.4dB	
	BASE METAL IV	-81.9dB	

emplary performance, only limited by the original choice of the azimuth alignment selected by the recording company whose product you happen to be playing. When playing a range of specially produced digital mastering cassettes recorded live by the Nakamichi Corporation, the performance of this deck proves to be particularly good. There is no trace of hiss or background noise levels till one advances the amplifier's output up to the equivalent of 50 or 100 watts peak level, and even then the background is detectable only when sit-

ting very close to the loudspeakers. The dynamic range achievable under these conditions is a 65 dB A-weighted, which is very good. Obviously if the manufacturer had chosen to use a fully encapsulated power supply a higher figure would have been achievable.

When recording one's own cassettes, either live or by one of the other various options available to you, the quality of the product is no longer limited by somebody else's azimuth alignment and the frequency response extends to at least 17 kHz, which, if I might make so

bold, is about as far as the amateur recordist really needs to go.

The addition of the fine bias adjustment on the rear panel has proved to be a less suitable position than the manufacturer may have realised, and its repositioning on the front panel would be a decided advantage. Even in the practical situation when mounted in the rack system that I use at home and where I have free access to the back panel, this rear panel adjustment version proved to be inconvenient.

On headphones the output of the socket on the front panel, even with the playback recording level set to maximum, is inadequate for most headphones and as such provides only a monitoring capability rather than a high fidelity listening capability.

The peak-reading VU meters work exceptionally well and I believe have all but replaced most of the conventional VU meters as the preferred system for recording level control.

Summary

The NAD 6150C cassette deck performs very well, the only minor criticism being the A-weighted signal-to-noise performance, which theoretically should have been able to achieve almost 70 dB but is limited to 65 dB because of the choice of screening of the mains transformer. In this I believe the designers have skimped too much in order to keep the total cost down to an acceptable level. The only other improvement that I would recommend to the designers would be the desirability of repositioning the variable bias control on the front panel and supplementing that facility with some practical advice to the intending user on the wide range of preferred tapes that is available.

This is an excellent deck with sensible features and generally good to above average performance. It warrants either three stars or close to four out of a possible five and would be an almost perfect choice for the intending buyer who wants almost the best possible performance at a reasonable price.

Absolute copyright in this review and accompanying measurements is owned by Electronics Today International. Under no circumstances may any review or part thereof be reprinted or incorporated in any reprint or used in any advertising or promotion without the express written agreement of the Managing Editor.

The brilliant new Playmasters...

the speaker system you'll be proud to build!

look how easy

Dick Smith brings you this superbly styled speaker system to suit your room, your decor — and your pocket! It has been acoustically designed by Neville Williams, MIREE (Aust.) Editor-In-Chief of Electronics Australia magazine. We're proud of this outstanding new design, Just as proud as you'll be when you hear them perform for you. They feature a completely new format and appearance, starting with the strikingly new grilles featuring the new 'Playmaster' logo. And the design doesn't end with the appearance. Special steps have been taken to ensure this Playmaster kit meets or exceeds the standards of commercial speakers — the ones you'd pay hundreds of dollars more for! You don't need special tools, material or skill to build this superb kit. All you need is a couple of hours of your time, a tube of glue plus a couple of hand tools. They'll look and sound so great your friends will never believe you built them!

and look at these new features

★ All-new design in attractive woodgrain finish to complement decor ★ Separate level control for high and mid ranges - tailor the sound to suit your listening environment. ★ Special speaker sealant material supplied to ensure absolute air tightness ★ New design ribbed woofer with massive 30cm cone for accurate bass reproduction ★ Built-in plinth to raise speaker off floor level for minimum audio colouration ★ Manufactured to the exacting standards of the original design published in Electronics Australia magazine. ★ Acoustically transparent silk-like grille cloth heat welded to support frame

Assemble the cabinet and insert the crossovers as per instruction supplied. Bind the final join with masking tape to give strength while the join sets.

look at

these low prices



Mount tweeter and mid range speakers. Connect the faders, seat them and screw into position. Note the use of a gasket (above) for prevention of air leaks.



Place and connect the woofer making sure a gasket is in place first. The pic above shows the correct method of "guarding the cone". One hand covers the cone and guides the screwdriver blade. By using this method you can prevent costly damage to your speakers.



Fitting the front grille to the completed speaker. After you've done this you're finished. Happy listening!

300mm SYSTEM KITS

TOTAL KIT SYSTEM ONLY \$374 PAIR!

SPEAKER KIT CROSSOVERS & FADERS

The ultimate! As well as the huge 300mm woofer for the best bass reproduction, this kit includes high and mid range faders, and 3 way crossover with high power handling capacity.

Cat C-2042

\$17500 PER PAIR

ENCLOSURE KITS

The 'big daddy' of them all; a pair of large 70 litre cabinets for the ultimate in sound reproduction. A magnificent performer you'll be proud to own.

Cat C-2632

\$15910 PER PAIR

DELUXE SPEAKER GRILLES

Give your speakers high class quality with these superb speaker grilles. Handsome new design featuring the new 'Playmaster' logo. Cat C-2612

10W \$3990 PER PAIR

Another superb easy-to-build DICK SMITH KIT

\$100's Cheaper than equivalent units!



The handsome design of the new 'Playmaster' logo adds a touch of class to your speakers. Superbly finished in silver on black background they help to give your speakers an appearance you'll be proud to show. SUPPLIED WITH ENCLOSURE KIT

A magnificent addition to our range of quality speakers, this superb tweeter is an ideal replacement for the tweeter in your speaker system, or as an addition to your Playmaster kit. They can be used with or without crossovers and will handle up to 40 watts continuous power rating. Cat C-2005

\$12.95

These high quality faders give you the control you need over the sound from your system. Dual concentric, heavy duty wire wound elements ensure proper loading of the crossover and amplifier at all times. One high and one mid-range fader is included in the 300mm System kit, but they are also sold seperately should you wish to upgrade your existing system. SUPPLIED WITH C-2042 SPEAKER KIT

Cat C-7210 Mid Range 57.95

\$7.95 Cat C-7212 High Range

look what they say

the end result represents outstanding value for money. Whether you buy it in kit form or fully assembled, we are sure you will be pleased with sound quality.

the new Playmaster 3-70L has generous power handling capacity so that it can give a good account of itself on virtually any type of music."

Neville Williams & Leo Simpson

(EA, March 1982.)

DICK SMITH ELECTRONICS

See our other advertisements for full address details



ma Julium review

B&W DM12 mini-monitors

Have B&W managed to create a small speaker system with all the attributes of their famous 801 series? It seems a tall order for a so-called 'mini-monitor' system, but read what Louis Challis has to say about the result — the B&W DM12.

Louis Challis

THE DM12 loudspeaker system started out as a twinkle in the eve of the technical development section at Bowers & Wilkins, whose avowed aim was to produce a loudspeaker with some of the attributes of the illustrious 801 series but with a far more modest volume of only some 12 litres. The aim was to produce a mini-monitor system with a frequency response and acoustical output that justified its use as either a professional monitor or as a component part of a high-quality home installation, particularly where a larger and more efficient loudspeaker system would not necessarily be desired. This speaker was initially the smallest system produced by B&W, although since that time other even smaller systems have been developed.

The '12

The DM12 features two drivers. The bass-midrange transducer, which is based on the DM150/12, uses a relatively small 150 mm diameter Bextrene cone supplemented by heavily damped PVA compounds to produce a relatively

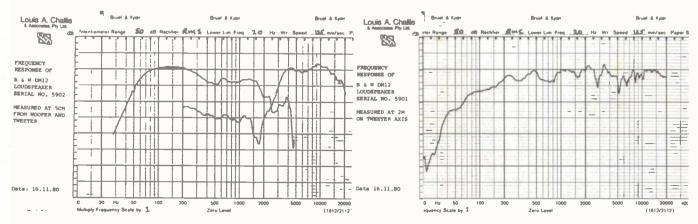
resonance-free diaphragm system. The modest 26 mm diameter high-temperature voice coil has a phenolic resin impregnated, foil-lined former to achieve a healthy power handling capacity from such a small driver. The voice coil is effectively isolated by the flexible surround so that minor structural resonances in the enclosure are substantially reduced, particularly when compared with more conventional drivers in similarly small systems.

The high frequency driver is the well proven TW26. This features a 26 mm diameter polyester weave dome incorporating a 26 mm diameter high-temperature voice coil. The mass of this tweeter system is limited to a miniscule 300 mg, thereby ensuring excellent transient response and a frequency response that really does extend beyond 20 kHz.

Both the bass-midrange driver and the tweeter are recessed into the face of the speaker cabinet. Over this face is located a very carefully and sensibly designed front fascia panel. This features an internal foam surround in the vicinity of the tweeter to reduce diffraction effects and to improve the frequency distribution without significant reflections of the type that would otherwise result from the hard surfaces or the framing.

The base of the unit features an overload protection circuit described as an ('audio-powered overload circuit'). This provides three-way protection against high transient signals, against prolonged thermal loading which would damage the voice coil of the drivers, and against dc signals which would cause the premature destruction of the loudspeakers. This circuit is completely automatic in its operation and as it derives its power from the audio signal, unlike the B&W 801s, it does not require changing of the batteries or any other attention such as resetting of the overload switch, which is essential with the B&W 801s. In the event of an overload the small LED indicator lights up and the audio power to the loudspeaker is dramatically attenuated. When the fault is removed the signal returns to its normal level. The indicator is located at the left hand bottom edge of the speaker and protrudes past the edge of the fascia panel so that it is visible over a wide frontal

The cabinet on the units supplied featured a walnut veneer with a grooved inset located some 20 mm immediately behind the front fascia panel. The rear of the cabinet features two unusual, but very effective, springloaded colour-coded terminals which slide up and down to reveal 4 mm holes into which the bared ends of the cable are easily inserted. These terminals take up far less depth of cabinet space than would be required by conventional terminal blocks.



The manufacturers provide excellent documentation in the handbook with recommendations on listening room conditions and useful information relating to various mounting options and to the optimum configuration for effective listening in the average residential situation.

Supplementing this data is the frequency response graph for each speaker, measured under anechoic conditions. As I would have expected, this is performed with the time-honoured approach of using a long averaging time on the level recorder to smooth out the minor peaks and dips of the frequency response that all 'real' speakers exhibit. The DM12s incorporate internal crossover networks which are very carefully designed with components that are computer matched, and together with the APOC result in a substantial increase in weight when compared with the previous DM10 series loudspeakers, which are only approximately two-thirds of the weight.

On test

The objective testing of the DM12s proved that the manufacturer's literature relating to frequency response is essentially correct in terms of general shape, although obviously using a more conventional writing speed produces a more accurate presentation of the 'real' frequency response. This frequency response, as the level recordings show, extends basically from approximately 60 Hz to beyond 20 kHz with a ±6 dB deviation, and from 160 Hz to 20 kHz with a ±3 dB deviation. The low frequency response rolls over fairly smoothly, as would be expected from a sealed enclosure of this type. The offaxis response only varies slightly from the on-axis response, and the top end extends to beyond 15 kHz with only a slight change of output between 4 kHz and 7 kHz.

Subtle differences were apparent be-

tween the two loudspeakers tested, particularly for the on-axis frequency response, but they are not significant.

The phase response is particularly smooth and in the frequency region 200 Hz to 20 kHz deviates by less than 180°. The manufacturers have obviously solved the phase relationship problem between the woofer and the tweeter, and their laser holography technique for optimising the speaker design shows itself to be effective and very successful.

The impedance curve of the DM12 reveals that whilst the lower level of impedance is just within the manufacturer's 8 ohm rating, the impedance follows the expected form by rising sharply at 10 Hz, at 80 Hz and again at 1200 Hz, with a peak impedance of 40 ohms.

This speaker system is well suited for paralleling with other speakers and would not create problems for a conventional solid state amplifier or even a valve amplifier.

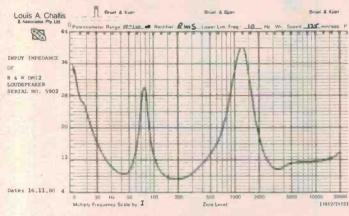
The overload circuit operates at approximately 100 watts peak level and performs its task extremely well. The distortion characteristics at the low frequency end of the spectrum are only fair, and at 100 Hz at a sound pressure level of 85 dB at two metres the distortion rises to 5.4%, whilst at 90 dB at 1 kHz and 6.3 kHz it is a far more modest 0.23% and 1.7% respectively. This increase in low frequency distortion is most probably the major limitation in the performance of the DM12.

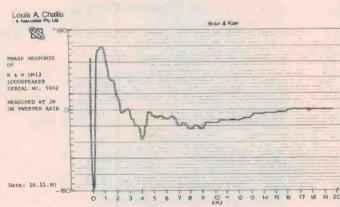
The tone burst response at 100 Hz and 1 kHz is good, whilst at 6.3 kHz it displays a residual level of ringing, which was enough to cause some apprehension as to the overall high frequency stability of the tweeter. A more exacting and detailed picture of the system's transient performance is presented in the decay response spectrum. This shows a significant ringing in the region of 3.5 kHz, which is just beyond the crossover frequency, with a smaller reson-

ance 'fold' in the decay resonances in the 6 kHz region. Apart from these two resonances any other resonances are typically 20-30 decibels below the fundamental, and as such are little cause for concern. Beyond 6 kHz the transient response of the speaker is impeccable and has characteristics not unlike those displayed by the 801 series and some other notable speakers which we have recently reviewed.

Listen hard

The objective testing of the DM12s revealed that the system has some major attributes as well as some significant limitations. The subjective testing, which occupied two separate periods separated by some nine months, proved that the majority of the manufacturer's claims are achieved. We were fortunate enough during the latest testing to be able to play a number of new records. These include one of the latest CBS mastersound half-speed mastered





m Julium review

recordings, 'Guilty', featuring Barbra Streisand and Barry Gibb (CBS 86122). This produced a performance from the loudspeaker which was exemplary.

On normal classical music and with singing of the quality displayed in the 'Guilty' record the speaker displayed characteristics which could justify the claim of its being a 'mini monitor'. In particular on tracks like 'Love Inside', written by Barry Gibb, the quality of the vocal and musical rendition from the electric guitar synthesisers and background vocalist is quite outstanding. By contrast, on another new record from Robin Archer, 'A Star is Torn' (from Trafalgar/Pretty Limited production ARM 5002), the initial narrative and commentary by Robin Archer reveal that the speaker is just not as good on straight speech as it is on music and singing.

I heard Robin Archer perform live in concert immediately before I listened to this record and was able to made a direct and accurate comparison between her spoken voice as produced on a set of 801 monitors and then produced by com-

parison on the DM12s. The DM12s. whilst giving a good rendition, were not capable of presenting the same degree of fidelity as the 801 series speakers. The prime reason underlying this imperfection comes as a result of the resonance characteristics in the 3.5 kHz region as much as from the limited low frequency response. On most other music, including my favourite 'Trial by Torture' record from the Swedish Hi-Fi Institute (Ljud och hur det ska lata), the speakers revealed themselves capable of handling low frequency modulated signals in the 40-80 Hz region without cone break-up, although significant distortion was apparant at levels over 90 dB. On records like EMI's 'The Enjoyment of Stereo' (SCOM6), the speaker illustrates that it has excellent stereo imaging even though there is a trace of harshness, again in the 3-4 kHz region.

Summary

My overall impressions of the DM12 are that it has many attributes of the best of the latest B&W loudspeakers, limited only by its inability to produce very high levels of bass sound without audible distortion and significant colouration in the 3-4 kHz region. Apart from these features it would otherwise justifiably be able to claim the title of mini-monitor speaker system. B&W have produced an innovative little speaker system, but it lacks the panache and quality of the big brothers in the team.



Dimensions: 355 mm high x 220 mm wide

x 270 mm deep

Weight: 9.6 kg

Price: \$675 rrp
Manufacturer: B&W Loudspeakers Limited,

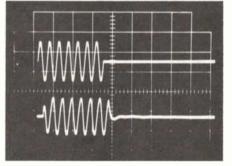
West Sussex, UK.

Distributor: Convoy International, 4 Dowling St,

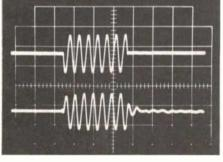
Woolloomooloo NSW 2011.

(02)358-2088

Absolute copyright in this review and accompanying measurements is owned by Electronics Today International. Under no circumstances may any review or part thereof be reprinted or incorporated in any reprint or used in any advertising or promotion without the express written agreement of the Managing Editor.

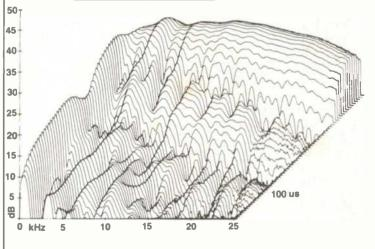


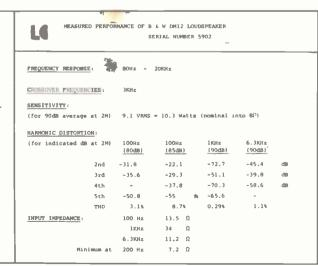




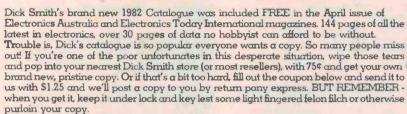
6.3 kHz (0.5 ms/div.)

Tone burst response of B&W DM12 loudspeaker serial no. 5902 (for 90 dB steady state SPL at 2 m on axis). Upper trace is electrical input, lower trace is loudspeaker output.





GOT YOURS AEL 5





IF YOU MISSED OUT, CALL INTO YOUR NEAREST DICK SMITH STORE - OR USE THE HANDY COUPON BELOW!

DICK SMITH ELECTRON

MAJOR DICK SMITH STORE LOCATIONS





DICK SMITH RESELLERS

ATHERTON, QLD: Jue Sue's Radio Service BENDIBO, VIC: Sumner Electronics

BALLINA, NSW: A. Cummings & Co.

BROKEN HILL, NSW: Crystal TV Rentals

CAIRNS, QLD: Thompson Instrument Services

COFFS HARBOUR, NSW: Coffs Nor Electronics

DARWIN, NT: Kent Electronics

DARWIN, NT: Ventronics

EAST MAITLAND, NSW: East Maitland Elect.

GERALDTON, WA: K8 Electronics & Marine

BOSFORD, NSW: Tomorrow's Electronics

HOBART, TAS.: Beta Electronics

KINGSTON, TAS.: Kingston Electronics

LAUNCESTON, TAS.: Advanced Electronics

USMORE, NSW: Decro Electric Magellen St. & Brusner Hwy, Phone: 21 4137

MACKAY, QLD: Stevens Electronics MARYBOROUGH, QLD: Keller Electronics

218 Adelaide Straet, Phone. 21 4559 MT BAMBIER, SA: Hutchasson's Comm.

SHOPS OPEN 9am to 5.30pm (Saturday: 9am till 12 noon) BRISBANE: Half hour earlier. ANY TERMS OFFERED ARE TO APPROVED APPLICANTS ONLY

MILDURA, NSW: McWilliams Electronics

NAMBOUR, QLD: Nambour Electronic Shop

NEWCASTLE, NSW: Elektron 2000

ORANGE MSW: M & W Flactronics PENRITH, NSW: Acorn Electronics

PORT MACQUARIE, NSW: Hall of Electronics

ROCKHAMPTON, QLD: Purely Electronics

SOUTHPORT, QLD: Amateur's Paredise Shop 144 Scarborough St. Phone 32 2644 TAMWORTH, MSW: Sound Components
111 Bridge Street, Phone 32 9677

TOOWOOMBA, QLD: Hunts Electronics

TOWNSVILLE, QLD: Tropical TV TRARALBON, VIC: Power'n'Sound

WASBA, NSW: Wagga Wholesale Electronics

WODONGA VIC: A & M Electronics

WHYALLA, SA: Mallor Enterprises

These are our major dealers, however we cannot quarantee they will have all these items in stock and at the prices

POST & PACKING CHARGES CHARGES

ORDER VALUE \$5.00-\$9.99 \$10.00-\$24.99 \$25.00-\$49.99 \$50.00-\$99.99 \$4.60 \$100.00 or more \$6.20 Charges for goods sent by post in Australia only

not airmail, overseas or road freight

MAIL ORDERS SEND TO: INTERNATIONAL MAIL ORDERS DICK SMITH ELECTRONICS PTY. LTD. P.O. BOX 321, NORTH RYDE N.S.W. 2113 AUSTRALIA



Dear Customer.

Quite often, the products we advertise are so popular they run out within a few days. Or, unforeseen circumstances might hold up goods so that advertised lines are not in the store by the time the advert appears. Please don't blame the store manager or staff, they cannot solve a dock strike on the other side of the world, or even locate a shipment that has gone astray. What we are trying to say is that, if you are about to drive across town to pick up a particular line at a Oick Smith store, why not give the store a ring first . . . just in case! Thanks

Dick Smith and Staff.



Please send copies of the 1982 Dick Smith Electronics Wholesale Catalogue. I enclose cheque, money order for \$ (\$1.25 each catalogue).
NAME
ADDRESS
POSTCODE

Please add my name to your mailing list to receive regular monthly specials SEND TO: PO BOX 321 NORTH RYDE NSW 2113

MINI-MART

Where readers can advertise — For Sale/Wanted/Swap/Join.

• We'll publish up to 24 words (maximum) totally free of charge for you, your club or your association. Copy must be with us by the 1st of the month preceding the month of issue. Please — please — print or type adverts clearly, otherwise it may not turn out as you intended! Every effort will be made to publish all adverts received; however, no responsibility for so doing is accepted or implied. Private adverts only will be accepted. We reserve the right to refuse adverts considered unsuitable.

Conditions: Name and address plus phone number (if required) must be included within the 24 words. Reasonable abbreviations, such as 25 W RMS or 240 Vac, count as one word. Adverts must relate to electronics, audio, communications, computing etc general adverts cannot be accepted.

Send your advert to: ETI Mini-Mart, 4th Floor, 15 Boundary St, Rushcutters Bay NSW 2011.

AUDIO

MOOG Prodigy synthesiser for sale, excellent condition, complete with road case, leads, manual etc. An excellent musical instrument for only \$700. (062)47-7550, Canberra.

AUDIO FREQUENCY TRACER, Meruro — MAT142, ideal for audio enthusiasts who want to check frequency response of amps, 20 Hz — 20 kHz, dual channel, perfect condition — \$900 ono. (02)46-5451.

VALVE AMPLIFIER: Pioneer 20 W RMS/ch, large speaker enclosures, Byer professional 12 turntable, Shure SC53 cartridge, perfect condition, \$350 ono. (02)46-5451.

RUSSOUND stereo patching centre (USA), passive. Connects 4 tape decks plus 5 signal processors. Plugs into amplifier's tape socket, simple — no hassles. \$250 (02)620-1203.

dbx 124 NOISE REDUCTION, original box, handbook, demo tape, \$250. Philips 209S electronic turntable, automatically selects speed, size, etc, manual override, \$150 ono. (02)620-1203.

MISCELLANEOUS

SELL: Yaesu. FT208R 2m FM handheld, \$280. Two built-up ETI-470 and 480 power-amp modules, \$30 each. Contact Fred, 68 Fitzgibbon St, Parkville Vic. 3052.

OSCILLOSCOPE — Philips Scientic Instruments 120 MHz bandwidth, very good condition, \$890. G. Kingsmill, 11 Plunkett St, West Heldelberg 3081. (03)497-4291 after 6 pm.

FOR SALE: Musicolour Mark 3 with 3 x 100 W floodlights, \$60. Nation MA1002B electronic clock module with data, \$10. W. Geary, 83 Second Ave, Rossmoyne 6155. (09)457-8809.

COMMUNICATIONS

FOR SALE: TS120V transceiver, unmarked, used basestation standby only, with workshop manual, \$425. Geoff Chapman, 70 Cliff Rd, Epping NSW 2121. (02)86-4785.

WANTED: US surplus radios, especially Collins, e.g. ARC-54, RT698/ARC-102, ARC-51BX, PRC-25, RT524/VRC, ARC-73, AM-1780/VRC, ID-1189/PR, DA-3633/GRC, C-2298/VRC, etc. Ritta, P.O. Box 102, St Marys SA 5042.

SCANNER HOBBYISTS in Australia, PNG and NZ, share your frequencies and technical tips. Write Jack McDonald, P.O. Box 4, Surrey Hills Vic. 3127.

SIEMENS 100 Teleprinter, good condition, \$60 (09)417-9250.

COMPUTERS

SELL: Microace computer with expanded memory. White on black display. Incl. mains adaptor, manual, leads, programs. Hardly used. Value \$230, sell \$150. Phone (002)23-1773.

SELL: S100 unlimited vocabulary speech synthesiser. Uses Votrax SC-01 chip giving 64 phonemes and voice inflexion. DIP switch locatable at any single I/O port. \$185. G. Anderson, 8 Rupert St, Mitcham Vic. 3132.

SELL: Semcon 32K static RAM card, as new, Motorola exorciser buss, IC sockets throughout, suit 6800 D2 kit upgrade. \$400 ono. Phone (03)818-7808 eh

SELL: Modified Motorola 6800 D2 kit; dual monitor JBUG/Minibug 3 with RS232/20 mA serial interface. Hex keyboard/cassette interface in attractive case. Resident editor/assembler free. \$300 ono. Phone (03)818-7898 ah.

FOR SALE: OSI C24P 8K RAM full documentation and accessories, \$500 ono. Phone Andrew (02)949-3875.

FOR SALE: Data terminal, large keyboard, approx 20 pc boards, barrel fan, large cabinet, 2 4004s, \$120. Contact Andrew, 2 Webb St, Salisbury SA. ph (08)258-1302.

PRINTER, Base 2, Model 800, all options, 100 cps, \$650. Memory board, Semcon 8K, \$100. All in good condition. C. Stockdale, P.O. Box 871, Morwell Vic. 3840 or (051)67-1498. SELL: OSI Superboard II, 8K RAM, power supply, manuals, books, Dabug, magazines, \$250 ono. Phone Chris (02)939-7141 (ah.)

FOR SALE: SYM1 evaluation microcomputer system, complete with manuals, documentation and edge connector sockets. Just add +5 Vdc supply and it's ready to run. Excellent condition, \$155. (03)870-4537 ah.

TELEPRINTER: RS232 Olivetti TE300 series. One working plus one for spares, with manuals, TRS80 cassette interface. \$350. Phone Colin (02)498-4158 ah,

SELL: ZX80/81 8K ROM, 4K RAM, pwr supply, manuals, plus extra books and programs on tape. As new in orig. packing, bargain at \$280. (08)271-5350.

ONE STRINGY FLOPPY drive for sale, vgc, for TRS-80, plenty of software, electric pencil with ESF patch, big five, etc. etc. Only \$300 ono. Phone Frank (03)318-4297 ah.

ASR-33 TELETYPE and punch, gc, \$200 ono. Teleray 3300 VDU 80°24 1200 bps, vgc, \$200 ono. Pertec 6809 SBC, \$150 ono. MSI 6800 SS50 CPU card with 2K monitor, \$150 ono. Phone John (03)306-1464.

FOR SALE: ZX80 8K ROM, 4K RAM, power supply, 4K, 8K manuals, 4K ROM. Cost \$475, sell \$250. R. Kostecki, 12 Burdon St, Elizabeth Park SA 5113. (08)255-0647.

SELL: ZX-80, 16K exp, all bks, Space invaders prog and other progs. Worth over \$400, sell at \$300. (03)489-5863, after 5 pm.

WANTED: 6800 evaluation kit, D2 or D3. Phone (02)399-3304 ah.

BALLARAT COMPUTER USERS' GROUP — meets on first Thursday of every month at the Hopetoun St Community Education Centre in Ballarat. Interested people should contact the Publicity Officer, John Preston, on (053)31-4363. Members are mainly hobbyists, with Apples, TRS80s, etc. Membership is \$5, mainly to cover postage of newsletter.

2114 450 NSEC National RAM. 32 available, \$1.70 ea or \$1.50 ea in one lot (total \$48). Add postage. U. Knop, 13 Want St, Parkes NSW 2870. (068)62-3350 ah

2650 PLUS VDU, with 3000B dump/load, 11K RAM, many programs in machine code, microbasic. Calculator chip with microbasic, \$300. Phone Orange (063)62-2819.

SELL: 4 memory modules for HP-41C calculator, \$20 each. Ring S. Sidoti (02)660-5120 after 5.30 pm Mon, Tues, after 9.30 pm Wed, Thurs, Fri.

FOR SALE: DREAM 6802, as in EA June, July '79, slight modifications, works beautifully, \$100. Ring S. Sidoti (02)660-5120 after 5.30 pm Mon, Tues, after 9.30 pm Wed, Thurs, Fri.

COPYRIGHT: The contents of Electronics Today International and associated publications is fully protected by the Commonwealth Copyright Act (1968).

Copyright extends to all written material, photographs, drawings, circuit diagrams and printed circuit boards. Although any form of reproduction is a breach of copyright, we are not concerned about individuals constructing projects for their own private use, nor by pop groups (for example) constructing one or more items for use in connection with their performances.

Commercial organisations should note that no project or part project described in Electronics Today International or associated publications may be offered for sale, or sold, in substantially or fully assembled form, unless a licence has been specifically obtained so to do from the publishers, Murray Publishers Pty Ltd., or from the copyright holders.

LIABILITY: Comments and test results on equipment reviewed refer to the particular item submitted for review and may not necessarily pertain to other units of the same make or model number. Whilst every effort has been made to ensure that all constructional projects referred to in this edition will operate as indicated efficiently and properly and that all necessary components to manufacture the same will be available no responsibility whatsoever is accepted in respect of the failure for any reason at all of the project to operate effectively or at all whether due to any fault in design or otherwise and no responsibility is accepted for the failure to obtain any components parts in respect of any such project. Further, no responsibility is accepted in respect of any injury or damage caused by any fault in the design of any such project as aforesaid. The Publisher accepts no responsibility for unsolicited manuscripts, illustrations or photographic material.



Electronics Today International is published by Murray Publishers Pty Ltd, 15 Boundary St, Rushcutters Bay NSW 2011. It is printed (in 1982) by Offset Alpine, cnr. Wetherill and Derby Sts, Silverwater NSW, and distributed by Gordon and Gotch.

Editor Roger Harrison VK2ZTB Technical Editor David Tilbrook VK2YMI **Production Editor** Jane Clarke B.A. (Hons) Advertising Production John Gerrie **Editorial Staff** William Fisher B.Sc. (Hons) J.B. Scott B.Sc./B.E. (Hons) VK2YBN

Lavout **Bill Crump** Githa Pilbrow **Typesetting** Julie Hewlett

Jan Vernon B.A.

David Currie

Reader Services Pam Lord Managing Editor Collyn Rivers **Acoustical Consultants** Louis Challis & Associates

Geoff Nicholls B.Sc./B.E.

Mail enquiries: There is no charge for replies, but a foolscap-sized, stamped, addressed envelope must be enclosed. Queries relating to projects can only be answered if related to the item as published. We cannot advise on modifications to projects, other than errata or addenda, nor if a project has been modified or if components are other than specified. We try to answer letters as soon as possible. Difficult questions may take time to answer.

Phone enquiries: We can only answer readers' technical enquiries by telephone after 4.30 pm. In enquiring by telephone about back issues or photostats, please ask for the Subscriptions Department. (02)33-5669

Editorial and Sales Office:

4th Floor, 15 Boundary St, Rushcutters Bay NSW 2011. Ph: (02)268-9811;

TIx: 27243

Sales Manager: Bob Taylor Sales Admin: Pam Lord (address as above)

Melbourne Vic 3000. Ph: 662-1222; Tix AA34543.

Adelaide: Admedia Group, 24 Kensington Rd, Rose Park SA 5067. Ph: 332-8144; Tlx AA82182.

Brisbane: Geoff Horne Agencies, 16 Bellbowrie Centre, Bellbowrie Old 4070. Ph: 202-6813.

Perth: Aubrey Barker, 133 St Georges Terrace, Perth WA 6000. Ph; 322-3184; Tix: AA93810

Melbourne: Virginia Salmon, 150 Lonsdale St, New Zealand: Frank Hargreaves, Circulation Marketing Manager, c/- ACP, 4th Floor, Sun Alliance House, 42-44 Shortland St, Auckland. Ph: (9)30311.

United Kingdom: Australian Consolidated Press, Ludgate House, 107 Fleet St, London EC4A 2AL. Ph: 353-1040; Tlx: 267163.

Japan: Genzo Uchida, Bancho Media Services, 15 Sanyeicho, Shin juku-Ku, Tokyo 160. Ph: 359-8866; Cable: Elbanchorito; Tix: BMSINC J25472 Tokyo.

USA: Australian Consolidated Press, 21 East 40th Street (Floor 23), New York NY 10016. Phone: (212) 685-9570

The publisher accepts no responsibility for unsolicited manuscripts, illustrations or photographic material.

ORDER FORM						
l enclos Send o	l enclose \$ for (tick appropriate box/es). All prices include postage. Send orders to: ETI, 4th Floor, 15 Boundary St, Rushcutters Bay NSW 2011. Phone: (02)33-4282.					
		\$23.30 per year within Australia \$36.60 overseas (surface mail) Airmail rates on application	\$	NAME (Please print)		
	Back issues	\$2.50, available from November 1978.		ADDRESS		
	Project No Project No	\$2.50 per article per issue Month Year Month Year Month Year Month Year Month Year Month Year	\$ \$			
		No @ \$6.10 in NSW No @ \$7.50 in other states	\$ \$	POSTCODE		





IT IS INDISPUTABLE that, from time immemorial, man has desired to quantify things. Almost nothing escapes the application of measurement. By now, though, one would have expected most units of measurement to have been well established, and that expectation is borne out as it is very rare to see a new unit defined and announced to the world.

Then came the **Lipshitz**....the what?!

The Lipshitz. No, it's not a measure applied to the ramblings of certain types who frequent bars, pubs and clubs. Believe it or not — it's the official unit of scuffle! What's more, it's metric.

The Lipshitz is defined as the amount of wear on the central portion of a basalt pavement produced by one family in twenty years. One Lipshitz produces rounded corners on basalt

cobbles with an apparent radius of curvature of about 2 mm. Useful, eh?

It is named after one Mose Lipshitz, an inhabitant of the Yave'el kibbutz in Israel who had a path from his front door to the street paved with basalt cobbles that was measured over a period of 18+ years.

Great. But what is it useful for? Thought you'd ask.

Using this standard an American archaeological geologist, Robert Folk, determined that a late Roman-Byzantine paved surface dug up in Tel Yin'am had a 'scuffle factor' of a half Lipshitz. From this, he was able to determine that it was probably a thoroughfare to a private room and not a public street.

Is nothing sacred?! Just think — in 5000 years from now they'll be making laser Lipshitz measurements of your bathroom tiles to determine how often you went in and out (and probably what you did!).

Courting war?

Court Acoustics, well-known Londonbased firm famous for their PA speakers and systems, are reported to have developed a PA speaker that is 'small, powerful and near perfect'. The new mini-system, called the Proflex, is so small that two speakers can be carried in a Mini — most PA speakers need a utility, at least. Despite their small size they can handle a kilowatt. Apparently the reproduction from the Proflex speakers is so realistic that the British Army has bought some! But why? Ah - that stems from a little demonstration Court put on at the Tokyo hi-fi show. Court freaked out Japanese audio buffs by reproducing the sound of Chieftain tank guns at such a level that unsuspecting listeners fell off their chairs!

Apparently the British Army lads believe that in certain situations they may be able to camouflage the speakers and blast out the sound of tank fire in order to trick a small enemy force into believing they're outnumbered.

Engineer Stephen Court, the man behind the Proflex system, is reported to have denied rumours that the IRA purchased a quantity.

Power you can taste.



Sony's new TA-AX5 amplifier with memory is a high fidelity feast.

Its multiple memory lets you create your own acoustic "flavours." Bass and treble tone settings, turnover frequencies, high and low filter are all programmable.

At a touch you can instantly recall the recipe for bittersweet country, hot 'n' spicy rock, or a well-seasoned Stravinsky. And electronic displays graphically show you everything the amp is cooking up.

Sony's Audio Signal Processor means that every function is touch controlled. This knifes through the usual maze of audio circuitry for a streamlined design of the future. Pure and simple, it sounds delicious.

The ideal companion for this tasty new amplifier is Sony's ST-JX4 synthesizer tuner. Why not make a reservation for two?

TA-AX5



ST-JX4

SONY.
THE ONE AND ONLY

SONOTIE



City sounds. Brash and bustle. Traffic too much. Five minutes late for every meeting.

Now something to come home to. Serene and sympathetic, the sound of Marantz.

Suddenly the world is filled with your sounds, your music. Your style. The golden mood created by Marantz Gold.

No day could sound more beautiful.

Six separate components of unsurpassed technical excellence. Highly sophisticated Pre-amplifier and Power Amplifier, 14-station preset AM/FM Stereo Tuner, Cassette Deck. Turntable and optional Equalizer — subtly burnished gold tone.

All slimline. All elegantly presented in

a modern furniture piece with matching walnut finish speakers.

One of a range of superbly crafted hi-fi systems from Marantz.

The Marantz Gold Aztec 100. Technologically advanced, easy to operate.

Sounds like tomorrow

will be another Marantz Gold. beautiful day. The New Audio Standard.

marantz Now you're listening.

Distributed by: MARANTZ (Australia) Pty. Limited. 19 Chard Road. Brookvale. NSW. 2100. Telephone (02) 939 1900 Telex AA24121. Melbourne (03) 544-2011. Brisbane (07) 44 6477. Adelaide (08) 223 2699. Perth (09) 276 3706. Townsville (077) 72 2011

Design and specifications subject to change without notice.